

Liquids in capacitors

Determining liquids in electrical capacitors definition and properties of substances of concern

Final report





Version 3 – Zurich, 30 October 2020



Authors

Daniel Savi, dipl. environmental scientist, ETH Zurich¹⁾ Ueli Kasser, lic. phil. nat. (chemist)¹⁾ Rolf Widmer, research associate²⁾

Organisation affiliation:

 ¹⁾ Büro für Umweltchemie, Schaffhauserstrasse 21, 8006 Zurich, Switzerland
 ²⁾ Empa, Technology and Society Department, Lerchenfeldstrasse 5, 9014 St. Gallen, Switzerland

Customers

SENS Foundation, Obstgartenstrasse 28, 8006 Zurich Swico Recycling, Lagerstrasse 33, 8004 Zurich

Advisory group

Andreas Buser, Federal Office for the Environment, Industrial chemicals department, Bern Markus Zennegg, EMPA Lab for Advanced Analytical Technologies, Dübendorf

Rolf Widmer, EMPA, Auditor Swico, St. Gallen

Emil Franov († 2017), Auditor SENS, Carbotech AG, Basel

Geri Hug, Auditor SENS, IPSO ECO AG, Rothenburg

Collaboration Technical Committee SENS-Swico

Anahide Bondolfi, Abeco, Aïre Heinz Böni, Empa, St. Gall Flora Conte, Carbotech AG, Basel Roman Eppenberger, SENS, Zurich Michael Gasser, Empa, St. Gall Roger Gnos, Swico, Zurich Arthur Haarmann, Empa, St. Gall Niklaus Renner, IPSO ECO AG, Rothenburg





Note of thanks

We would like to thank the following experts for their cooperation: KEZO, Daniel Böni, Hinwil We would like to thank the participating recyclers and disassembly facilities for supporting the study: Altola AG, Olten E. Flückiger AG, Rothrist LZR Leistungs Zentrum Rheintal GmbH, Rheineck

Oeko-Service Schweiz AG, Rheinfelden

For proof reading the english version 1 of this report: Phil Burgon, Burgon Environmental Solutions Limited, Hants, UK



Abstract

Issue

The reason behind this study was the fact that PCB-containing capacitors are becoming a smaller and smaller proportion of the collected capacitors from waste electrical and electronic equipment. Based on the results of other studies, according to which certain equipment categories are now free of capacitors containing PCBs, these results should be checked for the waste electrical and electronic equipment in Switzerland. For PCB-free capacitors, there was still no systematic work to determine which liquid substances they contain. According to the specifications of the relevant standards and regulations, PCB-free capacitors must also be removed from electrical appliances if these contain substances of concern. This led to the further question of how to define substances of concern. Questions about the behaviour in recycling and the environment were clarified for the substances of concern in capacitors. In addition, we propose guidelines as to how these capacitors should be handled in recycling.

Literature research

While researching literature at the beginning of the study, we evaluated accessible knowledge about liquid substances in capacitors. We used literature and manufacturer inquiries to determine which types of capacitors contain liquids. It was found that aluminium electrolytic capacitors and the seldom used tantalum film capacitors always contain liquids, non-polarised cylindrical capacitors may but do not necessarily contain liquids, while other types are always completely dry.

The research on liquid substances proved to be challenging. Manufacturers do not provide a detailed declaration of the liquids in capacitors. The potentially contained substances were deduced via laboratory analyses of previous studies, patents and basic works on electronics.

The term substances of concern was searched for in existing EU directives and national legislation in Switzerland. It became apparent that the term is not legally defined and that a definition must be developed for use in recycling.

Methods

Over 5,000 capacitors larger than 2.5 cm in at least one dimension were collected during an extensive collection campaign. These were assessed per appliance category with regard to their manufacturer, model number, production year, type of construction and PCB content according to the chemsuisse capacitor list. The PCB levels were determined in a laboratory for 21 capacitor models which could not be classified.

From the collected samples, eight mixed samples of PCB-free capacitors were prepared for laboratory analysis of the liquid substances. Capacitors from several appliance categories were combined for a mixed sample. For example, the capacitors from



laptop power supply units and desktop computers were combined into one mixed sample. Furthermore, five individual models were selected from the non-polarised cylindrical capacitors. Liquid samples were prepared from these for each model. The samples were chemically analysed in a laboratory via gas chromatography-mass spectrometry (GCMS), and in the case of electrolytic capacitors, via liquid chromatography-mass spectrometry (LCMS). The 20 largest peaks from the chromatograms of the GCMS analyses were evaluated.

The mass proportion of the capacitor liquids was determined for electrolytic capacitors, non-polarised cylindrical capacitors and microwave capacitors.

Based on the results of the analyses, mass flows were estimated for PCB loads and loads of substances of concern in Switzerland. In addition, the mass flow of liquids in recycling was modelled using a sample process, and critical pathways for the release of substances of concern were identified.

Results and discussion

To classify the substances as concerning or non-hazardous, we developed an evaluation scheme based on the H-statements of the GHS. The substances which were known from the analysis or the literature research were classified using the evaluation scheme. Nine substances of concern were found in non-polarised cylindrical capacitors, six in electrolytic capacitors and four in microwave capacitors.

No capacitors containing PCBs were found in any IT devices or consumer electronics. These types of appliances usually utilise electrolytic capacitors, which never contain PCBs. No capacitors containing PCBs were found in refrigerators, air conditioners or freezers. In large household appliances, 0.5 per cent of the capacitors contained PCBs and 1.7 per cent of the capacitors were suspected of containing PCBs. Capacitors from luminaires still often contain PCBs. In our study, 55 per cent of the capacitors containing PCBs. The capacitors containing PCBs still account for a significant PCB load of 300 to 350 kg a year in Switzerland.

The results for small household appliances were not plausible and cannot be considered to be representative of returned small household appliances. We speculate that the high proportion of PCB-containing capacitors arose because capacitors from fluorescent household luminaires were included in the collection by mistake.

The mass fraction of liquids in capacitors is about 15 per cent for non-polarised cylindrical and electrolytic capacitors, and about 10 per cent for microwave capacitors.

Further evaluations were made based on the data material. For example, we determined the proportion of dry capacitors in non-polarised cylindrical ones, the mass fractions of the electrolytic capacitors in IT devices and consumer electronics, as well as the division of electrolytic capacitors into those larger than 2.5 cm in one dimension and smaller ones. The average masses were calculated for all capacitor types.

Conclusions and recommendations

A definition of substances of concern was developed within the scope of this study, the use of which we recommend. The stability and environmental behaviour of the identified substances of concern was further clarified with the help of literature data.



It was concluded that the substances of concern should be destroyed in high temperature processes, if they adhere to combustible materials.

All liquids in the analysed capacitor categories could contain substances of concern according to the established definition. The concentrations of substances of concern found were low, except in microwave capacitors. Based on the data, the annual load of substances of concern in PCB-free capacitors was estimated to be between 0.5 and 5 t a year.

The removal requirement stipulated in the CENELEC standard 50625 and the WEEE Directive should be revised to include all capacitors which contain liquids. The size criterion for electrolytic capacitors should be reconsidered as half of the liquids are in capacitors smaller than 2.5 cm. The authors were unable to reach consensus on this issue. Capacitors containing PCBs, which are still found in large household appliances and luminaires, must still be removed from waste electrical and electronic equipment prior to mechanical processing. PCB-free capacitors shall be removed as an identifiable stream during treatment as stipulated by the CENELEC standard 50625.

The removal into an identifiable stream after mechanical processing poses the problem that capacitors can be destroyed in the shredder. We describe this behaviour with a breakage rate and use the processing of small household appliances to show which breakage rates can lead to critical flows of substances of concern in subsequent treatment. Further studies are needed to clarify the distribution of the liquids in treatment fractions and permissible processing technologies.




Contents

ABST	ABSTRACT			
Issue		4		
Literat	ure research	4		
	ds			
	ts and discussion			
Concl	usions and recommendations	5		
1	ISSUE AND APPROACH	14		
1.1	Issue	. 14		
1.2	Interpretation of the removal requirement for capacitors	. 15		
1.3	The term removal in the standard EN 50625-1			
1.4	Approach	. 17		
2	Тегмs	19		
2.1	Non-polarised cylindrical capacitors	. 19		
2.2	Electrolyte	. 20		
2.3	Electrolytic capacitors	. 20		
2.4	Dielectric			
2.5	Microwave capacitors			
2.6 2.7	Small household appliances			
	IT and CE equipment			
3	LITERATURE RESEARCH	23		
3.1	Classification of capacitors	. 23		
3.2	Liquid substances			
3.3	Classification of the substances	. 27		
4	Methods	31		
4.1	Capacitor sampling	31		
4.2	Analysis of substances			
4.3	Laboratory analysis of capacitors suspected of containing PCBs			
4.4	Mass fraction of liquids in capacitors			
4.5 4.6	Mass flow of liquids from capacitors in the recycling process			
	Research on the stability and risks of the substances of concern			
5	RESULTS	52		
5.1	Definition of substances of concern			
5.2	Analysis results of the liquid substances			
5.3	Literature references to liquid substances			
5.4 5.5	Assessment of the stability and risks of the substances of concern Proportion of capacitors containing PCB			
5.6	Proportion of capacitors with liquids			
5.7	Mass fraction of liquids in capacitors			
5.8	Calculation of annual loads for capacitors and liquids			
5.9	Flow of the capacitor liquid in the recycling process			
5.10	Collection result	. 89		
6	DISCUSSION	94		
6.1	Classification of liquids in capacitors	. 94		
6.2	Substances of concern with conspicuous ecotoxicity properties			
6.3	Behaviour of the substances of concern in the recycling process			
6.4	Liquid substances in PCB-free capacitors			
6.5 6.6	Proportion of capacitors containing PCB			
6.6 6.7	Average masses Mass evaluation of electrolytic capacitors in appliances			
0.7	mass evaluation of electrolytic capacitors in appliances	100		



6.8	Additional interpretation of the analysis results	111
7	FINDINGS	. 113
7.1 7.2	New findings from this study Plastics in recycling as a critical path	113
7.3 7.4 7.5	Mass fraction of liquids in capacitors lower than previously thought Annual load of substances of concern PCB load from capacitors still significant	114
7.6 7.7 7.8 7.9	Mass determinations of capacitors in appliances Differentiation of capacitors by origin is difficult to implement in practice Chemical analysis results Accuracy and representativeness of the results	116 117
8	RECOMMENDATIONS	. 118
8.1 8.2 8.3	Definition of substances of concern Most conspicuous substances as lead substances for analyses Advance removal before mechanical processing necessary for PCB-containing and micro capacitors	119 wave 119
8.4 8.5	Rule for removing all capacitors with liquids Further model calculations on liquid flow in recycling for large household, IT and CE applia	ances
8.6 8.7	Further examinations for the release and distribution of substance of concern in recycling Analysis of substances of concern in plastics for recycling	121
0.7		۲
9.7	LITERATURE	
-		. 122
9	LITERATURE	. 122 . 125
9 A	LITERATURE CHEMICAL-TOXIC PROPERTIES OF THE SUBSTANCES OF CONCERN	. 122 . 125 . 148 148 148 149 150
9 A B B.1 B.2 B.3 B.4	LITERATURE CHEMICAL-TOXIC PROPERTIES OF THE SUBSTANCES OF CONCERN	. 122 . 125 . 148 148 148 148 149 150 151
9 A B B.1 B.2 B.3 B.4 B.5	LITERATURE	. 122 . 125 . 148 148 148 149 150 151 . 152 152 157 159 177 187 187
 9 A B B.1 B.2 B.3 B.4 B.5 C C.1 C.2 C.3 C.4 C.5 9.1 	LITERATURE	. 122 . 125 . 148 148 148 149 150 151 . 151 152 157 159 177 187 187 187 196 YSED





List of tables


Table 1: Classification of the capacitors	. 24
Table 2: GHS classification of the liquid substances in capacitors	. 29
Table 3: Appliance categories for the collection of capacitors	. 31
Table 4: Mass fraction of PCB in capacitors – data from 2008 PCB study	. 34
Table 5: Proportion of capacitors containing PCB – data from 2009 luminaires study	. 34
Table 6: Estimation of capacitors containing PCBs in quantities for all appliance categories	. 35
Table 7: Planned sample sizes per appliance category	. 36
Table 8: Appliances disassembled during the preliminary tests and capacitors found	. 37
Table 9: Approach for separating the liquids per capacitor type	. 40
Table 10: Laboratory analyses carried out per mixed sample	. 42
Table 11: Mixed sample targets and strategies	. 43
Table 12: Proportion of capacitors represented in the mixed sample	. 44
Table 13: Samples created for individual models of non-polarised cylindrical capacitors	. 45
Table 14: Limit values for half-life in days per environmental compartment for the classifications as persistent or very persistent according to the EU REACH Regulation	. 50
Table 15: H-statements for liquid substances and classification as substances of concern	. 53
Table 16: GCMS analysis results of large household appliances (sample No. 6 HHG)	. 56
Table 17: GCMS analysis results for refrigerators, air conditioners and freezers (sample No. 1 KG) .	. 57
Table 18: GCMS analysis results from small household appliances (sample No. 5.1 HKG)	. 57
Table 19: PCB analysis results in mixed samples of PCB-free capacitors	. 57
Table 20: Qualitative classification of sample colour and consistency	. 58
Table 21: GCMS analysis results for capacitor 311 (sample No. HHGG1)	. 59
Table 22: GCMS analysis results for capacitor 109 (sample No. HHGG2)	. 59
Table 23: GCMS analysis results for capacitor 126 (sample No. HHGG3)	. 60
Table 24: GCMS analysis results for capacitor 90 (sample No. HHGG4)	. 61
Table 25: GCMS analysis results for capacitor 95 (sample No. HHGG5)	. 61
Table 26: Sum and proportions of the identified substances in the capacitor liquid	. 61
Table 27: GCMS analysis results for e-caps from PC and TV flat screens (sample No. 2 LCD)	. 62
Table 28: LCMS analysis results for e-caps from PC and TV flat screens (sample No. 2 LCD)	. 63
Table 29: GCMS analysis results for e-caps from laptop power supply units and desktop PCs (samp No. 7 Netz)	
Table 30: LCMS analysis results for e-caps from laptop power supply units and desktop PCs (sample	
No. 7 Netz)	
Table 31: GCMS analysis results from e-caps of small household appliances (sample No. 5.2 HKG)	. 64
Table 32: LCMS analysis results from e-caps of small household appliances (sample No. 5.2 HKG)	. 64
Table 33: Results of the elemental analyses for tungsten and boron in aluminium e-caps	
Table 34: GCMS analysis results of microwaves produced by BiCai (sample No. 3.1 MW)	. 66
Table 35: GCMS analysis results of microwaves produced by other manufacturers (sample No. 3.2 MW)	. 66
Table 36: PCB analysis results in mixed samples of PCB-free capacitors	. 67
Table 37: Analysed capacitor substances unidentified in literature	. 67
Table 38: Substances in non-polarised cylindrical capacitors known from literature	. 69
Table 39: Substances in electrolytic capacitors known from literature	. 69
Table 40: Substances in microwave capacitors known from literature	. 70
Table 41: Substance properties with relevance for the thermal stability of substances of concern	. 71
Table 42: Substance properties with relevance for distribution of substances in the recycling process	s 71



Table 43: Substance properties with relevance for toxicity	
Table 44: Range of BCFs of the substances of concern	73
Table 45: Substances of concern in recycling which, according to the model values, are potentially bioaccumulative	73
Table 46: Substances of concern which are "priority substances" under the Water Framework Direct	
Table 47: Known degradation products of substances of concern from capacitors	74
Table 48:Occurrence of capacitors containing PCBs in large household appliances	74
Table 49: Proportion of PCB-containing capacitors in large household appliances with confidence intervals	75
Table 50: Occurrence of PCB-containing capacitors in refrigerators, air conditioners and freezers	75
Table 51: Occurrence of capacitors containing PCBs in ballasts	75
Table 52: Proportion of PCB-containing capacitors in ballasts with confidence intervals	76
Table 53: Occurrence of capacitors containing PCBs in small household appliances	76
Table 54: Proportion of PCB-containing capacitors in small household appliances with confidence intervals.	
Table 55: Proportion of dry capacitors in the non-polarised cylindrical capacitors	78
Table 56: Classification of liquid leakage during sampling of non-polarised cylindrical capacitors	
Table 57: Masses from the disassembly of an electrolytic capacitor	
Table 58: Masses from the separation of the capacitors into liquid and solid components	
Table 59: Distribution of liquids and solids in non-polarised cylindrical capacitors	
Table 60: Proportion of liquids, solids and losses per capacitor model	
Table 61: Proportion of liquids, solids and losses per capacitor model	
Table 62: Distribution of liquids and solids in non-polarised cylindrical capacitors	
Table 63: Proportion of liquids, solids and losses per capacitor model	
Table 64: Annual loads of capacitors by appliance category	
Table 65: Estimate of annual PCB load	
Table 66: Substances of concern found through analysis with estimation of the annual load	
Table 67: Comparison between collection planning and actually collected capacitors	
Table 68: Collection result of capacitors smaller than 2.5 cm.	
Table 69: Number and mass of appliances from which the capacitors were removed	
Table 70: Substances of concern in capacitor liquids	
Table 71: Potentially concerning substances in capacitor liquids	
Table 72: Substances in capacitor liquids which could not be classified	
Table 73: Non-hazardous substances in capacitor liquids	
Table 74: Substances of concern in non-polarised cylindrical capacitors with particularly problemati properties	ic
Table 75: Substances of concern in microwave capacitors with particularly problematic properties	
Table 76: Substances of concern in electrolytic capacitors with particularly problematic properties	
Table 77: Known substances in non-polarised cylindrical capacitors	
Table 78: Known substances in electrolytic capacitors	
Table 79: Known substances in microwave capacitors	
Table 80: Average masses of non-polarised cylindrical capacitors by appliance category	
Table 81: Average masses of electrolytic capacitors by appliance category	
Table 82: Average masses of microwave capacitors by appliance category	
Table 83: Number and mass of appliances from which the capacitors were removed	
Table 84: Mass fractions of electrolytic capacitors in the appliance mass	



Table 85: Comparative presentation of analysis results for microwave capacitors	. 112
Table 86: List of H-statements which qualify a substance as a substance of concern	. 118
Table 87: Substances which may be present in non-polarised cylindrical capacitors according to literature	. 148
Table 88: Substances which may be present in e-caps according to literature	. 149
Table 89: Substances which may be present in microwave capacitors according to literature	. 150
Table 90: Substances which may be found in unspecified capacitors	. 151
Table 91: Samples for PCB analysis	. 187
Table 92: H-statements for liquid substances and classification as substances of concern	. 202





List of figures

Figure 1: Non-polarised cylindrical capacitors with plastic or aluminium housing	19
Figure 2: Different types of electrolytic capacitors	20
Figure 3: Microwave capacitors from decommissioned microwaves	21
Figure 4: Example of two capacitors with the model designation MAB MKP 10/500	32
Figure 5: Microwave with typical capacitor in the bottom right of the picture	38
Figure 6: Internal power supply units from electrical or electronic appliances	38
Figure 7: External power supply unit to operate a laptop	38
Figure 8: Circuit boards of a large-scale photocopier	39
Figure 9: Interior of a steam iron station	39
Figure 10: Rotor of the brush motor of an electric lawn mower	39
Figure 11: Liquid flowing from a non-polarised cylindrical capacitor after cutting	40
Figure 12: Piercing the e-caps and dry containers after a 13-day test period	41
Figure 13: Aluminium e-cap, cover removed; view of bitumen seal and coil	47
Figure 14: Components of the disassembled aluminium electrolytic capacitor	47
Figure 15: Separated sample of capacitor model No. 109	48
Figure 16: Chromatogram of the mixed sample from refrigerator capacitors	56
Figure 17: Some of the collected capacitors from small household appliances	58
Figure 18: Chromatogram of the GCMS analysis of capacitor 311	59
Figure 19: Chromatogram of the GCMS analysis of capacitor 109	60
Figure 20: Chromatogram of the mixed sample from capacitors produced by BiCai	66
Figure 21: Opened plastic capacitors without liquid substances	78
Figure 22: Motor start electrolytic capacitors in black plastic housings	78
Figure 23: Flow estimation of liquids from PCB-free capacitors in WEEE recycling with a breakage of 15 per cent per tonne of input of household WEEE	
Figure 24: Flow estimation of liquids from PCB-free capacitors in WEEE recycling with a breakage of 30 per cent per tonne of input of household WEEE	
Figure 25: Flow estimation of liquids from PCB-free capacitors in WEEE recycling with a breakage of 40 per cent per tonne of input of household WEEE	
Figure 26: Collected capacitors > 2.5 cm per appliance category	89
Figure 27: Numbers of collected capacitor classes per appliance category	92
Figure 28: Proportions of PCB-containing capacitors within appliance categories in units	105
Figure 29: Mass fractions of electrolytic capacitors in the appliances	110
Figure 30: Proportions of electrolytic capacitors in the appliances by units	111
Figure 31: Model No. 311	199
Figure 32: Model No. 109	199
Figure 33: Model No. 126	200
Figure 34: Model No. 90	201
Figure 35: Model No. 95	201



List of abbreviations

BCF	Bioconcentration factor		
CAS	Chemical Abstracts Service		
CE	consumer electronics		
CENELEC	European Committee for electrotechnical Standardization		
C&L Inventory	ECHA database to classify substances in accordance with the Regu- lation (EC) No. 1272/2008 of the European Parliament and of the Council on classification, labelling and packaging of substances and mixtures (CLP Regulation)		
CMR	Term for substances which have properties that are carcinogenic (C), mutagenic (M) or toxic for reproduction (R)		
ECHA	European Chemicals Agency		
e-cap	Electrolytic capacitor		
FOEN	Swiss Federal Office for the Environment		
GCMS	Gas chromatography – mass spectrometry		
GHS	Globally Harmonised System of Classification and Labelling of Chem- icals: classification of substance properties in accordance with the classification model of the United Nations which was developed by the Economic Commission for Europe (UNECE)		
H-statement	Declaration of the hazard caused by a substance according to the GHS		
ICP	Inductively coupled plasma		
IT	Information technology		
LCMS	Liquid chromatography – mass spectrometry		
MS	Mass spectrometer		
PCB	Polychlorinated biphenyls, substance group of 209 congeners		
REACH	Regulation (EC) No. 1907/2006 of the European Parliament and of the Council, stands for: <u>registration</u> , <u>evaluation</u> , <u>authorisation</u> and restriction of <u>ch</u> emicals.		
SDS	Safety data sheet		
SENS	SENS Foundation, manages a take-back scheme for WEE in Swit- zerland		
Swico	Branch organisation for IT and CE companies in Switzerland, manages a take-back scheme for WEE in Switzerland		
WEEE	Waste electrical and electronic equipment		

Number format

2,000.5 Two thousand point five, Thousands separator. Decimal point



1 Issue and approach

1.1 Issue

In accordance with the CENELEC standards series EN 50625, Annex VII of the WEEE Directive (European Parliament, 2012) and the SENS and Swico technical regulations (SENS et al., 2012), two types of capacitors must be removed from waste electrical and electronic equipment:

- 1. Polychlorinated biphenyls (PCB) containing capacitors
- 2. Electrolyte capacitors containing substances of concern (height > 25 mm; diameter > 25 mm or proportionately similar volume)

In practice in Switzerland and many European countries, the rule has been established that all capacitors with one dimension larger than 25 mm must be removed from all electronic appliances without destroying them: PCB-containing capacitors cannot be reliably distinguished from PCB-free ones during processing.

Over 30 years have passed since the ban on PCBs in 1986. The question has arisen regarding the proportion of PCB-containing capacitors in the current stream of waste electrical and electronic equipment. Two studies conducted by SENS and Swico in Switzerland (Eugster et al., 2008; Gasser, 2009) showed that the proportion of PCB-containing capacitors is steadily decreasing and these are no longer found in certain appliance categories. Fluorescent luminaires are an exception to this as their ballasts still hold a large proportion of PCB-containing capacitors. A recent study was carried out on the proportion of PCB-containing capacitors on behalf of the Dutch take-back system for electrical appliances (Groen, 2013). The liquids in the collected capacitors were individually extracted to determine their PCB containing capacitors. However, the sample size of 268 units seems too small for such an assertion. In the case of luminaires, 10 per cent of the appliances examined had PCB-containing capacitors.

For the future, it will be important to determine whether PCB-free capacitors should also be removed without destruction. Substances of concern must therefore be defined and determined if these are found in electrolytic capacitors. Furthermore, the same question arose during the course of this study regarding non-polarised capacitors containing liquids. When it comes to recycling electrical appliances, there is also the question of which appliance categories involve capacitors which must be removed separately.

In order for Swico and SENS as well as the inspection experts from the technical inspection bodies of the two organisations to lay the groundwork for the future capacitor handling guidelines, the proportion of PCB-containing capacitors for disposal and the substances in liquid electrolytes and dielectrics of PCB-free capacitors for disposal must be clarified. A comprehensive list of possible substances in liquid electrolytes and dielectrics must be developed.





The study aims to clarify the following questions:

- What proportion of capacitors currently being removed from WEEE contains PCBs?
- Which substances are contained in liquid electrolytes and dielectrics of PCB-free capacitors?
- What is the mass fraction of the liquids in the capacitors?
- Which of these substances must be classified as "substances of concern" within the context of chemicals legislation?
- Does current WEEE in Switzerland contain capacitors with liquid electrolytes and dielectrics which must be classified as "substances of concern"?

If yes,

- in which appliance categories and types?
- How stable are the substances of concern from capacitors in the disposal processes?
- What are the environmental hazards of the substances of concern?
- How is the liquid from capacitors distributed in the recycling process?
- Does this lead to new recommendations for the removal of hazardous substances?

The important question of how the substances of concern behave in the recycling process could only be addressed theoretically. A possible distribution of the liquid was modelled based on a typical mass flow for the recycling of waste electrical and electronic equipment. Empirical studies on this topic could not be conducted within the framework of the present study.

1.2 Interpretation of the removal requirement for capacitors

When it comes to disposal, the most relevant capacitors are those which contain liguids. These are not exactly the same as electrolytic capacitors. Within the category of electrolytic capacitors, aluminium e-caps have liquid electrolytes. Solid aluminium e-caps also exist for special applications which do not contain liquid electrolytes. Tantalum capacitors usually contain no liquids, only tantalum capacitors for medical and military special applications are produced with liquid electrolytes. Furthermore, numerous non-polarised cylindrical capacitors contain liquid oil impregnations as a dielectric. According to literature references, these are the types FK, MPK, MP, MK, MKV and MKK (see abbreviations, Table 1). These capacitors are not electrolytic capacitors according to the technical classification. Based on the usual classification of capacitors in electrical engineering, these capacitors would not have to be removed from WEEE if they contain no PCBs. The CENELEC standard EN 50625-1 and the WEEE Directive (European Parliament, 2012) only demand for the removal of electrolytic capacitors containing substances of concern. This interpretation may be technically correct, but does not make sense in terms of environmentally friendly disposal and health protection. The aim is to prevent substances of concern from leaking out of capacitors and being distributed across all fractions in the recycling process without restriction.

Capacitors which only contain solid substances do not need special handling in electronics recycling. Solid substances with comparable toxic and physical properties are also used in other electronic components. Advance removal of capacitors with solid



substances before treating electrical appliances to ensure environmentally friendly disposal is thus not productive. The focus should rather be placed on the liquid substances which are distributed in an uncontrolled manner across all fractions as adhesions during mechanical crushing. This study therefore examines the liquids in PCBfree capacitors regardless of whether they are electrolytic (polarised) or non-polarised capacitors.

1.3 The term removal in the standard EN 50625-1

The term component removal is defined in Annex A of the CENELEC standard 50625-1 as follows:

"Substances, mixtures and components shall be removed such that they are contained as an identifiable stream or identifiable part of a stream by the end of the treatment process. A substance, mixture or component is identifiable if it can be monitored to prove environmentally safe treatment."

Within the same point, the standard then requires that capacitors containing PCBs "shall be removed as a distinct step during the treatment process and prior to size reduction and separation (...)".

For electrolytic capacitors (> 25 mm or proportionally similar volume) containing substances of concern, the removal requirement is less strict: they "shall be removed as an identifiable (part of a) stream during the treatment process".



1.4 Approach

1.4.1 Overview

The project was divided into stages: first, the liquid substances in PCB-free capacitors were clarified according to literature and manufacturer information. During the first stage, we also developed a definition of the term substances of concern. A concept for the collection of capacitors from WEEE was developed using the acquired knowledge. We determined the manufacturer names and, where possible, the model names for the collected capacitors. The capacitors were classified according to their PCB content with the aid of the chemsuisse capacitor list (Arnet et al., 2011). The substances in the PCB-free capacitors were determined using a chemical analysis. To do this, mixed samples were prepared for a selection of appliance categories which were then examined in a laboratory. The substances were classified using the definition of substances of concern.

1.4.2 Literature study and planning inventory and typology

The substances in capacitors were qualitatively analysed using screening tests in the study "PCB's in Small Capacitors from Waste Electrical and Electronic Equipments" (Eugster et al., 2008). Substance groups were identified there which could be expected in liquid substances.

Additional information about the electrolytes and dielectrics used in modern small capacitors was found in specialist literature. Patent specifications were another important source when searching for substances used. Manufacturers were also consulted.

1.4.3 Definition of substances of concern

Specialist literature was studied to find criteria for the term substances of concern. The results of this and considerations regarding the classification of substances under the GHS (European Parliament, 2008; UN, 2011) were used to develop a precise differentiation between concerning and non-hazardous substances.

1.4.4 Inventory and typology

The capacitors from WEEE were collected separately according to appliance categories. The sample acquired in this manner was manually pre-sorted according to capacitor manufacturers and models where possible. We classified the models as capacitors containing PCBs, capacitors suspected of containing PCBs, and PCB-free capacitors.

1.4.5 Chemical analysis

For the PCB-free capacitors, the liquid substances were analysed per appliance category in mixed samples for non-polarised and electrolytic capacitors. In addition, the liquids from five models of non-polarised cylindrical capacitors were analysed individually. In non-polarised capacitors, the liquids flow freely. These capacitors could be cut open and the contained liquid flowed out. This method was used to prepare mixed



samples for analysis from the liquids. Electrolytic capacitors contain impregnated paper. The liquids are largely bound there and cannot be removed by simple means. For this capacitor type, the coil was removed from the housing and numerous coils were combined into mixed samples. For the laboratory analysis, the liquid contents of the coil were dissolved once in cyclohexane and once in water for identical duplicate samples.

1.4.6 Evaluation of the substances

The substances which were known from literature or the analyses were presented per capacitor type. They were divided into substances of concern and non-hazardous substances in recycling according to the developed substance classification. Conclusions were drawn on this basis which should apply to future guidelines for handling capacitors in recycling.

1.4.7 Clarification of the chemical-toxic properties of the substances of concern

The chemical and environmentally toxic properties of the substances of concern were investigated through literature-based research. These clarifications included information on thermal stability, parameters on the distribution of substances in the environment, toxicity to mammals, fish, crustaceans and algae, as well as degradability and accumulation in the environment.



2 Terms

2.1 Non-polarised cylindrical capacitors

Non-polarised capacitors form a large group of different construction types. See also Table 1. In this case, non-polarised cylindrical capacitors refer to small capacitors which are not polarised and are integrated in cylindrical housing. These capacitors contain a coil comprising either two conductive films which are separated from one another by a dielectric film, or of two films, whereby a conductive layer is applied on one side of each film. They may contain liquids depending on the type. All the non-polarised cylindrical capacitors we encountered in WEEE were larger than 2.5 cm in at least one dimension. See also Table 1.



Figure 1: Non-polarised cylindrical capacitors with plastic or aluminium housing



2.2 Electrolyte

An electrolyte is, in a broader sense, a liquid which contains ions and thus conducts a current. Electrolytes are produced by dissolving salts or strongly dissociating acids or alkalis in water or an organic solvent.

In a narrower sense, the term electrolyte refers to a substance that supplies mobile ions. Starting materials for electrolytes in capacitors may be organic or inorganic acids or their salts or esters. In addition, alkaline additives such as ammonia are added to keep the pH value of the total mixture close to the neutral range.

2.3 Electrolytic capacitors

Electrolytic capacitors are usually polarised components with a negative and a positive pole. Non-polarised electrolytic capacitors are also available for special applications, particularly in the audio sector. These generally consist of two polarised electrolytic capacitors in series connection. Electrolytic capacitors are divided into aluminium electrolytic capacitors and tantalum capacitors. The term electrolytic capacitor is often shortened to e-cap. See also Table 1.



Figure 2: Different types of electrolytic capacitors



2.4 Dielectric

A substance which does not conduct electricity or does so poorly. A dielectric is an electrical isolator. Dielectrics can be solid, liquid or gaseous.

2.5 Microwave capacitors

The term microwave capacitors refers to impregnated plastic film capacitors of a common design typically used in microwaves. These non-polarised capacitors are integrated in a roughly hand-sized aluminium housing and are fully filled with liquid. The capacitors are made of aluminium film separated by several layers of plastic film. According to the classification model in Table 1, these are capacitors with FK metal and dielectric film with liquid impregnation.



Figure 3: Microwave capacitors from decommissioned microwaves



2.6 Small household appliances

The term "small household appliances" is used in this report for one collection category in SENS' take-back scheme. It consists of mainly small household appliances, electrical tools and sports appliances. Capacitors typical for microwave ovens are described as a separate category. Capacitors from small household appliances thus consist of the capacitors from these appliances without the microwave capacitors described in 2.5.

2.7 IT and CE equipment

WEEE collected in the Swico take-back scheme is depicted as "IT and CE equipment" in this report. These are mostly IT and consumer electronics devices.



3 Literature research

3.1 Classification of capacitors

Capacitors are electrical components that can briefly store and release electrical energy. They consist of two differently charged conductive plates at a specific distance from one another. The capacity of the capacitor depends on the plate area and the material in the space between the plates (Kuchling, 1996).

Numerous different types of capacitors are possible in technical applications. These are divided into different classes in the specialist literature on electronic components. This classification is based on the materials used and the method of production. Table 1 shows the classification of the capacitors according to Hering (Hering et al., 2014). Missing information, particularly about tantalum capacitors, has been added from manufacturer documents. This study looks at capacitors with liquid electrolytes or with oil impregnation. The literature knowledge about these is listed in the "Dielectrics" column.

As shown by the study, the abbreviations used are not always clear. Manufacturer names may differ from this diagram.

The recycling industry parlance uses a much simpler classification model for capacitor types which we also use for our study:

- Firstly, non-polarised cylindrical capacitors refer to all capacitors which have a more or less cylindrical shape and are not electrically polarised.
- Secondly, electrolytic capacitors refer to all aluminium electrolytic capacitors. These are cylindrical and have a positive and a negative pole, thus are polarised.
- Thirdly, microwave capacitors refer to the non-polarised capacitors with aluminium housing used in microwaves. These microwave capacitors are systematically a subset of the non-polarised cylindrical capacitors. The classification in a separate group based on the appliance type in which they are found causes a break in the classification. This is warranted by the characteristic liquid and design which differ from all other capacitors.



Table 1: Classification of the capacitors

Construction	Plate material	Further division	Dielectric	
	material	division		Recycling ca- pacitor type
Metal and di- electric film	Metal film	According to material of the plastic film: KC: polycarbonate, KI: polyphenylene sul- phide, KP: polypropyl- ene, KS: polystyrene, KT: PET, LEI-KO: power capacitor	Plastic film between metal film (usually aluminium), abbreviation denotes type of dielectric film	Non-polarised cy- lindrical
	Metal film		Two films between metal film: plas- tic film and paper or plastic film <i>Oil impregnation</i>	Micro- waves
Metal paper and dielectric film	Metallised paper		Plastic film between vaporised pa- per <i>Oil impregnation</i>	
Metallised di- electric film	Metallised paper		Impregnated paper, metal layer evaporated For power capacitor, also impreg- nated paper in between Hard wax and <i>oil impregnation</i>	lindrical
	Metallised paper on both sides		Polypropylene film Oil impregnation	arised cy
	Metallised plastic film	According to material of the plastic film: MKC: polycarbonate, MKI: polyphenylene sulphide, MKP: poly- propylene, MKS: poly- styrene, MKT: PET, MKU: cellulose acetate (historically)	Plastic film, metal layer evapo- rated, no intermediate film Hard wax or <i>oil impregnation</i> possi- ble	Non-polarised cylindrical
Electrolytic	Aluminium		With liquid electrolytes: lotting pa- per impregnated with salt solution between aluminium film Generally polarised component, also non-polarised for special appli- cations (audio)	Electrolytic
	Solid alu- minium	Manufacturer Vishay	Manganese dioxide on glass fibre fabrics	
	Liquid tantalum	Historically and in the military: film capacitors with liquid electrolytes	Historically and in the military: pa- per strips impregnated with 55 per cent sulphuric acid between tanta- lum films	
			Currently: tantalum sinter body sur- rounded by sulphuric acid as elec- trolyte, Teflon isolator (Wikipedia, 2016)	



Construction	Plate material	Further division	Dielectric	Recycling ca- pacitor type
Electrolytic/ sinter	Solid tanta- lum		Tantalum sinter body moulded in manganese dioxide or conductive polymer; polypyrrole (PPy) or poly(3,4-ethylenedioxythi- ophene) PEDOT	
Sinter	Ceramic	Class 1 NDK: low, class 2 HDK: high, class 3: highest dielec- tric constant	Titanium dioxide, barium oxide	
Adjustable	Variable capacitor		Depending on model: vacuum, inert gas SF_6 or air	
	Air/ceramic trimmer		Depending on model: air, plastic films, ceramic	
	Integrated capacitor, MOS ca- pacitor	MIS: metal insulator semiconductor struc- ture	Silicon dioxide	

3.2 Liquid substances

3.2.1 Literature sources

The liquid substances in capacitors were deduced through numerous data sources. The capacitor study by (Eugster et al., 2008) on behalf of SENS and Swico provided a compilation of substances and substance groups which can be found in PCB-free capacitors. In Annex D, the study by (Chappot et al., 2007) provided possible compounds and substance groups for the substances through the screening analysis of ground capacitor samples from WEEE. Within the scope of the preliminary examination for the study mentioned above (Gloor, 2007), an examination report from the analysis laboratory Bachema provided analysis results for compounds from the GCMS analysis of crushed microwave capacitors. An internal compilation of Annex D from (Chappot et al., 2007) was made available with further analysis results for microwave capacitors (Eugster, 2007) by the elaboration of the study by (Eugster et al., 2008). These originated in part from (Gloor, 2007). However, the table also includes additional substances for which there are no analysis reports. The reference book Electronics for Engineers and Scientists (Hering et al., 2014) references three additional possible electrolytes in aluminium e-caps. (Groen, 2013) carried out a study on the proportion of PCB-containing capacitors on behalf of the Dutch take-back system for electrical appliances. However, the study did not define any substances of the PCB-free capacitors. In France, the clearing house for all take-back systems OCAD3E carried out a large-scale capacitor study (eco-systèmes, 2012). The results include a classification of capacitors according to appearance and probability of occurrence of PCBs or other pollutants in each category. The study reports biphenyl,





naphthalene, dibutyl phthalate and dimethylbiphenyl to be the most critical hazardous substances in PCB-free film capacitors. For electrolytic capacitors, the study lists boric acid, ethylene glycol, dimethylacetamide and sulphuric acid as hazardous substances. This list raises the question of whether it refers to the substance groups or individual substances. According to our own literature research, the strong sulphuric acid only appears as a main component in tantalum film capacitors which are used infrequently for special applications. In another study, (Mauro et al., 1999) analysed liquid dielectrics in large capacitors on behalf of the Electric Power Research Institute in California. Whether the substances in these mixtures are also used in small capacitors is not clear within the literature, so they were not included in the list of substances in small capacitors.

3.2.2 Manufacturer's specifications

Manufacturers sometimes declare the substances in their capacitors. EPCOS/TDK lists solvents, bases and acids in the electrolytes of aluminium e-caps in their material data sheets, but do not provide a complete declaration. The declared solvents are ethylene glycol and γ -butyrolactone, the weak base is N-methylpyrrolidone and acids are non-specifically declared as carboxylic acids (TDK, 2014). Another manufacturer of special capacitors also declared its electrolytes as γ -butyrolactone and ethylene glycol (Mundorf, 2016).

It proved difficult to find knowledgeable contact persons at the capacitor manufacturers. Consulting the contact persons listed by the manufacturer EPCOS on its technical data sheets led to a response from the product engineer at the Chinese factory (Werner, 2016). The response revealed that even capacitors with metallised plastic films can contain liquid impregnations. According to the response, more detailed information was only available for specific capacitor models.

3.2.3 Patents

A German patent (Güntner et al., 1991) lists dimethylformamide, γ-butyrolactone, Nmethylpyrrolidone and ethylene glycol as typical solvents for electrolytes. Aromatic carboxylic acids are mentioned as electrolytes in a narrower sense, specifically picric acid, salicylic acid, dihydroxybenzoic and trihydroxybenzoic acid, and phthalic acid. In addition, three example mixtures for electrolytes are specified, each consisting of five to six components. The patent holder is a factory for capacitors in power engineering. It therefore remains unclear whether the mixtures described are also used in small capacitors. An older patent from the USA describes a dimethylformamide electrolyte as a solvent and phosphotungstic acid as an ion donor (Hand, 1970). This acid is a heteropoly acid. Other substances from this group of substances can also be used in electrolyte mixtures, for example silicotungstic acid or molybdenum tungstic acid (Alwitt, 1977). An international patent describes two electrolyte mixtures of over a dozen components in detail: the main components are ethylene glycol, polyethylene glycol, ammonium pentaborate, ammonium salts of methylbenzoic acids and diammonium salts of various organic acids (Ebel, 2002).

Capacitors with metallised paper films and intermediate film layers for insulation are impregnated with liquids that are considered to be particularly insulating and stable up to temperatures in the range of 150 °C. PCBs fulfilled this function in a practically ideal way. One possible substitute is vegetable oils. A US patent uses soybean oil with 0.05 to 10 per cent butylated hydroxyanisole and approximately 10 per cent " α -





dodecene-tetradodecene" (Shedigian, 1985). The author presumably refers to a technical mixture of 1-dodecene and 1-tetradecene. Another patent mixes triacetin with epoxidised soybean oil (Shedigian, 1987). The use of castor oil is indicated on capacitors. In addition, mineral oils can also be suitable. A patent describes a mixture of aliphatic and aromatic hydrocarbons especially for plastic capacitors (Sato et al., 1979). This is acquired directly by cracking petroleum and comprises numerous unspecified substances. Other possible impregnating agents include polymerised butenes and silicone oil (Eustance, 1970), as well as phthalates (Jay et al., 1979). (Schulz et al., 1980) describe an insulating oil made of paraffin oils and diarylalkanes. The term diarylalkanes refers to a group of substances consisting of molecules with two benzene rings, connected through a carbon atom. There is a group of atoms on both the rings and on the connecting carbon. According to the patent specification, carbon chains with up to eight carbons are possible here (alkyl groups). 1,1-di(4methylphenyl)ethane and 1,1-di(3,4-dimethylphenyl)ethane are specified as the preferred diarylalkanes (Schulz et al., 1980). Microwave capacitors are sometimes labelled to contain diarylalkanes, indicating the use of the aforementioned substances in this product group. The analysis results of this study confirm this assumption, see chapter 5.2.5.

3.3 Classification of the substances

3.3.1 The term substances of concern in literature

According to the CENELEC standard EN 50625-1, Annex VII of the WEEE Directive (European Parliament, 2012) and SENS and Swico technical regulations (SENS et al., 2012), "electrolytic capacitors containing *substances of concern* (height > 25 mm; diameter > 25 mm or proportionately similar volume)" must be removed from WEEE. The term substances of concern is not defined further in the basic principles. The WEEE Directive (European Parliament, 2012) also refers to these as substances of concern. No further definition of this term is provided.

A full-text search in European legislation on substances of concern results in hits within two regulations and four directives (EU, 2016). These are the Regulation (EC) No. 1907/2006 of the European Parliament and of the Council concerning the Registration, Evaluation, Authorisation and Restriction of Chemicals (REACH Regulation) and the Regulation (EU) No. 528/2012 of the European Parliament and of the Council concerning the making available on the market and use of biocidal products. The directives are the WEEE Directive, the Directive 2000/60/EC of the European Parliament and of the Council establishing a framework for Community action in the field of water policy, the Directive 98/8/EC of the European Parliament and of the Council concerning the placing of biocidal products on the market, and the Council Directive 86/469/EEC concerning the examination of animals and fresh meat for the presence of residues.

None of the mentioned regulations or directives define the term substance of concern. The term is used in different ways. It is used in the sense of dangerous substance and in the sense of interesting substance, for example in an animal experiment.

In Switzerland, the Ordinance of 18 May 2005 on Risk Reduction related to the Use of certain particularly dangerous Substances, Preparations and Articles (ORRChem)



contains "Provisions relating to specific substances" in Annex 1 (Swiss Federal Council, 2005a). These provisions include prohibitions, exemptions and restrictions for groups of substances or individual substances. In addition, Annex 2 outlines "Provisions relating to groups of preparations and articles". Annex 2.14, on the other hand, defines pollutant-containing capacitors which are prohibited from being placed on the market or imported. Pollutant-containing capacitors are those containing "PCBs, halogenated diarylalkanes or halogenated benzenes". In addition, capacitors "containing substances or preparations containing more than 500 ppm monohalogenated or more than 50 ppm polyhalogenated aromatic compounds" are also considered to contain pollutants. However, the term substances of concern is not used in the ORRChem. In addition, the Swiss Ordinance on the Rotterdam Convention on the Prior Informed Consent (PIC) (Swiss Federal Council, 2005b) defines "Substances and preparations that are banned or subject to severe restrictions in Switzerland" and "Substances and severely hazardous pesticide formulations subject to the prior informed consent procedure".

The REACH Regulation (European Parliament, 2006) makes reference to restrictions on "dangerous substances and preparations". "Substances of very high concern (SVHC)" are also identified on which authorisation restrictions are then imposed.

For use in practice, it is essential to define the term substances of concern for the recycling of WEEE. Such a definition is suggested in chapter 5.1.

3.3.2 Classification of substances according to the GHS

The identified substances according to the discussion in chapter 6.1 are classified in terms of their danger to humans and the environment. To this end, the H-statements of the GHS were researched for all substances. As a source, we preferred to use the European harmonised classification as published by the European Chemicals Agency (ECHA, 2016) according to Annex VI of the CLP Regulation (European Parliament, 2008). If there was no harmonised classification available for a substance, we used the manufacturer classifications as reported in the C&L Inventory. It is often the case that not all manufacturers classify a certain substance with the same H-statements. For each individual case, we included the H-statements in Table 2 which were mentioned in the majority of manufacturers' safety data sheets (SDS). For comparison, Table 2 also includes the classification of polychlorinated biphenyls (PCBs), which by definition are not found in PCB-free capacitors.





Chemical designation	CAS No.	GHS labelling according to ECHA
(Z)-4-decenal	21662-09-9	Mostly no classification, 23 out of about 200: H315, H319, H335, 13 out of about 200: H412
1-Chloronaphthalene (chlorinated naphthalenes)	90-13-1 25586-43-0	H302, H315, H319, H335, possibly H400 in 27 of 35 manufacturer reports
1-Decene	872-05-9	H226, H304, H400, H410
1-Dodecene	112-41-4	H304, H315, H411
1-Methyl-4-(phenylmethyl)benzene	620-83-7	H315, H319, H335
1-Methylnaphthalene	90-12-0	H302, H304, H315, H319, H334, H335 (lungs, respiratory tract), H411
1-Tetradecene	1120-36-1	H304, H315, (H411)
1,1-Bis(3,4-dimethylphenyl)ethane	1742-14-9	No classification
1,1-Bis(4-methylphenyl)ethane	530-45-0	No classification, in Annex III list of the REACH Regulation
1,1-Diphenylethane, diarylethene	612-00-0	No information
1,1'-(1-Methylethylidene)bis[4- methylbenzene]	Unknown	No information
1,2-Benzenedicarboxylic acid	88-99-3	H315, H319, H335
1,2-Dimethyl-4-(phenylmethyl)ben- zene	13540-56-2	No information
1,2,3-Trimethyl-4-(1E)-1-propenyl- naphthalene	26137-53-1	No information
1,3-Benzenedicarboxylic acid	121-91-5	No classification
1,3,5-Cycloheptatriene, 6-methyl-1- (6-methyl-1,3,5-cycloheptatrien-1-yl)-	Unknown	No information
1,5,6,7-Tetramethyl-3-phenylbicy- clo[3.2.0]hepta-2,6-dien	126584-00-7	No information
13-Hexyloxacyclotridec-10-en-2-one	127062-51-5	No information
2-Ethylhexanol	104-76-7	H315, H319, H332, H335
2-Hydroxybenzoic acid, salicylic acid	69-72-7	H302, H312, H315, H318, H319, H335
2-Hydroxyethyl benzoate	94-33-7	No information
2-Methylnaphthalene	91-57-6	H302, H400, H410
2-Nitroanisole/1-Methoxy-2-nitroben- zene	91-23-6	H302, H350
2,2'-Dimethylbiphenyl	605-39-0	No classification (SDS Sigma-Aldrich)
2,2',5,5'-Tetramethylbiphenyl	3075-84-1	H302, H319, H400, H410
2,3,4,4a-Tetrahydro-1α,4aβ-dime- thyl-9(1H)-phenantron	94571-08-1	No information
2,4-Dihydroxybenzoic acid	89-86-1	H315, H319, H335
2,6-Diisopropylnaphthalene	24157-81-1	H302, H400, H410
3-Nitroacetophenone	121-89-1	H412
4-Isopropylbiphenyl	7116-95-2	No classification, in Annex III list of the REACH Regulation
4-Nitrobenzyl alcohol	619-73-8	H302, H315, H319, H332
4-Nitrophenol	100-02-7	H302, H312, H332, H373
5-Ethyl-2-methyl-4,4-diphenyl-3,4-di- hydro-2H-pyrrole (EMDP)	102177-18-4	No information
Ammonium pentaborate	12046-04-7	H361
Other alkylated biphenyls	-	-

Table 2: GHS classification of the liquid substances in capacitors



Chemical designation	CAS No.	GHS labelling according to ECHA
Benzoic acid	65-85-0	H315, H318, H372
Benzyl alcohol	100-51-6	H302, H332
Benzyltoluenes (p- and m-)	27776-01-8	H304, H315, (p-,o-: H319), H332, (p-,o-: H335), H400, H410
Biphenyl	92-52-4	H315, H319, H335, H400, H410
Bis(2-ethylhexyl) adipate	103-23-1	No classification in the vast majority of REACH dossiers
Bis(7-methyloctyl)phthalate	20548-62-3	No classification (SDS Sigma-Aldrich)
Boric acid	11113-50-1 10043-35-3	H360FD
Butyldiglycol	112-34-5	H319, H411, H336
Butylated hydroxyanisole	25013-16-5	H315, H319, H351, H361, H411
Di-p-tolyl-methane	4957-14-6	H302, H330, H413
Dibutyl phthalate	84-74-2	H360Df, H400, (H410/H411/H412)
Diethylamine	109-89-7	H225, H302, H312, H314, H318, H332, H335
Diethylene glycol	111-46-6	H302, H373 (kidney) (oral)
"Diethylhexyl phthalate" Bis(2-ethylhexyl)phthalate	117-81-7	H360FD (H400, H410)
Diethyl phthalate	84-66-2	Not classified, up to H 400 in 7 of over 1,000 records
Diisobutyl phthalate	84-69-5	H360Df
Diisodecyl phthalate	26761-40-0	Not permitted in children's products (Annex XVII of the REACH Regulation, item 52), possibly H400, H410 or H411
Diisononyl phthalate	28553-12-0	Not permitted in children's products (Annex XVII of the REACH Regulation, item 52), possibly H400
Dimethylacetamide	127-19-5	H312, H332, H319, H360D
Dimethylbenzyl alcohol	617-94-7	H302, H315, H319
Dimethylformamide	68-12-2	H360D, H226, H332, H312, H319
Dinonyl phthalate	84-76-4	No classification
Ethyl(1-phenylethyl)benzene	18908-70-8	No information
Ethylene glycol, ethane-1,2-diol, mo- noethylene glycol	107-21-1	H302, H373
N-Methylpyrrolidone	872-50-4	H315, H319, H335, H360D
Naphthalene	91-20-3	H302, H351, H400, H410
Phenol	108-95-2	H301, H311, H314, H331, H341, H373
Polychlorinated biphenyls (PCB)	1336-36-3	H400, H410, H373
Polyethylene glycol	25322-68-3	No classification
Castor oil	8001-79-4	No classification
Soybean oil	None	No classification
Triethylamine	121-44-8	H225, H302, H312, H314, H332
Trioctyl trimellitate	3319-31-1	Possibly H361
γ-Butyrolactone	96-48-0	H302, H318, H336



4 Methods

4.1 Capacitor sampling

4.1.1 Scope of the analysis

The inventory and typology included all capacitors in the SENS and Swico take-back systems which are longer than 2.5 cm in one dimension. All aluminium e-caps smaller than 2.5 cm in all dimensions were also collected from IT and CE equipment.

4.1.2 Sampling concept

Capacitors were collected from WEEE over a specific period of time. Four recyclers or disassembly facilities were commissioned to collect the appliances. The appliance categories were chosen so that the capacitors could be analysed separately in groups of clearly distinguishable appliance types. The collection by categories also made functional differences in the used capacitor types visible. However, the number of categories should not be so large that only a handful of capacitors remain in each category. Excessively small samples do not enable a statistically reliable evaluation of the substances found. The definitive determination of the collection categories was carried out after preliminary tests at a disassembly facility which are documented in chapter 4.1.5. The capacitors for the appliance categories were collected according to Table 3. A collection of capacitors from cathode ray tube (CRT) computer screens was also intended. However, no appliances of this category arrived at the commissioned disassembly facility during the collection period.

Appliances in the SENS system	Appliances in the Swico system
 Large household appliances divided into: Washing machines Dishwashers Other large household appliances Refrigerators Ballasts from luminaires Small household appliances divided into: 	 PC flat screens TV flat screens CRT TV screens Desktop computers including power supply units External laptop power supply units Uninterruptible power supplies (UPS)
 Microwaves Small household appliances with motors: coffee machines, vacuum cleaners, fans, electric drills, blenders, etc. Other small household appliances 	 Large-scale photocopiers Multifunctional printers Audio devices such as amplifiers, radios, compact systems Loudspeaker boxes with at least 2 loudspeaker ers Video cassette recorders

Table 3: Appliance categories f	for the collection of capacitors
---------------------------------	----------------------------------





The 19 appliance categories for the collection according to Table 3 led to a great differentiation. For the laboratory analysis of the substances, mixed samples were formed across several collection categories based on the collection results, as shown in Table 10.

After collection, all non-polarised cylindrical capacitors and microwave capacitors larger than 2.5 cm were classified according to the following criteria:

- 1. Appliance category in which the capacitor was found
- 2. Capacitor manufacturer
- 3. Model designation from the manufacturer as printed on the capacitor
- 4. Number of capacitors found with the same model designation
- 5. PCB content (PCB-free, suspected of containing PCBs, PCBs contained) according to age and capacitor list (Arnet et al., 2011)
- 6. Declared substances (according to label)
- 7. Year of production according to printing on the capacitor
- 8. Construction type where possible (according to Table 1)



Figure 4: Example of two capacitors with the model designation MAB MKP 10/500

Aluminium electrolytic capacitors were classified in a much simpler manner. These capacitors are only labelled with the manufacturer and their capacity. Model names were printed on very few models in the collection. The classification could thus only be made according to the manufacturer:

- 1. Appliance category in which the capacitor was found
- 2. Manufacturer
- 3. Construction type (always aluminium electrolytic according to Table 1)



The classification was carried out by the study authors themselves. Without opening the capacitor, the construction type according to Table 1 could only be determined beyond doubt for aluminium e-caps. On other capacitors, the construction types were sometimes specified and could be recorded. It was often unclear if parts of the model designations should be understood as a construction type abbreviation.

Furthermore, the masses and units of electrolytic capacitors smaller than 2.5 cm were recorded for IT and CE equipment. It was hence possible to calculate an estimate of the mass fractions of small and large capacitors in the appliances, which are shown in chapter 6.7.2. The number and masses of the appliances from which the capacitors were taken could also be recorded for IT and CE equipment.

4.1.3 Representative sampling

To fulfil the requirement of representative sampling, every capacitor collected in Switzerland from WEEE must have the same chance of being included in the sample. This would be the case, for example, if all the disassembly facilities and recyclers collected a certain proportion of the capacitors separately throughout the year. However, such an approach is not feasible due to organisational, logistical and economic limits. As an alternative, some suitable disassembly facilities and recyclers have collected all the capacitors received during a specific time period. This sampling is random in that the period is not fixed from the outset. In principle, it could take place every week of the year. However, limiting the sampling time to a short period creates another problem: large equipment and luminaires, in particular, are often received in larger batches, for example from demolitions or renovations. Appliances from individual batches may thus be disproportionately represented in the sample. In addition, recyclers or disassembly facilities often do not process all appliance categories. For example, many facilities remove the capacitors from large equipment and pass on small household appliances and IT and CE equipment to other recyclers in an unprocessed state. To ensure a sample that is as representative as possible, several facilities should ideally be involved in the collection of each appliance category to limit the impact of larger batches and potential regional differences. Unfortunately, this was not always possible. In particular, the ballasts collected from fluorescent luminaires originated from a recycler who had received them from a few larger deliveries. This puts into doubt how representative this sample may be. The capacitors from refrigerators were also collected by only one recycler. However, since this recycler has a market share percentage in the double-digits for the processing of refrigerators, this could still be considered a representative sample.

4.1.4 Sample size

Certain statistical considerations are needed to determine the sample size. One of the study's questions is: "How large is the proportion of capacitors containing PCBs?" For a small proportion of PCB-containing capacitors in a sample to be verified at all, a sample of sufficient size is required. An estimate of the proportion of PCB-containing capacitors is therefore needed first. This estimate can be made using the data from the capacitor study (Eugster et al., 2008) and the luminaires study (Gasser, 2009). It must also be established how certain the fraction should be determined. In technical terms, how large the probability may be that the true value lies outside the permitted accuracy. In accordance with scientific practice, this value is set at 5 per cent. The third important figure is the desired accuracy. By what percentage may the sample result deviate from the true value? In technical terms, how big can the confidence interval be? Since this study aims to verify whether PCB-containing capacitors can





still be found in relevant quantities, a very accurate result is not required. However, the confidence interval must be small enough that the expected proportion of PCB-containing capacitors can be measured.

In the 2008 PCB study, PCB mass fractions according to Table 4 were found in the shredded capacitor samples. The abbreviations IT and CE stand for information technology and consumer electronics. In 2006, the disassembly of ballasts from luminaires resulted in proportions of PCB containing capacitors according to Table 5.

Appliance category	PCB content from [g/kg]	to [g/kg]	
Large household appliances	1.5	16.5	
Dishwashers	0.17	0.22	
Small household appliances	0.35	0.43	
Microwave ovens	0.011		
Refrigerators	Under limit o	Under limit of quantitation	
Ballasts	24.3	247.7	
IT/CE capacitors < 1 cm	Under limit o	Under limit of quantitation	
IT/CE capacitors < 1–2.5 cm	0.054	0.055	
IT/CE capacitors > 2.5 cm	1.1	1.9	
UPS systems	Under limit o	Under limit of quantitation	

Table 5: Proportion of capacitors containing PCB – data from 2009 luminaires study

Appliance category	Proportion of PCB capacitors [proportion units]		
	Minimum	Maximum	
Ballasts	60.5%	70.5%	

From the data in the two studies, a correlation between the PCB content in the capacitors study (Eugster et al., 2008) and the proportion of PCB-containing capacitors in the luminaires study (Gasser, 2009) can now be established for capacitors from ballasts. An average value for the PCB content of each appliance category is calculated from the published PCB contents of a maximum of three laboratories in (Eugster et al., 2008). The ratio is then formed for ballasts between the minimum proportion of PCB capacitors and the average PCB content of the appliance category. This ratio is then multiplied by the average PCB content of the other appliance categories to obtain an estimate of the minimum proportion of PCB-containing capacitors in each category. To determine the upper limit, the ratio between the maximum proportion of PCB capacitors and the average PCB content is first determined for ballasts. Further calculations are then made analogously. The results of this estimation are listed in Table 6.





Appliance category	Average PCB content [g/kg]			tors containing PCBs
		Minimum	Maximum	
Large household appliances	7.02	3.7%	4.4%	
Dishwashers	0.20	0.1%	0.12%	
Small household appliances	0.39	0.21%	0.24%	
Microwave ovens ¹	0.01	0.006%	0.007%	
Refrigerators	0	0%	0%	
Ballasts	113.52	60.5%	70.5%	
IT/CE capacitors < 1 cm	0	0%	0%	
IT/CE capacitors < 1–2.5 cm ¹	0.055	0.03%	0.03%	
IT/CE capacitors > 2.5 cm	1.5	0.81%	0.95%	
UPS systems	0	0%	0%	

The estimated proportions already show that quantities of more than 1 per cent are only expected for large household appliances and ballasts. The other appliance categories already showed very low proportions which are likely to have reduced further since the capacitors study (Eugster et al., 2008). The method according to (Rasch et al., 2011) is used to calculate the required sample size. The sample size to determine PCB-containing capacitors is calculated according to Formula 1.

$$n = \frac{p \cdot (1-p) \cdot u_{1-\frac{\alpha}{2}}^2}{\delta^2}$$

Formula 1: Calculation of the sample size for the proportion of PCB-containing capacitors

The maximum number of expected capacitors is used for p, u denotes the p-quantile of the standard normal distribution at the selected significance level, and δ denotes the permitted deviation. The trial use of some values now shows that very small proportions of less than 1 per cent can no longer be measured with reasonable effort. If, for example, 1 per cent is used as the upper limit and a deviation of ±0.1 per cent is permitted, the result is a sample size of 38,000 capacitors. If the accuracy is reduced to 0.5 per cent, the sample size drops significantly to a manageable 1,522 units. These calculations show that a more differentiated examination according to appliance categories is sensible for the experimental design.

For large household appliances, the examination must determine whether no PCBcontaining capacitors are generally to be expected. The upper limit can thus be set to 4 per cent across all appliances and a permissible deviation of ± 1 per cent can be tolerated. These specifications result in a required sample size for large household appliances of 1,476 units with a significance level α of 5 per cent.

The proportion of PCB-containing capacitors is expected to be largest in ballasts from fluorescent luminaires. Take stock of the situation is sensible but establishing a percentage with complete accuracy is not necessary. The proportion of PCB-containing capacitors is assumed to be 60 per cent. If an accuracy of ± 5 per cent is tolerated,

¹ Presumably a carry-over in the sampling.



then a required sampling size of 369 capacitors ensues at the significance level of 5 per cent.

In order to determine the substances in PCB-free capacitors, requirements for the result must also be specified. The confidence interval can again be 5 per cent. When determining the concentration, we allow a deviation of ± 5 per cent since we are particularly interested in the scale at which a substance occurs and not in determining the exact composition. To determine the liquid substances in PCB-free capacitors, the sample size must again be calculated according to Formula 1, whereby the permitted deviation is now set to ± 5 per cent. The 5 per cent refers to the composition of the liquid substances in all capacitors as a total mixture. The worst-case value for p of 0.5 is used to calculate the sample size. A level α of 5 per cent results in a minimum sample size of 385 units. All statistical calculations were made using the statistics software R (R Development Core Team, 2018).

The statistical calculations lead to the following sampling programme: a total of 1,500 capacitors are collected from large household appliances. An assertion about the main components of the substances in all capacitors in an appliance category should be possible for the substances in PCB-free capacitors. Ideally, the substances of 400 PCB-free capacitors would be analysed individually. However, such an analysis programme would not be financially feasible. An analysis strategy with mixed samples will therefore be chosen which will be outlined in the methodology chapter for the analysis of the substances. The collection targets are shown in Table 7 per appliance category. In total, this results in a sample size of 5,250 capacitors.

No.	Appliance category systems Collection category		Collection target, number of capaci- tors	
11a	Large household appliances	Washing machines	1,000	
11b	(total 1,500 capacitors)	Dishwashers	400	
11d		Other	100	
12	Refrigerators	Refrigerators	400	
13	Ballasts from luminaires		400	
14a	Small household appliances	Microwaves	400	
14b1		Appliances with motors	400	
14b2		Vacuum cleaners and high-pressure cleaners		
14c		Other	400	
21	PC monitors/Swico 010	PC flat screens	250	
22	Office electronics, computing, communications/Swico 080	TV flat screens		
21	PC monitors/Swico 010	PC CRT screens		
22	Office electronics, computing, communications/Swico 080	TV CRT screens	-	
23a	PC/server/Swico 030	Desktop computers including power supply units	ng power 500	
23b	Office electronics, computing, communications/Swico 030	Uninterruptible power supply (UPS)		
23c	Office electronics, computing, communications/Swico 030	External power supply units		

Table 7: Planned sample sizes per appliance category



No.	Appliance category systems	Collection category	Collection target, number of capaci- tors
24a	Large-scale photocopiers, rolla- ble plotters/Swico 060	Large-scale photocopiers	500
24b	Office electronics, computing, communications/Swico 060	Multifunctional printers	
25a	Remaining consumer electron- ics/Swico 130	Audio devices such as amplifiers, ra- dios, compact systems	500
25b		Loudspeaker boxes with at least 2 loudspeakers	
25c		Video players (VHS)	
Total			5,250

4.1.5 **Preliminary tests**

Preliminary tests were carried out for disassembling small household appliances and electronic appliances at a disassembly facility. The appliance categories for sampling have been definitively determined based on the findings from these tests. During the disassembly tests, the appliances were disassembled according to Table 8. The table also lists which capacitors were found in the appliances.

Disassembled appliance	Electrolytic capacitors < 2.5 cm	Capacitors > 2.5 cm
Microwave	Several	1 unit
External power supply unit for laptop	Several	At least 1 unit
Internal power supply unit	Several	At least 1 unit
Coffee machine, flow	1 unit	None
Steam iron station	Several	None
Iron	None	None
Electric lawnmower	None	None
Large-scale photocopiers	Dozens	At least 5 units
Fluorescent luminaires ballasts, not electronic	None	0–1 units

The disassembly tests were documented as photographs below. Figure 5 shows an opened microwave with the typical microwave capacitor for increasing the voltage. This can be seen in the picture on the bottom right as a metal housing with rounded corners. Figure 6 shows the circuit boards of two internal power supply units, each with one or two large electrolytic capacitors. The three copper coils are also clearly visible on the right circuit board.

Figure 7 shows the opened power supply unit of a laptop. The inside of the plastic housing holds a metal sheet which shields the circuit board. The large electrolytic capacitor is visible in the middle of the circuit board itself. There are also other smaller electrolytic capacitors. Figure 8 shows the circuit boards of a large-scale photocopier. Many of these contain small electrolytic capacitors. The four circuit boards in the front to the right of the centre each contain a large electrolytic capacitor, as does the leftmost circuit board in the middle of the table.



The interior of a steam iron station can be seen in Figure 9. The water pump at the centre does not require a large capacitor. There are some smaller electrolytic capacitors on the top right of the circuit board. The brush motor of the electric lawnmower in Figure 10 does not require a capacitor.



Figure 5: Microwave with typical capacitor in the bottom right of the picture




Figure 6: Internal power supply units from electrical or electronic appliances



Figure 7: External power supply unit to operate a laptop





Figure 8: Circuit boards of a large-scale photocopier




Figure 9: Interior of a steam iron station



Figure 10: Rotor of the brush motor of an electric lawn mower



4.2 Analysis of substances

4.2.1 Separation of liquids

4.2.1.1 Extraction of liquids for laboratory analysis

The liquids were drained from the capacitors to prepare the samples for laboratory analysis. The best approach had to be found experimentally for each type of capacitor. The appropriate procedure was defined for each construction type. These are described in Table 9.

Table 9: Approach for se	eparating the lig	uids per ca	pacitor type
	oparating the he	4140 001 04	

Capacitor type	Extraction method
Non-polarised cylindrical	Cut open the front end of the capacitor over the sampling vessel. Allow the escaping liquid to flow into the vessel. If necessary, cut the capaci- tor again on the other end to extract more liquid.
Electrolytic capacitor	Cut the capacitor open on both ends, pull the coil from the aluminium casing, separate the bitumen seal from the coil. Cut the coil down the middle and place the halves into two sampling vessels.
Microwave capacitor	Cut the front end of the capacitors over the sampling vessel. Collect plenty of the escaping liquid in the sampling vessel.



Figure 11: Liquid flowing from a non-polarised cylindrical capacitor after cutting

The liquids from the non-polarised cylindrical capacitors and microwave capacitors flowed out after cutting due to gravity alone, as can be seen in Figure 11. These were collected in a vessel and the liquid sample was then sent to the laboratory. The liquids in aluminium e-caps are bound in the blotting paper between the aluminium films and



do not flow out after opening the capacitors. The preliminary tests are described in the following chapter 4.2.1.2. The coil was therefore removed from these capacitors, halved and collected in two sampling jars. This resulted in two identical mixed samples which were supplied to the laboratory. One was used for extraction with an organic solvent, the other for extraction with water.

4.2.1.2 Separation tests in electrolytic capacitors

The liquid electrolyte is strongly bound to the impregnated paper in electrolytic capacitors. Attempts were first made to pierce the capacitors and leave the electrolyte to flow out into a container. This method proved ineffective. After a test period of 13 days, no liquids had flowed out of the capacitors. The containers were stored in the dark at room temperature during the test. See both photos in Figure 12.



Figure 12: Piercing the e-caps and dry containers after a 13-day test period

4.2.2 Analysability of the expected substances

Before planning the laboratory analyses, it was clarified with the commissioned laboratory which analytical methods could be used to detect the substances potentially found in capacitors. The substance lists of all possible substances known from the literature study were sent to the laboratory for this purpose (lists in Annex B). The laboratory management (Ruckstuhl et al., 2018) then informed the authors about which substances could be analysed through a GCMS analysis, headspace with GCMS analysis or LCMS analysis. In addition, they proposed analysing the elements tungsten and boron via inductively coupled plasma (ICP), as the desired tungstic and boric acids cannot be analysed in GCMS or LCMS. After consulting the advisory group, the analysis concept described below was adopted with this information.



4.2.3 Laboratory analysis concept

A mixed sample is created for the laboratory analysis from the collection categories of large household appliances, refrigerators, microwaves (with BiCai and other manufacturers separated), small household appliances, flat screens, as well as desktop computers and external laptop power supply units. In addition, five samples of individual models of large household appliances were prepared, which were analysed like the mixed sample of large household appliances. All liquid samples from nonpolarised cylindrical and microwave capacitors are analysed via GCMS, and the PCB content of the samples is tested. Aluminium e-caps are analysed via GCMS and LCMS, and the elements boron and tungsten are detected via ICP. Table 10 shows the sampling programme in detail. For the microwave capacitors, the decision was made to analyse the models of the manufacturer BiCai separately. The models of this manufacturer accounted for about 50 per cent of all microwave capacitors.

Appliance cate- gory	Includes capacitors from collection categories	GCMS analysis	LCMS analysis	PCB analysis	ICP analysis
Large household appliances	Washing machines, dish- washers, other large household appliances	X		X	
Refrigerators	Refrigerators	Х		Х	
BiCai microwaves	Microwaves	Х		Х	
Microwaves of other manufacturers	Microwaves	Х		Х	
Small household appliances, non-po- larised cylindrical	Small household appli- ances with motors, other small household appli- ances	X		X	
Small household appliances, Al e-cap	Small household appli- ances with motors, other small household appli- ances	X	X		B, W
PC and TV flat screens	PC flat screens, TV flat screens	Х	Х		B, W
Desktop PC and laptop power supply units	Desktop computer, laptop power supply units	Х	Х		B, W

4.2.4 Creating the mixed samples

The mixed samples were designed so that at least 50 per cent of the capacitor models of an appliance category were represented in each liquid mixed sample of non-polarised cylindrical capacitors. In the mixed samples from aluminium e-caps, at least half of all manufacturers of capacitors in this appliance category should be represented. The samples must be representative in the sense that the models in the mixed sample should be represented in the same ratios as in the base sample. The samples were prepared and analysed in several batches. Following the analysis of the first aluminium e-caps, the sampling strategy was changed with the aim of covering all manufacturers in the mixed sample. The manufacturers whose models were only occasionally found in the sample were excluded. The reason for this was the insight after the first analysis that the peaks in the GCMS were cleanly separable and no noise was generated by mineral oils, which generate a signal in the GCMS over the entire retention



period. The requirement for representative distribution of the capacitors for these samples was therefore abandoned. Table 11 shows the chosen test strategy and the desired coverage. In addition, the laboratory number of the mixed samples is identified.

Table 11: Mixed sample targets and strategies

Appliance category	Target cover- age in mixed sample	Mixed sam- ple strategy	Refer- ence	Sample No.
Large household appliances	50%	Representa- tive	Models	6 HHG
Refrigerators	50%	Representa- tive	Models	1 KG
BiCai microwaves	50%	Representa- tive	Models	3.1 MW
Microwaves of other manufacturers	50%	Representa- tive	Models	3.2 MW
Small household appliances, non-po- larised cylindrical	50%	Representa- tive	Models	5.1 HKG
Small household appliances e-cap	80–100%	Complete	Manufac- turer	5.2 HKG
PC and TV flat screens	80–100%	Representa- tive	Manufac- turer	2 LCD
Desktop PC and laptop power supply units	80–100%	Complete	Manufac- turer	7 Netz

During sampling, many capacitors were found to be dry, thus requiring continuous correction of the sampling programme while disassembling the capacitors.

In addition, in a second analysis campaign, individual models of large household appliances were examined, as described in 4.2.6.

4.2.5 **Proportion of capacitors represented in mixed samples**

The proportion of capacitors in the collection represented in the mixed sample was determined according to the following scheme: for each capacitor model represented in the mixed sample, the number of the same capacitor model in the capacitor collection was determined. The sum of these numbers provides the total number of capacitors represented in the mixed sample. This quantity is compared with all collected capacitors containing liquids. To this end, the total amount of capacitors must be corrected by the number of dry capacitors. Since this number is not precisely known, as described in chapter 5.6.1, the proportion of capacitors with liquids cannot be precisely determined either. However, the selected approach ensures a conservative estimate because more dry capacitors could be present among the collected capacitors, but not fewer. Table 12 shows the proportions of capacitors in the mixed sample compared to the amount of capacitors collected. It should also be noted that the reference variable varies. For non-polarised cylindrical capacitors, the proportion is shown at the model level (see also Table 11). For aluminium e-caps, however, it is shown at the manufacturer level. For flat screens, for example, this means that 87 per cent of the manufacturers of the collected capacitors were represented in the mixed sample. However, since aluminium e-caps have no type designations, an assertion cannot be made about what proportion of all models was represented in the mixed sample.





Appliance category	Number of ca- pacitors opened for mixed sample	Number of ca- pacitor mod- els repre- sented in the sample	Maximum number of PCB-free ca- pacitors con- taining liquids	Proportion represented in the mixed sample
Large household appliances	33	594	1,113	53%
Refrigerators	17	102	185	55%
BiCai microwaves	14	146	153	95%
Microwaves of other manu- facturers	18	61	179	34%
Small household appliances, non-polarised cylindrical	13	18	23	78%
Small household appliances e-cap	23	324	400	81%
PC and TV flat screens	26	204	234	87%
Desktop PC and laptop power supply units	20	863	863	100%

4.2.6 Analysis of substances of individual capacitor models of non-polarised cylindrical capacitors

4.2.6.1 Approach

The analysis of individual models was to allow a better understanding of how the results of the mixed samples were obtained. Non-polarised cylindrical capacitors from large household appliances were selected. In contrast to the previous investigation, only capacitors of the same model were used for each sample. Models were selected that were already included in the mixed sample for large household appliances. Several criteria were considered in the selection of the five models:

- Largest number of units in the collection
- Individual samples of models from different manufacturers
- Different types of liquids

Five models from four different manufacturers were chosen, as shown in Table 13.

4.2.6.2 Laboratory analysis concept

The liquid samples were analysed by GCMS, and the PCB content of the samples was also checked. The analysis was carried out according to the same specifications as for the capacitors from large household appliances.

4.2.6.3 Preparation of the samples from individual models

The samples were prepared from the liquids of several capacitors of the same model. Three to six capacitors were cut open to obtain a liquid sample. The number depended on how much liquid could be obtained per capacitor. Table 13 lists the five samples obtained with their key figures. The pictures in Annex D show the capacitor models from which the five samples were made.



Capaci- tor No.	Capacitor model	Capacitor manufacturer	Description of laboratory sample	Number of capacitors
311	NIL F 158405000020 X1Y2 0.47 µF	BK	HHGG 1	3
109	MAB 5/500	Hydra	HHGG 2	4
126	MAB 5/400	Hydra	HHGG 3	3
90	E12.C58-30104F 10µF	Electronicon	HHGG 4	6
95	C.87.8BF2 4 µF	AV	HHGG 5	6

 Table 13: Samples created for individual models of non-polarised cylindrical capacitors

4.2.7 Evaluation of the GCMS and LCMS analyses

The aim was to search for the main components in the samples. The largest 10 to 20 peaks were evaluated in the GCMS chromatograms. These were compared to the laboratory's library of substance standards and the quality of the match was determined to be 1 to 100. No liquids from individual capacitors were detected in the mixed samples tested. Instead, the analysis provides a picture of the common substances in all capacitors of a mixed sample. The analyses show the substances per capacitor model for the samples of the individual models of non-polarised cylindrical capacitors. The GCMS analysis also allowed an approximate quantification of the mass fraction of the substance by comparing the peak areas with those of the laboratory standard of known mass fraction.

The LCMS evaluation compares the atomic mass of the molecules found with a prescribed catalogue (target search) or in a generic search. For this study, the target search was carried out against the list of suspected substances according to Annex B. Hits with a matching atomic mass can be confirmed by comparison with a reference standard. The measured MSMS spectrum can be compared with the spectrum of a library, which then results in the identity being considered probable. The MSMS spectrum originates from the analysis of two mass spectrometers (MS). The commissioned analysis laboratory uses a quadrupole MS, followed by a time-of-flight MS. The substance in the detector is divided into several fragments by inputting energy, and these then generate a characteristic pattern in the two MS. If the alignment of the MSMS spectrum is not successful, the identity is not confirmed. It could also be another substance with the exact same atomic mass.

4.3 Laboratory analysis of capacitors suspected of containing PCBs

After classifying the capacitors with the aid of the capacitor list, the proportion of capacitors suspected of containing PCBs was relatively high for large household appliances as well as refrigerators, air conditioners and freezers. Some of the capacitors from both appliance categories were analysed in the laboratory to verify their PCB content. The analysis programme was established so that the proportion of capacitors suspected of containing PCBs could be reduced to below 2 per cent for the category of large household appliances. The capacitor models with the highest quantities were chosen for the analysis to minimise the number of laboratory analyses needed. All capacitors suspected of containing PCBs were analysed for the category of refriger-





ators, air conditioners and freezers. For the laboratory analysis, the liquids were extracted as described under chapter 4.2.1.1. The laboratory analysis was carried out by determining seven PCB congeners and the summation was carried out in accordance with the ORRChem (Swiss Federal Council, 2020). No liquid leaked out of five capacitor models with black plastic housing, but they did contain moist blotting papers. The coils of these models were sent to the laboratory instead of the oils and the PCB content of the entire coil was determined. The PCB analysis was carried out for the same seven congeners as for the oils, but the summation was carried out in accordance with the Swiss Ordinance of 4 December 2015 on the Avoidance and the Disposal of Waste (ADWO) and the German Federal/state waste working group (LAGA).

4.4 Mass fraction of liquids in capacitors

4.4.1 Disassembly of electrolytic capacitors

To determine the mass fractions of the substances in an electrolytic capacitor, a unit about 2 cm in length and about 1.5 cm in diameter was disassembled into its components. The mass fractions obtained in this manner provide a first approximation of the proportions of solid and liquid substances. The disassembly of only one capacitor is naturally insufficient for a representative determination of the mass fractions. This study, however, provides no elaborate disassembly of a larger number of electrolytic capacitors.

The aluminium electrolytic capacitor was disassembled as shown in Figure 13. The aluminium housing was cut open using a side cutter. The coil was then pulled out of the housing and the two films were fully unwound. All substances were weighed in a plastic cup whose mass was previously measured using the same scale. The scale used was a Mettler PC4000.

Figure 14 shows the components of the disassembled aluminium electrolytic capacitor. The following components can be seen:

- Left middle: unwound grey aluminium film
- Next to it is the green adhesive tape that surrounded the entire coil.
- Bottom left: black plastic housing
- Middle top: second unwound aluminium film
- Image middle: aluminium housing with cover
- Below: part of the bitumen seal
- Right: blotting paper soaked in liquid which was wrapped between the two films

The measured masses can be found in the results in chapter 5.7.1.





Figure 13: Aluminium e-cap, cover removed; view of bitumen seal and coil



Figure 14: Components of the disassembled aluminium electrolytic capacitor

4.4.2 Mass fraction of liquids in non-polarised cylindrical capacitors

The same capacitors were used to determine the mass fraction of the liquid in nonpolarised cylindrical capacitors as for the analysis of the contents of individual capacitor models. The models and number of capacitors can be seen in Table 13. A large





part of the liquid was measured by the weight of the laboratory samples. The solids were placed in closed vessels to allow the remaining liquid to drip off. After a draining period of four months, the solids and the drained liquid were separated, as is shown in Figure 15. The masses of the solids and liquids were then measured separately.



Figure 15: Separated sample of capacitor model No. 109

4.4.3 Mass fraction of liquids in microwave capacitors

The microwave capacitors could only be tapped with a hammer and chisel. The outflowing liquid was collected. Residual oil was allowed to drip from the capacitors for about an hour.

4.5 Mass flow of liquids from capacitors in the recycling process

An exemplary model for the processing of small electrical or electronic household appliances was created to enable an assessment of how problematic the liquids from capacitors are in the recycling process. This category is defined in the SENS takeback system as "small household appliances". It includes appliances such as vacuum cleaners, toasters, drills, electric toys or exercise bikes. The exemplary recycling process was created using data from batch processes at recycling partners. Data about the produced fractions in the recycling of electrical or electronic appliances and how they are further processed and disposed of has been collected during these batch processes. The treatment of the appliances was divided into process steps for the mass flow analysis. The process steps generate fractions, which are sent for final treatment. All final treatment steps were divided into the four categories "plastics recycling", "metal smelting", "high-temperature incineration" and "waste incineration". All sorted fractions which, according to this list, lead to the same final treatment step





were combined. After the analysis of the mass flows, the model was simplified and those process steps that are not critical with regard to the substances of concern in capacitors were combined into one process step.

The batch processing data were normalised to 1 t of input material. The proportion of capacitors in the input was determined from the batch data, and the mass fraction of liquid in the capacitors was set to 15 per cent. The determination of the mass fraction of liquids in capacitors is described in chapter 4.4.2 and in the results in 5.7.

First, capacitors are manually removed from the appliances in the recycling process. These capacitors, together with the liquid they contain, enter a high-temperature incinerator. The other capacitors remain in the appliances that undergo mechanical processing. Some of the capacitors are destroyed in the mechanical process. These lose at least some of the liquid they contain. The loss of liquid is always complete in the exemplary model. We refer to the proportion of capacitors that are destroyed during mechanical processing as the breakage rate. In chapter 5.9, we present the results for three breakage rates: 15, 30 and 40 per cent.

The remaining capacitors – which were not already sorted out before the mechanical processing – are sorted out after the mechanical processing. A portion of them of 100 per cent minus the breakage rate still contains the capacitor liquid. Together with the capacitors which have been sorted out in the first step, they are taken to a high-temperature incinerator. The liquid from the broken capacitors is distributed to all other fractions resulting from the mechanical processing. This released liquid was distributed among the fractions in the model according to the mass fraction of each fraction in all fractions produced. The liquid discharged from the fractions then enters the same process for final recycling as the carrier fraction. For all fractions except plastics for recycling, this involves either incineration (waste incineration or high-temperature incineration) or metal smelting. The plastics go to the plastics recycler, which we represent as a separate process.

The plastics recycler separates the plastics mixture from the WEEE recycler process into three fractions:

- plastics for incineration (referred to as "RESH/dust to waste incineration plant" in Figure 23);
- metals for metal recycling; and
- plastics for material recycling.

The first two of these fractions are subjected to thermal processes. The plastics for material recycling are separated according to type and granulated. The granules are then used in the production of secondary plastics. According to the current knowledge and understanding of the authors, this form of recycling does not involve a process with high temperatures that destroy the substances of concern. It is therefore the critical path for assessing the behaviour of substances of concern in the recycling of waste electrical and electronic waste.

When the model was created, it was assumed that all capacitors would be sorted and none would remain in other fractions. This is an idealisation; in reality, there will be capacitors with liquids that are not sorted out in either process. However, the amount is unknown and cannot be deduced from other known data. This percentage is of secondary importance as far as the research is concerned, since the critical path passes through the liquid leaked on plastics to material recycling. The plastics fraction must be relatively pure and cannot contain large proportions of unsorted capacitors, if only for reasons of processability.





4.6 Research on the stability and risks of the substances of concern

The substance properties of the substances of concern were investigated to assess their stability in recycling processes. On the one hand, the following chemical-physical properties were determined:

- molar mass;
- density;
- melting point;
- boiling point;
- vapour pressure;
- ignition temperature; and
- flash point.

On the other hand, information on the following environmental properties of the substances was collected:

- water solubility;
- octanol/water partition coefficient; and
- bioconcentration factor.

Information on toxicity for rats, fish, crustaceans and algae was also collected. The researched information is provided in Annex A.

The stability in the disposal processes was assessed for mechanical separation in a shredder and for incineration in a waste incineration plant. The evaluation of incineration in a waste incineration plant was carried out in cooperation with KEZO Hinwil (Böni, 2020).

The environmental behaviour was examined from several points of view. For chemical substances, REACH dossiers indicate whether a substance is rapidly biodegradable. Unfortunately, such REACH dossiers could only be found for 11 substances of concern.

The REACH Regulation defines half-lives for substances in the environment, beyond which they are described as "persistent" or "very persistent". These half-lives can be found in Table 14 (Environment Agency Austria, 2019).

Classification	In sea-water	In fresh-wa- ter	In marine sediment	In freshwater sediment	In the soil
Persistent	60	40	180	120	120
Very persistent	60	60	180	180	180

 Table 14: Limit values for half-life in days per environmental compartment for the classifications as persistent or very persistent according to the EU REACH Regulation

We do not know of any reliable public data collection for the half-lives that would identify them for the substances of concern in capacitors. For the evaluation, one has to rely on dossiers of substance tests under the REACH Regulation. Unfortunately, this substance testing has not been completed for any of the substances on the list of substances of concern in recycling.

According to the REACH Regulation, a substance is considered "bioaccumulative" if its BCF is greater than 2,000 l/kg. If the BCF is greater than 5,000 l/kg, the substance is considered "very bioaccumulative" (Environment Agency Austria, 2019; European Parliament, 2006). The measure of the BCF refers to litres of water per kilogram body weight of a fish. This quantity is calculated from the concentration of a substance in





the fish tissue divided by the concentration in the water surrounding the fish. Calculating this factor is very complex, as test organisms have to be kept at a constant concentration of the test substance for a long period. Test results are only available for very few sustances. Most BCF values are model values estimated from the octanol/water partition coefficient of a substance.

For the substances of concern, it was also investigated whether they are priority substances in terms of water protection at the European level according to Annex X of the EU Water Framework Directive (European Parliament, 2000). The Water Framework Directive defines "priority substances" as those that pose a significant risk to the aquatic environment. Substances which pose a risk to humans through the aquatic environment are also considered as "priority substances".

The Eawag Biocatalysis/Biodegradation database was consulted to assess the degradation pathways of substances of concern in the environment (Eawag, 2019).



5 Results

5.1 Definition of substances of concern

Electronic components consistently contain toxic substances, such as copper in cables, arsenic in semiconductors or flame retardants in plastics. Since the definition of substances of concern is used in connection with the removal of capacitors, care should be taken to ensure that the definition of substances of concern in capacitors covers only those substances which require special treatment during processing.

All substances classified by the REACH Regulation (European Parliament, 2006) as substances of high concern and thus listed in Annex XIV are also considered substances of concern in recycling. All substances listed in Annex III of the Rotterdam Convention are considered substances of concern in recycling.

Substances that are banned or subject to severe restriction according to national laws are considered as substances of concern. For Switzerland, this is the case for substances which cannot be used in capacitors according to the ORRChem, Annex 2.14 (Swiss Federal Council, 2005a) and all substances listed in the annexes of the ChemPICO (Swiss Federal Council, 2005b).

All chemicals put on the market must be classified with H-statements according to the specifications of the CLP Regulation (European Parliament, 2008). These H-statements are progressively harmonised in Europe under the CLP Regulation. The H-statements offer a relatively comparable and above all easily available source of information for defining the term substances of concern. The disadvantage of the H-statements is the very rough classification of the environmental hazards in only five classes for risk to aquatic life and one for gases that deplete the ozone layer, which is not relevant for capacitors.

We determined the H-statements for all liquid substances in capacitors found during the literature research and in laboratory analyses. The results of this research have been recorded in Table 2. Table 15 shows all H-statements of the liquid electrolytes and dielectrics found. The following criteria were used to classify the substances as substances of concern or non-hazardous substances using the H-statements:

- Substances with chronic effects on organisms even in small concentrations are classified as substances of concern. These include classifications as carcinogenic, mutagenic, fertility-impairing and with unspecific chronic effects.
- All substances that are toxic or very toxic to aquatic life are considered substances of concern.
- Substances with fatal effects are regarded as substances of concern. Substances which are classified as toxic or harmful to health according to the GHS are not regarded as substances of concern in recycling. Substances with the classification H304 are an exception. This is because these substances can reach the lungs when swallowed due to their low viscosity and can thus cause pneumonia. This hazard is not relevant if the substances are highly diluted in mixtures. In addition, the oral route of exposure is not relevant in recycling.
- Substances which are potential allergens are not classified as substances of concern. These hazards are not uncommon for substances in WEEE and must be considered in the recycler's workplace health and safety practices.
- Physical hazards do not qualify a substance as a substance of concern.



H-state- ment	Hazard	Qualifies a substance as CMR	Qualifies a substance as a sub- stance of concern
H220	Extremely flammable gas	No	No
H225	Highly flammable liquid and vapour	No	No
H226	Flammable liquid and vapour	No	No
H300	Fatal if swallowed	No	Yes
H301	Toxic if swallowed	No	No
H302	Harmful if swallowed	No	No
H304	May be fatal if swallowed and enters airways	No	No
H310	Fatal in contact with skin	No	Yes
H311	Toxic in contact with skin	No	No
H312	Harmful in contact with skin	No	No
H314	Causes severe skin burns and eye damage	No	No
H315	Causes skin irritation	No	No
H317	May cause an allergic skin reaction	No	No
H318	Causes serious eye damage	No	No
H319	Causes serious eye irritation	No	No
H330	Fatal if inhaled	No	Yes
H331	Toxic if inhaled	No	No
H332	Harmful if inhaled	No	No
H334	May cause allergy or asthma symptoms or breathing diffi- culties if inhaled	No	No
H335	May cause respiratory irritation	No	No
H336	May cause drowsiness or dizziness	No	No
H340	May cause genetic defects	Yes	Yes
H341	Suspected of causing genetic defects	Yes	Yes
H350	May cause cancer	Yes	Yes
H351	Suspected of causing cancer	Yes	Yes
H360D	May damage the unborn child	Yes	Yes
H360FD	May damage fertility May damage the unborn child	Yes	Yes
H360Df	May damage the unborn child Suspected of damaging fertility	Yes	Yes
H361	Suspected of damaging fertility or the unborn child	Yes	Yes
H361d	Suspected of damaging the unborn child	Yes	Yes
H370	Causes damage to organs	Yes	Yes
H372	Causes damage to organs through prolonged or repeated exposure	No	Yes
H373	May cause damage to organs through prolonged or repeated exposure	No	No
H400	Very toxic to aquatic life	No	Yes
H410	Very toxic to aquatic life with long-lasting effects	No	Yes
H411	Toxic to aquatic life with long-lasting effects	No	Yes
H412	Harmful to aquatic life with long-lasting effects	No	No
H413	May cause long-lasting harmful effects to aquatic life	No	No



If a substance is classified as concerning according to its H-statements, we must also check whether the substance is sufficiently stable in the environment to have a harmful effect. Rapidly biodegradable substances are eliminated in the environment so rapidly that the hazard they present to ecosystems is locally limited. This restriction does not apply to CMR substances which are carcinogenic, mutagenic or teratogenic. These substances can have a direct impact on humans via the recyclable material chain without first ending up in open systems. We clarified the environmental stability of all non-CMR substances that may be considered potentially concerning after classification using the H-statements. We used the EPI Suite software from the United States Environmental Protection Agency (US EPA, 2012) for this purpose. It calculates a model prediction of the biodegradability of substances with known chemical properties. The results of this prediction were checked with the information in the substance registration dossiers according to the REACH Regulation (European Parliament, 2006).

There is currently no ecotoxic classification for substances listed in the Annex III directory of the ECHA. However, data from model predictions indicate that these substances may have toxic or ecotoxic properties. These substances are therefore listed in the aforementioned directory. Manufacturers must state whether their properties need to be clarified in accordance with the REACH Regulation. These substances are not currently classified as substances of concern in recycling, but must be observed further and reclassified as more information becomes available.

5.2 Analysis results of the liquid substances

5.2.1 General

For the GCMS analysis, the sample extraction was carried out with organic solvent. Analysis results from the GCMS analysis yielded results of varying grades ("fit"). For high grades, it can be assumed that the substance was actually present in the sample according to the evaluation. A fit of more than 90 is considered high grade. For moderate grades, it may be that the right substance was found, or it could be a structural isomer that cannot be distinguished in the GCMS analysis. It may also be the case that the right substance was not present in the laboratory library and a substance with a similar mass spectrum was obtained as a result. Low-grade results are uncertain and should not be considered as evidence of the substance being found.

In the following, those substances are listed that could be verified with a very good match. Compounds measured at a concentration below 100 mg/kg are not included. Such trace substances are not relevant to this study. Some substances of hormonal origin have not been included in the table of results, as they are likely to result from impurities during sampling. These are squalene, α -Sitosterol, β -Sitosterol and γ -Sitosterol.

However, those substances which were analysed with a moderate match were included if they appear plausible based on expectations from the literature or if the moderate fit can be explained. For these substances, however, it is important to note that similar molecules of the same substance group could also be present in the mixture.



Unknown compounds are listed as a total in the result tables, and the substances that were not included in the result tables are also added to this total. All laboratory results can be found in Annex C.

Several peaks with the same substance from the library were identified in numerous GCMS analyses. These are probably structural isomers. For the analysis, these were each combined and the identified quantities of substances in the sample were added up. This is not chemically correct. These are each different substances which were not able to be classified more precisely. To answer the question of whether problematic substances are present in capacitors, however, there is no other way than to work with the substance identified by the library search. This approach is therefore justifiable with regard to the study.

All mass fractions were estimated based on the mass fraction of the internal laboratory standard. This makes them semi-quantitative and the measurement uncertainty could be in the range of 50 per cent to several orders of magnitude.

The eluate for the LCMS screening was prepared with water. The LCMS suspect screening results in hits with respect to the specified substance list according to Annex B. The identity of the substances found can only be confirmed for a few. The results table lists all substances found in the suspect screening.

The LCMS non-target screening provides possible molecular formulas for the detected molecules. The results depend on which atoms were included in the search. After an initial analysis with the atoms C, H, N, O, S, P, which yielded only hydrocarbons, a second analysis was carried out with the inclusion of boron. This analysis did not yield any usable hits either.

The elemental analysis for tungsten and boron which was additionally carried out provides the mass fractions of these atoms in the sample, but no information about the molecules. This analysis was carried out for aluminium e-caps, as there was evidence in the literature for the presence of tungstic and boric acids. The coils were eluted in water for the analysis. The dissolved metals were determined. An internal control analysis at the laboratory showed that the levels in the suspended matter were extremely low (Maier, 2018).

The PCB content of the samples from non-polarised cylindrical capacitors was also analysed. This was done to check if the samples were extracts from PCB-free capacitors as requested. The laboratory reports of the PCB analyses are included in Annex C.

5.2.2 Non-polarised cylindrical capacitors

5.2.2.1 Mixed samples

The analysis results relate to the extracted liquid in from non-polarised capacitors. They are mass fractions in the mixed samples from the liquids in the capacitors. The mixed samples all contained mineral oils which appeared as an area under all peaks in the chromatogram. This made it difficult to identify the individual peaks. It can be assumed that analyses of the liquids from individual capacitors would allow the determination of other substances lost in the mixtures. The chromatogram from the analysis of the capacitor mixed sample for refrigerators, air conditioners and freezers is shown as an example (Figure 16). The mineral oils contained are visible as peak 21; these are designated as hydrocarbon mixture in the result table.



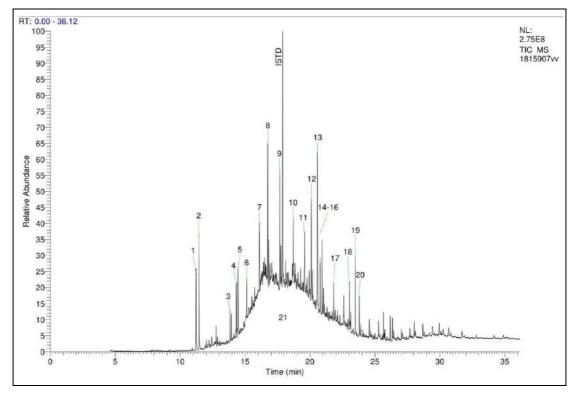


Figure 16: Chromatogram of the mixed sample from refrigerator capacitors

The results of the GCMS analysis of capacitors from large household appliances are listed in Table 16. The mixed sample of large household appliances comprised capacitors from washing machines, dishwashers and other large household appliances. Full laboratory results with the associated chromatogram are included in Annex C.3.6.

Chemical designation	CAS No.	Mass fraction [mg/kg]	Conformity
1-Methylnaphthalene	90-12-0	2,000	Very good
2,2,4,4,5,5,7,7-Octamethyloctane	5171-85-7	2,000	Moderate
2-Methylnaphthalene	91-57-6	1,000	Very good
2,2-Dimethyl-4-octen-3-ol	53960-44-4	1,000	Moderate
Di-tert-dodecyl disulfide	27458-90-8	1,000	Moderate
Sum of unknown compounds		28,000	
Hydrocarbon mixture		Not quantified	

Table 16: GCMS analysis results of large household appliances (sample No. 6 HHG)

The analysis results for the capacitors from refrigerators, air conditioners and freezers are listed in Table 17. The full laboratory reports can be found in Annex C.3.1.

Chemical designation	CAS No.	Mass fraction [mg/kg]	Conformity
3,4-Epoxycyclohexylmethyl-3,4-epoxycyclohexane car- boxylate or isomer	2386-87-0	16,000	Moderate
2-Methylnaphthalene	91-57-6	8,000	Very good
Benzyltoluenes (p- and m-)	27776-01-8	7,000	Very good
1-Methylnaphthalene	90-12-0	5,000	Very good
Triethylenglycolbis(2-ethyl hexanoate)	94-28-0	5,000	Moderate
Di-tert-octyl disulfide	29956-99-8	2,000	Moderate
Sum of unknown compounds		43,000	
Hydrocarbon mixture		Not quantified	

Table 17: GCMS analysis results for refrigerators, air conditioners and freezers (sample No. 1 KG)

An overview of the analysis results for non-polarised cylindrical capacitors from small household appliances can be found in Table 18. For the complete results, please refer to Annex C.3.5.

Table 18: GCMS anal	vsis results from	small household a	nnliances ((sample No. 5.1 HKG)
	y sis results in one	Sinan nousenoiu a	ippilatices ((Sample No. 5.1 TINO)

Chemical designation	CAS No.	Mass fraction [mg/kg]	Conformity
1-Methylnaphthalene	90-12-0	4,000	Very good
Dinonyl phthalate	84-76-4	2,000	Very good
2-methylnaphthalene	91-57-6	900	Very good
Sum of unknown compounds		14,000	
Hydrocarbon mixture		Not quantified	

Table 19 shows the results of the PCB analysis for the mixed samples from nonpolarised cylindrical capacitors. The laboratory report can be found in Annex C.1. For the discussion on the determined PCB mass fraction in the sample from the small household appliances, please refer to chapter 6.8.1.

Table 19: PCB analysis results in	mixed samples of PCB-fr	ee capacitors
-----------------------------------	-------------------------	---------------

Appliance category	Sample No.	Entire sample	PCB total in ac- cordance with the ORRChem [mg/kg]
Large household appliances	6 HHG	Liquid from capacitors	< 20
Refrigerators	1 KG	Liquid from capacitors	< 20
Small household appliances	5.1 HKG	Liquid from capacitors	38





Figure 17: Some of the collected capacitors from small household appliances

5.2.3 Analysis of the individual samples

Colour and consistency of the liquids were qualitatively recorded during sampling and are reproduced in Table 20.

Capacitor No.	Description of the liquid
311	Clear, viscous
109	Green, quite fluid
126	Slightly yellowish, viscous
90	Yellow, very viscous
95	Brown to white, not transparent, almost solid

 Table 20: Qualitative classification of sample colour and consistency

The results of the GCMS analyses of capacitors from large household appliances are listed in the following tables. Each table shows the results from the analysis of a capacitor model. The analysed capacitor model can be determined from the specified capacitor number using Table 13.

No compounds were found to a high grade in the analysis of the liquid from capacitor 311. Therefore, only the sum of the unknown compounds is listed in Table 16. In addition, a hydrocarbon mixture was present which is visible in the chromatogram as a continuous "elevation" (No. 27) in Figure 18. It can be concluded from the image of the analysis that it is oil of mineral origin. Table 21: GCMS analysis results for capacitor 311 (sample No. HHGG1)

Chemical designation	CAS No.	Mass fraction [mg/kg]	Conformity
Sum of unknown compounds		31,300	
Hydrocarbon mixture		Not quantified	

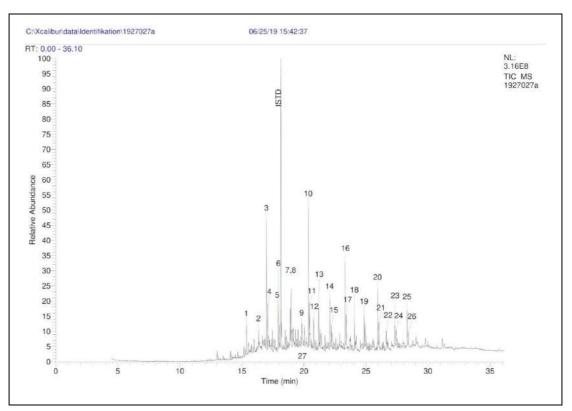


Figure 18: Chromatogram of the GCMS analysis of capacitor 311

On capacitor 109, "vegetable oil" is indicated by the manufacturer. The analysis found stigmasterol, which is a phytosterol and occurs mainly in vegetable oils (Falbe et al., 1992). The hydrocarbon mixture found (No. 21 in Figure 19) only occurred during the analysis with long retention times over 25 minutes.

Chemical designation	CAS No.	Mass fraction [mg/kg]	Conformity
(Z)-4-decenal	21662-09-9	150	Moderate
13-Hexyloxacyclotridec-10-en-2-one	127062-51-5	100	Moderate
3,4-Epoxy cyclohexane carboxylic acid- (3,4-epoxycyclohexyl methyl ester)	2386-87-0	10,000	Moderate
Stigmasterol	83-48-7	200	Moderate
Sum of unknown compounds		1,140	
Hydrocarbon mixture		Not quantified	

Table 22: GCMS analysis re	sults for capacitor	109 (sample No. HHGG2)
	ounto ioi oupuontoi	



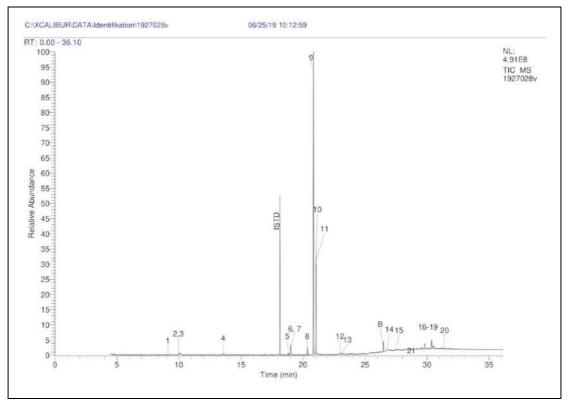


Figure 19: Chromatogram of the GCMS analysis of capacitor 109

The GCMS analysis of the liquid from capacitor 126 suggests a mineral oil base. The substances according to Table 23 were determined to a high or moderate grade. The analysed carboxylic acid without a CAS No. could not be studied further, because no research on substance properties is possible without a CAS No. The mixture of hydrocarbons detected extends over the entire retention time (chromatogram figure in Annex C.4.3).

Chemical designation	CAS No.	Mass fraction [mg/kg]	Conformity
1-Methylnaphthalene	90-12-0	10,000	Very good
Di-tert-dodecyl disulfide	27458-90-8	1,000	Moderate
Carboxylic acid, eicosyl vinyl ester	N/A	1,000	Moderate
(E)-3-Eicosene	74685-33-9	1,000	Moderate
2-Hexyldecan-1-ol	2425-77-6	3,000	Moderate
Sum of unknown compounds		57,000	
Hydrocarbon mixture		Not quantified	

Table 23: GCMS analysis results for capacitor 126 (sample No	. HHGG3)
Table 101 0 0 mile analysis robatic for supartice 120 (sample file	

The detected concentrations of the analysed substances were still significantly lower for capacitor 90 than for the other individual samples. These are all trace substances. Table 24 shows that the sum of all detected substances is only 3,500 mg/kg.



Table 24: GCMS analysis results for capacitor 90 (sample No. HHGG4)

Chemical designation	CAS No.	Mass fraction [mg/kg]	Conformity
3,4-Epoxy cyclohexane carboxylic acid- (3,4-epoxycyclohexyl methyl ester) or isomer	2386-87-0	1,700	Moderate
13-Hexyloxacyclotridec-10-en-2-one	127062-51-5	200	Very good
Bis(2-ethylhexyl) adipate	103-23-1	300	Very good
Sum of unknown compounds		1,330	

The δ -Tocopherol found in sample 95 is a form of vitamin E and is produced in plant cells. The analysis detected m- and p-benzyltoluene with the CAS Nos 620-47-3 and 620-83-7. These two substances were summed up in Table 25 as benzyltoluenes with the CAS No. for the mixture of isomers. The H-statements are also only available for the mixture, so that a distinction is useless for answering the question at the centre of the study. A hydrocarbon mixture could not be detected in this sample (chromatogram in Annex C.4.5).

Table 25: GCMS analysis results for capacitor 95 (sample No. HHGG5)

Chemical designation	CAS No.	Mass fraction [mg/kg]	Conformity
13-Hexyloxacyclotridec-10-en-2-one	127062-51-5	500	Very good
δ-Tocopherol	119-13-1	300	Moderate
Benzyltoluenes	27776-01-8	950	Very good
Diethylhexyl phthalate	117-81-7	6,000	Very good
Sum of unknown compounds		4,710	

5.2.3.1 Proportion of the identified substances in the capacitor liquid

If all mass fractions which are reported in the laboratory results are added up, the result is Table 26. The concentrations determined are very uncertain due to the method and can also deviate considerably from the real value. Nevertheless, the analysis shows that the main components could not be determined for any of the analysed capacitor models.

Capacitor No.	Sum of identified substances [mg/kg]	Concentration of identified substances
311	31,300	3.1%
109	11,890	1.2%
126	74,000	7.4%
90	3,530	0.4%
95	12,460	1.2%

Table 26: Sum and proportions of the identified substances in the capacitor liquid

5.2.3.2 Comparison of the individual samples with the HHGG mixed sample

All sampled capacitors for the analysis of the liquids from individual models were also part of the mixed sample of the large household appliance capacitors. In comparison with the mixed sample, the following findings emerge:

• The individual analyses revealed further substances which could not be detected in the mixed sample. These were all substances with low concentrations in the



liquids of individual models. These were probably further diluted in the mixed sample and thus fell outside the range of the analysed peaks.

- Two types of results emerged in the individual analyses: those with a hydrocarbon mixture over the entire retention time (capacitor Nos 311 and 126) and those with a hydrocarbon mixture only at high retention times (capacitor Nos 109 and 90). One sample showed practically no such "mixing peak" (capacitor No. 95). We assume that the liquids with a hydrocarbon mixture over the entire retention range are of mineral origin. In contrast, the liquids without such mixture or only with high retention times are based on vegetable oil.
- The elements detected in the capacitors with sample Nos 109 and 95 indicate that they could be vegetable oils or mixtures based on vegetable oil.
- Although the interfering hydrocarbon mixture was not present in three samples, the main components could not be determined for these either.
- Of the five substances determined in the mixed sample, two were found again in the sample from capacitor 126. When differentiating between 1-Methylnaphthalene and 2-Methylnaphthalene, however, it must be said that these cannot be clearly distinguished in the GCMS analysis. Thus, the statement that three out of five substances were found again would also be correct. Two other substances determined with a fit of around 75 per cent in the mixed sample could not be confirmed. It is possible that the substances originate from capacitor models which were present in the mixed sample but were not analysed individually.

5.2.4 Electrolytic capacitors

The analysis results refer to the mass of the extracted coils. The shown mass fractions thus relate to the substances for the whole coils consisting of films, separating papers and liquids. The results of the GCMS and LCMS analyses are presented below according to the prepared mixed samples. The analysis of the electrolytic capacitors did not face the issue of an all-concealing hydrocarbon mixture.

Chemical designation	CAS No.	Mass fraction [mg/kg coil]	Conformity
Butyldiglycol or isomer	112-34-5	1,000	Very good
1-Methoxy-2-nitrobenzene or isomer	91-23-6	100	Very good
4-Nitrobenzyl alcohol or isomer	619-73-8	70	Very good
2-Hydroxyethyl benzoate	94-33-7	40	Very good
Benzoic acid	65-85-0	30	Very good
Diethylene glycol	111-46-6	20	Very good
Phenol	108-95-2	20	Very good
3-Nitroacetophenone/m-nitroacetophenone	121-89-1	20	Very good
Dimethylbenzyl alcohol	617-94-7	10	Moderate
2-Ethylhexanol or similar compound	104-76-7	7	Very good
3-Aminoacetophenone or isomer	99-03-6	6	Moderate
Sum of unknown compounds	112-34-5	216	Very good

Table 27: GCMS analysis results for e-caps from PC and TV flat screens (sample No. 2 LCD)

The analysis results of the mixed sample from flat screens are shown in Table 27 and Table 28. This mixed sample was created from aluminium e-caps in flat screens for



use with computers and aluminium e-caps from flat screens for use as TV/video displays. The detailed laboratory reports can be found in Annex C.3.2.

Chemical designation	CAS No.	Qualitative mass frac- tion	Identity confirmed?
Triethylamine	121-44-8	In traces	No
Diethylamine	109-89-7	> 100 mg/kg entire sam- ple	Yes
2,4-Dihydroxybenzoic acid	89-86-1	In traces, not confirmed	No
Polyethylene glycol	25322-68-3	Numerous different chain lengths, high in- tensities	No infor- mation

Table 28: LCMS analysis results for e-caps from PC and TV flat screens (sample No. 2 LCD)

The second mixed sample with aluminium e-caps was created from the collected capacitors from laptop power supply units and desktop computers. Since the large ecaps over 2.5 cm in size in desktop computers are primarily found in power supply units, it can be assumed that the analysed capacitors from desktop computers mainly come from the integrated power supply units. The results of the laboratory analysis can be found in Table 29 and Table 30. For the complete laboratory report, please refer to Annex C.3.8.

Chemical designation	CAS No.	Mass fraction [mg/kg coil]	Conformity
Benzoic acid	65-85-0	200	Very good
Ethylene sebacate or similar compound	5578-82-5	200	Moderate
Diethylene glycol	111-46-6	200	Very good
3-Nitroacetophenone/m-nitroacetophenone	121-89-1	80	Very good
4-Nitrobenzyl alcohol or isomer	619-73-8	50	Very good
Phenol	108-95-2	50	Very good
Dimethylbenzyl alcohol or similar compound	617-94-7	50	Moderate
Azelaic acid monoethyl ester or similar compound	1593-55-1	50	Moderate
γ-Butyrolactone	96-48-0	40	Very good
3-Aminoacetophenone or isomer	99-03-6	30	Moderate
4-Nitrophenol	100-02-7	30	Very good
Decanedioic acid (sebacic acid or similar acid)	111-20-6	20	Moderate
1-Methoxy-2-nitrobenzene	91-23-6	10	Very good
1,4-Di-p-tolylbutane-1,4-dione	13145-56-7	10	Moderate

Table 29: GCMS analysis results for e-caps from laptop power supply units and desktop PCs (sample No. 7 Netz)



Chemical designation	CAS No.	Qualitative mass frac- tion	Identity confirmed?
Triethylamine	121-44-8	In traces	No
Diethylamine	109-89-7	> 100 mg/kg entire sam- ple	Yes
Polyethylene glycol	25322-68-3	Numerous different chain lengths, medium intensities	No infor- mation
2-Hydroxybenzoic acid, salicylic acid	69-72-7	Medium intensity	No
1,2-Benzenedicarboxylic acid	88-99-3	Medium intensity	No
1,3-Benzenedicarboxylic acid	121-91-5	Medium intensity	No
1,4-Benzenedicarboxylic acid	100-21-0	Medium intensity	No

Table 30: LCMS analysis results for e-caps from laptop power supply units and desktop PCs (sample No. 7 Netz)

Sufficient large aluminium e-caps could be acquired from small household appliances to enable a laboratory analysis. This mixed sample comprises capacitors from the "small household appliances with motors" and "Other small household appliances" appliance categories. The results of the laboratory analysis are summarised in Table 31, the detailed information can be found in Annex C.3.7.

Table 31: GCMS analysis results from e-caps of small household appliances (sample No.	5.2
HKG)	

Chemical designation	CAS No.	Mass fraction [mg/kg coil]	Conformity
Butyldiglycol or isomer	112-34-5	3,000	Very good
Benzyl alcohol	100-51-6	2,000	Very good
Diethylene glycol	111-46-6	200	Very good
Phenol	108-95-2	30	Very good
Benzoic acid	65-85-0	20	Moderate
1-Methoxy-2-nitrobenzene	91-23-6	20	Very good
N,N-Diethylformamide	617-84-5	20	Moderate
3-Nitroacetophenone	121-89-1	10	Moderate
4-Nitrophenol or similar compound	100-02-7	10	Moderate
2-Ethylhexanol or similar compound	104-76-7	10	Very good
Sum of unknown compounds	112-34-5	70	

Chemical designation	CAS No.	Qualitative mass frac- tion	Identity confirmed?
Triethylamine	121-44-8	High intensity	No, but probably correct
Diethylamine	109-89-7	> 100 mg/kg entire sam- ple	Yes
2,4-Dihydroxybenzoic acid	89-86-1	In traces	No



Chemical designation	CAS No.	Qualitative mass frac- tion	Identity confirmed?
Polyethylene glycol	25322-68-3	Numerous different chain lengths, high in- tensities	No information
Dimethylformamide	68-12-2	High intensity	Yes with high likeli- hood
Dimethylacetamide	127-19-5	Very high intensity	No, but probably correct

The results of the elemental analyses for tungsten and boron are outlined in Table 33. Boron can be found in the capacitors in a mass fraction of 1 to 2 g per kg of coil. As a rule of thumb, this equates to a mass fraction in the liquid of 1 to 2 per cent. Tungsten, on the other hand, is practically non-existent in the capacitors in a water-soluble form. The laboratory report for the elemental analysis can be found in Annex C.1.

Table 33: Results of the elemental analyses for tungsten and boron in aluminium e-caps

Appliance category	Sample No.	Entire sample	Tungsten [mg/kg coil]	Boron [mg/kg coil]
PC and TV flat screens	2 LCD	Coils from capacitors	< 0.05	983
Desktop PC and laptop power supply units	7 Netz	Coils from capacitors	0.0057	598
Small household appliances	5.2 HKG	Coils from capacitors	0.0095	2,620

5.2.5 Microwave capacitors

The analysis results relate to the extracted liquid in each case. It is thus the mass fractions in the mixed liquids of the capacitors which were included in the mixed sample. The microwave samples are not masked by mineral oils (see Figure 20). Two mixed samples with microwave capacitors were analysed. One with capacitors from the manufacturer BiCai and one with capacitors from other manufacturers. The reason for this is that almost half of all collected capacitors originated from BiCai.

The analysis results for the mixed samples from the manufacturer BiCai are shown in Table 34. The detailed laboratory results are presented in Annex C.3.3.

The analysis results for the microwave capacitors from other manufacturers can be found in Table 35. The detailed laboratory results are presented in Annex C.3.4. The sum of all mass fractions in the mixed sample is 113 per cent. The mass fractions of the individual substances are estimated using the mass fraction of the internal laboratory standard. The true value may deviate from the value estimated in this manner by several orders of magnitude. These errors may lead to a total value over 100 per cent.



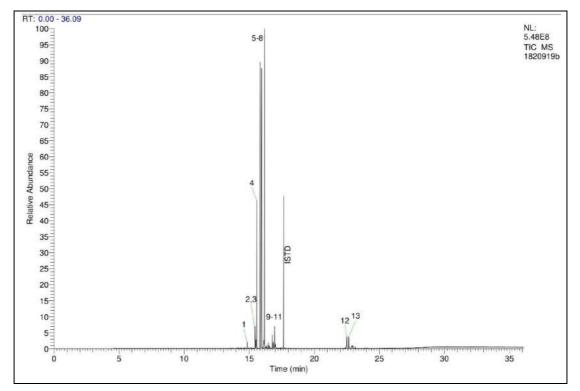


Figure 20: Chromatogram of the mixed sample from capacitors produced by BiCai

Chemical designation	CAS No.	Mass fraction [mg/kg]	Conformity
2,2',5,5'-Tetramethylbiphenyl or similar compound	3075-84-1	800,000	Moderate
1,5,6,7-Tetramethyl-3-phenylbicyclo[3.2.0]hepta- 2,6-dien or similar compound	126584-00-7	20,000	Moderate
1,1'-(1-Methylethylidene)bis(4-methylbenzene) or similar compound	N/A	15,000	Moderate
Ethyl(1-phenylethyl)benzene	18908-70-8	10,000	Moderate
1,2,3-Trimethyl-4-(1E)-1-propenyl-naphthalene or isomer	26137-53-1	6,000	Moderate
Di-p-tolyl-methane or isomer	4957-14-6	5,000	Moderate
5-Ethyl-2-methyl-4,4-diphenyl-3,4-dihydro-2H-pyr- role (EMDP) or similar compound	102177-18-4	5,000	Moderate
Sum of unknown compounds		18,000	

Table 35: GCMS analysis results of microwaves produced by other manufacturers (sample No. 3.2 MW)

Chemical designation	CAS No.	Mass fraction [mg/kg]	Conformity
2,2',5,5'-Tetramethylbiphenyl or similar compound	3075-84-1	800,000	Moderate
1,3,5-Cycloheptatriene, 6-methyl-1-(6-methyl-1,3,5- cycloheptatrien-1-yl)- or similar compound	N/A	200,000	Moderate
Benzyltoluenes (p-, m-, o-)	27776-01-8	46,000	Very good
1,2,3-Trimethyl-4-(1E)-1-propenyl-naphthalene or similar compound	26137-53-1	30,000	Moderate



Chemical designation	CAS No.	Mass fraction [mg/kg]	Conformity
5-Ethyl-2-methyl-4,4-diphenyl-3,4-dihydro-2H-pyrrole (EMDP) or similar compound	102177-18-4	30,000	Moderate
Ethyl(1-phenylethyl)benzene	18908-70-8	10,000	Very good
1,1-Diphenylethane	612-00-0	7,000	Very good
2,3,4,4a-Tetrahydro-1α,4aβ-dimethyl-9(1H)-phenant- ron or similar compound	94571-08-1	4,000	Moderate
Sum of unknown compounds		0	

The PCB content in mixed samples from microwave capacitors were also examined as a control. Both samples were free of PCBs as expected for these capacitors (see Table 36 and Annex C.1).

Appliance category	Entire sample	PCB total in accord- ance with the ORR- Chem [mg/kg]
BiCai microwaves	Liquid from capacitors	< 20
Microwaves of other manufacturers	Liquid from capacitors	< 20

5.2.6 Substances not known from literature

The analysis results lead to certain substances which had not been described as substances within capacitors by the researched literature. These are listed in Table 37. The sample numbers are specified according to Table 11 or Table 20. Three of the substances found in microwave capacitors are diarylalkanes. These are the following: 5-ethyl-2-methyl-4,4-diphenyl-3,4-dihydro-2H-pyrrole (EMDP), di-p-tolyl-methane and ethyl(1-phenylethyl)benzene. 2,2',5,5'-Tetramethylbiphenyl can also be designated as a diarylalkane if the term is being used loosely.

Chemical designation	CAS No.	Found in capacitor type	Sample No./capacitor No.
1,1'-(1-Methylethylidene)bis(4-methylben- zene) or similar compound	N/A	Microwave capaci- tors	3.1 MW
1,2,3-Trimethyl-4-(1E)-1-propenyl-naphtha- lene or isomer	26137-53-1	Microwave capaci- tors	3.1 MW, 3.2 MW
1,3,5-Cycloheptatriene, 6-methyl-1-(6-me- thyl-1,3,5-cycloheptatrien-1-yl)- or similar compound	N/A	Microwave capaci- tors	3.2 MW
1,5,6,7-Tetramethyl-3-phenylbicy- clo[3.2.0]hepta-2,6-dien or similar com- pound	126584-00-7	Microwave capaci- tors	3.1 MW
13-Hexyloxacyclotridec-10-en-2-one	127062-51-5	Non-polarised cylin- drical	109, 90, 95
2-Ethylhexanol or similar compound	104-76-7	Aluminium e-caps	2 LCD, 7 Netz, 5.2 HKG

Table 37: Analysed capacitor substances unidentified in literature



Chemical designation	CAS No.	Found in capacitor type	Sample No./capacitor No.
2-Hydroxyethyl benzoate	94-33-7	Aluminium e-caps	2 LCD
2-Nitroanisole/1-methoxy-2-nitrobenzene or isomer	91-23-6	Aluminium e-caps	2 LCD
2,2',5,5'-Tetramethylbiphenyl or similar compound	3075-84-1	Microwave capaci- tors	3.1 MW, 3.2 MW
2,3,4,4a-Tetrahydro-1α,4aβ-dimethyl-9(1H)- phenantron or similar compound	94571-08-1	Microwave capaci- tors	3.2 MW
3-Nitroacetophenone	121-89-1	Aluminium e-caps	2 LCD, 7 Netz, 5.2 HKG
4-Nitrobenzyl alcohol or isomer	619-73-8	Aluminium e-caps	2 LCD
4-Nitrophenol or similar compound	100-02-7	Aluminium e-caps	5.2 HKG
5-Ethyl-2-methyl-4,4-diphenyl-3,4-dihydro- 2H-pyrrole (EMDP) or similar compound	102177-18-4	Microwave capaci- tors	3.1 MW, 3.2 MW
Benzoic acid	65-85-0	Aluminium e-caps	2 LCD
Bis(2-ethylhexyl) adipate	103-23-1	Non-polarised cylin- drical	90
Dinonyl phthalate	84-76-4	Non-polarised cylin- drical	5.1 HKG
Di-p-tolyl-methane or isomer	4957-14-6	Microwave capaci- tors	3.1 MW
Ethyl(1-phenylethyl)benzene	18908-70-8	Microwave capaci- tors	3.2MW
Phenol	108-95-2	Aluminium e-caps	2 LCD, 7 Netz, 5.2 HKG
(Z)-4-decenal	21662-09-9	Non-polarised cylin- drical	109

5.3 Literature references to liquid substances

5.3.1 Introduction

This chapter lists all substances (by capacitor type) which can be found in small capacitors according to literature research. Only those substances whose use in small capacitors is considered assured are listed. We assume assured use if the substance has been detected in a laboratory analysis of small capacitors, if it is described in a patent for the production of small capacitors, if it is declared by capacitor manufacturers or mentioned in several independent literature sources.

5.3.2 Non-polarised cylindrical capacitors

For the non-polarised cylindrical capacitors, the literature research leads to the 13 substances in Table 38 whose use we consider assured.





Chemical designation	CAS No.	Sources
1-Chloronaphthalene (chlorin- ated naphthalenes)	90-13-1	(Chappot, 2007), (Eugster, 2007), (Straimer, 1939)
1-Decene	872-05-9	(Shaw, 1980)
1-Dodecene	112-41-4	(Shedigian, 1985)
1-Methylnaphthalene	90-12-0	HHGG laboratory analysis, (Chappot et al., 2007), (Mauro et al., 1999)
1-Tetradecene	1120-36-1	(Shedigian, 1985)
2-Methylnaphthalene	91-57-6	HHGG laboratory analysis, (Mauro et al., 1999)
Biphenyl	92-52-4	(Chappot et al., 2007), (Gloor, 2007), (Eco-sys- tèmes, 2012)
Butylated hydroxyanisole	25013-16-5	(Shedigian, 1985)
Dibutyl phthalate	84-74-2	(Eco-systèmes, 2012)
Diisobutyl phthalate	84-69-5	(Jay, 1979)
Naphthalene	91-20-3	(Chappot et al., 2007), (Eco-systèmes, 2012), (Mauro et al., 1999)
Castor oil	8001-79-4	(Chappot et al., 2007), capacitor overprint
Soybean oil	None	(Shedigian, 1985)

5.3.3 Electrolytic capacitors

For electrolytic capacitors, the literature research led to 15 substances with reliable literature reference.

Table 39: Substances in electrolytic capacitors k	known from literature
---	-----------------------

Chemical designation	CAS No.	Sources
1,2-Benzenedicarboxylic acid	88-99-3	Patent DE3930310C1, Netz laboratory analy- sis
1,3-Benzenedicarboxylic acid	121-91-5	Patent DE3930310C1, Netz laboratory analy- sis
2-Hydroxybenzoic acid, salicylic acid	69-72-7	E-caps HKG and Netz laboratory analysis , (Chappot et al., 2007), (Güntner et al., 1991)
2,4-Dihydroxybenzoic acid	89-86-1	FPD and Netz laboratory analysis, Patent DE3930310C1
Ammonium pentaborate	12046-04-7	(Chappot et al., 2007), (Ebel, 2002)
Benzyl alcohol	100-51-6	E-caps HKG laboratory analysis, (Chappot et al., 2007)
Boric acid	11113-50-1	(Eco-systèmes, 2012)
Diethylamine	109-89-7	FPD, e-caps HKG and Netz laboratory analy- sis, (Chappot et al., 2007)
Dimethylacetamide	127-19-5	E-caps HKG laboratory analysis, (Hering et al., 2014), (Eco-systèmes, 2012)
Dimethylbenzyl alcohol	617-94-7	FPD and Netz laboratory analysis, (Chappot et al., 2007)
Dimethylformamide	68-12-2	E-caps HKG laboratory analysis, (Hering et al., 2014), (Güntner et al., 1991)
Ethylene glycol, ethane-1,2-diol, monoethylene glycol	107-21-1	(Chappot et al., 2007), (Güntner et al., 1991), (TDK, 2014), (Mundorf, 2016), (Eco-systèmes, 2012)
N-Methylpyrrolidone	872-50-4	(Güntner et al., 1991), manufacturer



Chemical designation	CAS No.	Sources
Polyethylene glycol	25322-68-3	FPD, e-caps HKG and Netz laboratory analy- sis, Patent WO2002061775
Triethylamine	121-44-8	FPD, e-caps HKG and Netz laboratory analy- sis, Patent DE3930310C1
γ-Butyrolactone	96-48-0	(Hering et al., 2014), (Güntner et al., 1991), (TDK, 2014), (Mundorf, 2016)

5.3.4 Microwave capacitors

The literature research for substances in microwave capacitors is summarised in Table 40.

Chemical designation	CAS No.	Sources
1-Methyl-4-(phenylmethyl)ben- zene	620-83-7	(Eugster, 2007)
1,1-Bis(3,4-dimethylphenyl)ethane	1742-14-9	(Schulz et al., 1980)
1,1-Bis(4-methylphenyl)ethane	530-45-0	(Schulz et al., 1980)
1,1-Diphenylethane, diarylethene	612-00-0	(Eugster, 2007), declaration on capaci- tors
1,2-Dimethyl-4-(phenylme- thyl)benzene	13540-56-2	(Eugster, 2007)
2,2'-Dimethylbiphenyl	605-39-0	(Chappot et al., 2007), (Gloor, 2007), (Eco-systèmes, 2012)
2,6-DiisopropyInaphthalene	24157-81-1	(Eugster, 2007)
3,4-Epoxy cyclohexane carboxylic acid-(3,4-epoxycyclohexyl methyl ester)	2386-87-0	(Eugster, 2007)
4-Isopropylbiphenyl	7116-95-2	(Eugster, 2007)
Bis(7-methyloctyl)phthalate	20548-62-3	(Eugster, 2007), Patent DE3930310C1
Diethyl phthalate	84-66-2	(Chappot et al., 2007), (Eugster, 2007)
Diisodecyl phthalate	26761-40-0	(Chappot et al., 2007), (Gloor, 2007), pa- tent DE3930310C1
Diisononyl phthalate	68515-48-0	(Chappot et al., 2007), (Gloor, 2007), pa- tent DE3930310C1
Trioctyl trimellitate	3319-31-1	(Eugster, 2007)

Table 40: Substances in microwave capacitors known from literature

5.4 Assessment of the stability and risks of the substances of concern

5.4.1 Chemical-physical properties

The chemical-physical properties of the substances of concern are fully documented in Annex A. In this chapter, we evaluate some key figures for the researched properties for all substances.





A number of properties are interesting for the thermal stability of the materials in recycling processes and their behaviour in incineration, which we list in Table 41. We list the lowest and highest value of each property, as well as the corresponding substances. As the properties could only be obtained for a part of the substances of concern, we list in the last column the number of substances for which the value is available. In total, the substance properties for 24 substances of concern and suspected to be of concern were researched.

Property	Unit	Minimum	Substance of con- cern with mini- mum value	Maximum	Substance of concern with maximum value	Value known for number of substances
Melting point	[°C]	-64	Diisobutyl phthalate	110	Ammonium pentaborate	24/24
Boiling point	[°C]	153	Dimethylformamide	420	Diisodecyl phthalate	22/24
Flash point	[°C]	58	Dimethylformamide	263	Trioctyl trimelli- tate	20/24
Ignition tem- perature	[°C]	265	N-Methylpyrroli- done	595	Phenol	18/24

Table 41: Substance properties with relevance for the thermal stability of substances of concern

A special case is boric acid with a melting point of 168 °C to 171 °C as boron trioxide melt (IFA, 2016). Boric acid breaks down already at 100 °C to 130 °C. Since it is not pure in capacitors, no boron trioxide melt will develop from it.

A further series of chemical-physical parameters is of interest for assessing the distribution of substances. They are shown in Table 42. As in the previous table, we list the minimum and maximum values to give an overview of the range of substance properties.

Table 42: Substance properties with relevance	for distribution	of substances in the recycling
process		

Property	Unit	Mini- mum	Substance of concern with minimum value	Maxi- mum	Substance of concern with maximum value	Value known for number of sub- stances
Density (20 °C)	[kg/m ³]	690	Butylated hydroxyanisole	1,580	Ammonium pentaborate	22/24
Vapour pressure (20 °C)	[hPa]	Insignif- icant	8 different	7.2	Naphthalene	22/24
Water solubility (25 °C)	[mg/l]	Not water- soluble	Diethylhexyl phthalate, diisononyl phthalate	Mixable	Dimethylacet- amide, dimethylform- amide, N- Methylpyrroli- done	22/24
Octanol/water partition coeffi- cient log K _{ow}	Non- dimen- sional	-1.01	Dimethyl- formamide	11.59	Trioctyl trimellitate	23/24



5.4.2 Toxic properties

To classify the toxic properties of the substances of concern in capacitors, we have researched the characteristic values from animal experiments. The ranges are indicated in Table 43. There is considerably less data available on toxic properties than on chemical-physical parameters. Lower values mean higher toxicity (the substance is toxic at lower concentrations).

Table 43: Substance propertie	s with relevance for toxicity
-------------------------------	-------------------------------

Property	Unit	Mini- mum	Substance of concern with minimum value	Maxi- mum	Substance of concern with maximum value	Value known for number of sub- stances
LD ₅₀ oral, rat	[mg/kg]	317	Phenol	64,000	Diisodecyl phthalate	16/24
LC ₅₀ fish (96 h)	[mg/l]	0.31	Benzyltoluenes	10,500	Dimethylforma- mide	17/24
LC ₅₀ crustaceans (48 h)	[mg/l]	1.23	N-Methylpyrroli- done	14,400	Dimethylforma- mide	12/24
EC ₅₀ crustaceans (48 h)	[mg/l]	0.13	Diethylhexyl phthalate	12,800	Dimethylforma- mide	8/24
EC ₅₀ algae (72 h)	[mg/l]	0.4	Dibutyl phthalate	>1,000	Dimethylforma- mide	10/24

5.4.3 Biodegradability

Biodegradability was already taken into account for the classification of substances of concern. For that classification, we mostly had to rely on model values. Research in the existing REACH dossiers was carried out in an attempt to better substantiate and clarify this information. REACH dossiers on a dozen substances were available for examination. Eleven of these contained information on biodegradability. All information provided was consistent with the model statements already established as to whether or not the substance was biodegradable. For two substances the situation was not clear:

- Biphenyl (CAS No. 92-52-4) is described as biodegradable in the REACH dossier, but it is also considered a potential PBT substance (persistent, bioaccumulative, toxic), which is inconsistent with the dossier (ECHA, 2020).
- Naphthalene (CAS No. 91-20-3) is not easily biodegradable according to the risk assessment under REACH (European Commission, 2003). In the REACH registration dossier, however, it is described as biodegradable in water.

5.4.4 Bioaccumulation

The BCF of the substances of concern was researched to assess the bioaccumulation potential. The BCFs for all substances are model estimates. They are based on the log K_{ow} and are subject to a high degree of uncertainty. A high value means that the substance accumulates significantly in the fatty tissue of aquatic organisms. Such a substance has a high potential for bioaccumulation.



Table 44: Range of BCFs of the subst	tances of concern
--------------------------------------	-------------------

Property	Unit	Mini- mum	Substance of con- cern with mini- mum value	Maxi- mum	Substance of concern with maximum value	Value known for number of sub- stances
BCF	[l/kg wet mass]	3	Dimethylacetamide, dimethylformamide	4,778	2,6-Diisopropyl- naphthalene	22/24

None of the substances of concern falls into the category of "very bioaccumulative" substances under the REACH regulation. The two substances in Table 45 meet the classification as "bioaccumulative". It should be noted that both BCFs are based on an estimate using the octanol/water partition coefficients. These, in turn, were estimated from the chemical structure using the EPI Suite software tool from the US authority EPA. The values are therefore extremely uncertain and can only be interpreted as an indication of a possible potential for bioaccumulation of the two substances.

Table 45: Substances of concern in recycling which, according to the model values, are potentially bioaccumulative

Substance designation	CAS No.	BCF [I/kg wet]	REACH classification
2,2',5,5'-Tetramethylbiphenyl	3075-84-1	3,916	Bioaccumulative
2,6-DiisopropyInaphthalene	24157-81-1	4,778	Bioaccumulative

5.4.5 Substances presenting a significant risk to the aquatic environment

The six substances of concern in capacitors, identified as "priority substances" in the Water Framework Directive, are listed in Table 46.

Table 46: Substances of concern which are "priority substances" under the Water Framework Directive

Substance designation	CAS No.
1-Chloronaphthalene (chlorinated naphthalenes)	90-13-1
1-Methylnaphthalene	90-12-0
2-Methylnaphthalene	91-57-6
2,6-Diisopropylnaphthalene	24157-81-1
Diethylhexyl phthalate	117-81-7
Naphthalene	91-20-3

5.4.6 Degradation pathways in the environment

Degradation pathways in the environment were found for five substances in the Eawag database (Eawag, 2019). We list these substances and the degradation products in the first degradation step in Table 47. A further analysis of the degradation products was only possible in isolated cases, as most of the substances do not have a CAS No. or are not identified by one in the database. For this reason, it was not possible to research the substance properties. For the few existing CAS numbers, a substance search on the website of the ECHA produced hits for catechol, 4-hydroxybenzoate and phenyl phosphate. Of these, only catechol – or pyrocatechol – is classified as a substance of concern according to our definition. It is classified with the relevant H-



statements H341 "Suspected of causing genetic defects" and H350 "May cause cancer". Phenol itself is not classified as a carcinogen, which means that the degradation product is more harmful than the starting material.

Starting material	CAS No.	Degradation products after the first step	CAS No.
2-Methylnaphtha-	91-57-6	Naphthyl-2-methyl-succinate	
lene		cis-1,2-Dihydroxy-1,2-dihydro-7-methylnaphthalene	
		2-Hydroxy-methylnaphthalene	
Biphenyl	92-52-4	cis-2,3-Dihydro-2,3-dihydroxybiphenyl	34244-66-1
Dibutyl phthalate	84-74-2	Tert-butyl alcohol	
		Monobutyl phthalate	
Dimethylforma- mide	68-12-2	Dimethylamine	
Naphthalene	91-20-3	cis-1,2-Dihydroxy-1,2-dihydronaphthalene	
		2,3-Dihydroxynaphthalene	
Phenol	108-95-2	Catechol	120-80-9
		4-Hydroxybenzoate	99-96-7
		Phenyl phosphate	701-64-4

 Table 47: Known degradation products of substances of concern from capacitors

5.5 Proportion of capacitors containing PCB

5.5.1 Non-polarised cylindrical capacitors

5.5.1.1 Large household appliances

Large household appliances are an important source of non-polarised cylindrical capacitors. The proportion of capacitors containing PCBs is reported separately for the appliance categories from the sampling. In the last column, Table 49 also shows the totalled values from the first three columns for all large household appliances. These values apply to the collection category of the take-back system called household appliances.

	Washing ma- chines		-		ashers	Other		All large house- hold appliances	
Classification	Units	Per- centage	Units	Per- centage	Units	Per- centage	Units	Per- centage	
PCB-free	905	97%	795	99%	326	98%	2,026	98%	
PCBs suspected	27	2.9%	5	0.6%	3	0.9%	35	1.7%	
PCBs contained	5	0.5%	1	0.1%	4	1.2%	10	0.5%	
Total	937		801		333		2,071		

 Table 48:Occurrence of capacitors containing PCBs in large household appliances



Based on the sample size and the proportion in the sample, the range can be determined in which the true value will lie with a probability of 95 per cent. These confidence intervals were calculated for the results of the entire sample of large household appliances and are shown in Table 49 after the result as $\pm x$ per cent.

Table 49: Proportion of PCB-containing capacitors in large household appliances with confidence intervals

Classification	Units	Proportion ± confidence interval 95%
PCB-free	2,026	97.8% ±0.63%
PCBs suspected	35	1.7% ±0.56%
PCBs contained	10	0.5% ±0.30%
Total	2,073	

5.5.1.2 Refrigerators, air conditioners and freezers

After large household appliances, refrigerators, air conditioners and freezers are the second most important source of non-polarised cylindrical capacitors. The proportions of capacitors are shown in Table 50 according to PCB content. No capacitor clearly contained PCBs in the sample. Fifteen of them were suspected of containing PCBs after the classification using the list of capacitors (Arnet et al., 2011). All capacitors suspected of containing PCBs were examined in the laboratory to check their PCB content. No evidence of PCBs was found. All tested capacitors from refrigerators were thus free of PCBs.

Classification	Units	Percentage
PCB-free	410	100%
PCBs suspected	0	0%
PCBs contained	0	0%
Total	410	

Table 50: Occurrence of PCB-containing capacitors in refrigerators, air conditioners and freezers

5.5.1.3 Ballasts from fluorescent luminaires

The proportions of capacitors containing PCBs, capacitors suspected of containing PCBs and PCB-free capacitors are shown below in Table 51 for capacitors from ballasts. It is important to note that these proportions apply to the capacitors but not to the ballasts themselves. The majority of ballasts do not contain large capacitors. A large capacitor was only integrated into some ballasts for technical reasons.

Table 51: Occurrence of capacitors containing PCBs in ballasts

Classification	Units	Percentage
PCB-free	58	24%
PCBs suspected	50	21%
PCBs contained	130	55%
Total	238	



Based on the sample size and the proportion in the sample, the range can be determined in which the true value will lie with a probability of 95 per cent. These confidence intervals were calculated for the results of the capacitors from ballasts and are shown in Table 52 after the result as $\pm x$ per cent.

Table 52: Proportion of PCB-containing capacitors in ballasts with confidence interv	als
--	-----

Classification	Units	Proportion ± confidence interval 95%
PCB-free	58	24.4% ±5.5%
PCBs suspected	50	21.0% ±5.2%
PCBs contained	130	54.6% ±6.3%
Total	238	

If the sample was representative, this means that between 49 and 61 per cent of the capacitors from ballasts contain PCBs. The results are very similar to those from the luminaires study by (Gasser, 2009). It determined 60 per cent PCB-containing, 10 per cent PCB-suspected and 29 per cent PCB-free capacitors.

5.5.1.4 Small household appliances

As with large household appliances, the results for small household appliances are shown for the sampling in Table 52 per collected category, and the total values for small household appliances are shown in the last column.

	Small household ap- pliances with mo- tors		pliances with mo- hold appliances		Total small household appliances	
Classification	Units	Percentage	Units Percentage		Units	Percentage
PCB-free	73	87%	35	70%	108	81%
PCBs suspected	7	8%	2	4%	9	7%
PCBs contained	4	5%	13	26%	17	13%
Total	84		50		134	

Table 53: Occurrence of capacitors containing PCBs in small household appliances²

The calculation of the confidence interval is shown with a likelihood of 95 per cent for small household appliances in Table 54 after the results as $\pm x$ per cent.

Table 54: Proportion of PCB-containing capacitors in small household appliances with confidence intervals $^{\rm 2}$

Classification	Units	Proportion ± confidence interval 95%
PCB-free	108	80.6% ±6.7%
PCBs suspected	9	6.7% ±4.2%
PCBs contained	17	12.5% ±5.6%
Total	134	

² The results in this table are questionable and should not be cited



The capacitor collection from small household appliances is not beyond doubt. It must be assumed that capacitors from mobile luminaires are included in the sample. The result should be interpreted with caution and should not be cited. See also the discussion in chapter 6.5.1.5.

5.5.2 Electrolytic capacitors

Electrolytic capacitors are always free of PCBs. PCBs are not used as this would not be technically useful. PCBs act as insulators, but electrolytic capacitors require conductive liquids. In a customer order for a Swiss recycler, we analytically determined the PCB content of a sample of 11.4 kg electrolytic capacitors all smaller than 2.5 cm. This corresponds to an estimated number of approximately 5,400 units. The sample contained no PCBs as was expected (Savi, 2018).

5.5.3 Microwave capacitors

Microwave capacitors are generally deemed to be free of PCBs. The laboratory analyses from this study confirm that microwave capacitors do not contain PCBs (see also chapter 5.2.5).

5.6 **Proportion of capacitors with liquids**

5.6.1 **Proportion of dry non-polarised cylindrical capacitors**

During the examination, we tested numerous capacitors to see if they contain liquid substances. For the laboratory analysis, the capacitors were cut open and the liquid was poured out. All capacitors without liquid leakage were recorded. This evaluation involves non-polarised cylindrical capacitors. Electrolytic capacitors always contain an impregnated spacer film, meaning they are never dry. Microwave capacitors are always filled with liquid.

Table 55 shows the total number of dry capacitors by appliance category and their proportion in all non-polarised cylindrical capacitors. The identified proportion represents a minimum number. It was determined so that all models without liquid leakage were recorded in the preparation for analysis. With the total number of units of the corresponding models in the collection, it was possible to count back to the number of units in the whole sample. It was also found that all cut-open capacitors in white or coloured plastic housings were dry. Two examples of this type are shown in Figure 21. After this finding was confirmed for 19 units, all capacitors of this type were classified as dry and included in the total.

There are also numerous capacitors in aluminium housing which turned out to be dry once opened. These models were also considered in the total number of dry capacitors, whereby the results as per Table 55 were produced.

Motor start capacitors packaged in black plastic housings are another group. These were common in the refrigerator sample. These capacitors contain impregnated blotting paper. An excess of liquid was sometimes found in the housing. Examples for this housing shape are shown in Figure 22. Technically, these are electrolyte capacitors and not counted as dry capacitors.





Figure 21: Opened plastic capacitors without liquid substances

No.	Appliance category systems	Collection category	Total number in collection	Dry ca- pacitors [units]	Propor- tion of dry ca- pacitors
11a	Large household appli- ances	Washing machines	937	440	47%
11b		Dishwashers	801	344	43%
11d		Other	333	90	27%
12	Refrigerators	Refrigerators	410	126	31%
13	Ballasts from luminaires		238	0	0%
14a	Small household appli- ances	Microwaves	343	0	0%
14b		Appliances with mo- tors	280	42	15%
14c		Other	256	7	3%

Table 55: Proportion of dry capacitors in the non-polarised cylindrical capacitors



Figure 22: Motor start electrolytic capacitors in black plastic housings



5.6.2 Fluid leakage when disassembling capacitors for the analysis

The amount of liquid which leaked out from the samples was recorded for the analysis. The qualitative categories "a lot", "a few drops", "slightly damp" and "dry" were created for this purpose.

Non-polarised cylindrical capacitors were filled with liquids to very different extents. The open models yielded results according to Table 56.

Electrolytic capacitors were consistently slightly damp (67 units), only 2 units lost a few drops of liquid when opened. Microwave capacitors were all filled with a lot of liquid.

Table 56: Classification of liquid leakage during sampling of non-polarised cylindrical capacitors

Capacitor type	A lot	A few drops	Slightly damp	Dry
Non-polarised cylindrical capacitors	54	6	6	53

5.7 Mass fraction of liquids in capacitors

5.7.1 Mass fractions after total disassembly of electrolytic capacitor

The disassembly of an electrolytic capacitor measuring approximately 2 cm in length without external contact pins and with a diameter of approximately 1.5 cm resulted in masses according to Table 57. The mass of the blotting paper was determined immediately after opening the capacitor and again after a storage period of eight months. In the methodology chapter 4.4, the disassembly is illustrated with images.

Weighing	Mass [g]	Proportion [%]
Whole capacitor without contact pins	7.6	100%
Aluminium and plastic housing with bitumen seal	3	39%
Aluminium films with internal contacting	2.8	37%
Blotting paper without liquid	0.6	8%
Liquid in blotting paper	0.8	10.5%
Losses (difference between fractions and mass of the whole capacitor)	0.4	5%

Table 57: Masses from the disassembly of an electrolytic capacitor

5.7.2 Mass fraction of liquids in non-polarised cylindrical capacitors

Table 58 shows the results of the mass measurement of the liquid and solid components of capacitors. The first mass to be determined was the mass of the liquid which, after opening the capacitors, leaked out within a few minutes and was used for the laboratory sample. Then the drained liquid was weighed after a standing time of about four months. The penultimate column shows the mass of the solids after the drip-off time. The losses are likely to be mainly losses of liquid. These occur during sampling due to deposits on the tools used and afterwards due to evaporation during the dripoff time.



Capacitor No.	Quantity in sample	Mass of liquid in la- boratory sample [g]	Mass of drained liquid [g]	Mass of solids [g]	Loss [g]
311	3	23.5	23.1	305	2.9
109	4	21.7	8.1	168.1	1.9
126	3	27.6	8.1	183.5	2.9
90	6	12.5	21.1	301.7	0.3
95	6	12.5	23.6	255.5	8.4
Total	22	97.8	84.0	1,213.8	16.4

Table 58: Masses from the separation	of the capacitors into	liquid and solid components
Tuble co. macces nom me ceparater		

The analysis of the mass fractions produces the result in Table 59. The recovery rate was very good at 99 per cent. It is plausible to interpret the losses primarily as liquid losses. Thus, the losses can be added to the liquid. Since some liquid adhesion to the solids is unavoidable, rounding the results to a 5-per-cent accuracy is appropriate to the uncertainties of the survey method. The following mass distribution for non-polarised cylindrical capacitors can be derived from the data:

- 85 per cent solids
- 15 per cent liquids

Table 59: Distribution of liquids and solids in non-polarised cylindrical capacitors

	Mass [g]	Percentage
Liquids	182	13%
Solids	1,214	86%
Losses	16	1%

In order to get an idea of the variation, the mass fraction of the liquid was calculated separately per model. As the data in Table 60 show, the numbers are similar. For capacitor 90, separation was difficult because the liquid was very viscous (see also Table 20). The lower liquid content could therefore at least partly be due to insufficient separation of solids and liquid.

Capacitor No.	Liquid content	Solids content	Proportion of loss
311	13%	86%	1%
109	15%	84%	1%
126	16%	83%	1%
90	10%	90%	0%
95	12%	85%	3%
Massed average	13%	86%	1%

Table 60: Proportion of liquids, solids and losses per capacitor model

5.7.3 Mass fraction of liquids in microwave capacitors

The data in Table 61 show the masses of the liquids and solids after the separation of the microwave capacitors. Losses of mass are also indicated. The "Collected liquid" line became necessary because, during the outflow, 3.5 g of liquid got into the collecting container standing under the sampling container, which was also taken into account for the total mass. These liquid losses contribute to the loss calculation per



capacitor, but not to the loss across all capacitors. Therefore, the loss in the "Total" line does not correspond to the sum of the losses of the individual models.

Capacitor No.	Quantity in sample	Mass of whole capacitors [g]	Mass of liq- uid [g]	Mass of solids [g]	Loss [g]
614	1	182.1	7.9	173.7	0.5
624	1	156.8	14.5	141.8	0.5
629	1	143.4	12.8	129.7	0.9
631	1	180.8	22.7	158.6	-0.5
632	1	329.0	29	298.7	1.3
Collected liquid			3.5		
Total	5	992.1	90.4	902.5	-0.8

The analysis of the mass fractions produces the result in Table 62. The recovery rate was almost perfect at a rounded 100 per cent. Since complete liquid separation could not be achieved with the chosen procedure, rounding the liquid proportion to a 5-percent accuracy is appropriate to the uncertainties of the survey method. The following mass distribution for microwave capacitors can be derived from the data:

- 90 per cent solids
- 10 per cent liquids

	Mass [g]	Percentage
Liquids	90	9%
Solids	903	91%
Losses	3	0%

The proportion of liquid varied widely across the models, as shown by the data in Table 61. Capacitor 614 had significantly less liquid than the others. No explanation for this could be found. Capacitor 631 had a higher liquid content; a specific reason for this could not be identified.

Table 63: Proportion of liquids, solids and losses	per capacitor model
--	---------------------

Capacitor No.	Liquid content	Solids content	Proportion of loss
614	4%	95%	0.3%
624	9%	90%	0.3%
629	9%	90%	0.6%
631	13%	87%	-0.3%
632	9%	91%	0.4%
Average	9%	91%	-0.1%



5.8 Calculation of annual loads for capacitors and liquids

5.8.1 Calculation of annual loads for capacitors

From the mass flow data that SENS and Swico collect from the recyclers, the total quantity of capacitors removed from the appliances by the recyclers is known. We require the masses of the removed capacitors per appliance category to estimate the annual flows of substances from capacitors.

From a previous study, the mass fraction of capacitors in luminaires is known (Gasser, 2009). We multiply this key figure of 0.046 by the amount of luminaires processed according to mass flow data of 21 t. This results in just under 1 t of capacitors that come from luminaires. This quantity is first deducted from the reported total quantity of 214 t for 2017. We weight the reduced total quantity with the masses of the appliance categories "large household appliances", "refrigerators, air conditioners and freezers" and "IT and CE equipment". This results in quantities of capacitors for the three appliance categories "large household appliances", "refrigerators, air conditioners and freezers" and "IT and CE equipment". This results in quantities of capacitors for the three appliance categories "large household appliances", "refrigerators, air conditioners and freezers" and "IT and CE equipment (capacitors larger than 2.5 cm)" according to Table 64.

A test calculation can be made for the category of "IT and CE equipment" using the data from chapter 6.7. The mass fraction of all electrolytic capacitors in IT and CE equipment was determined to be 0.3 to 1.5 per cent. The mass fractions were determined for subcategories of "IT and CE equipment" and cannot be applied directly to "IT and CE equipment" as an overall category. However, the data show that a value of 0.5 per cent should be realistic. Given a flow of 45,982 t of appliances, this results in a capacitor flow of a rounded 230 t. We also know from the same analysis that about 50 per cent of the electrolytic capacitors in "IT and CE equipment" are larger than 2.5 cm. In relation to the annual flow, this would be around 115 t. This figure tallies very well with the 104 t calculated from the annual mass flow. This is to be expected, since the recyclers only have to separate the capacitors that are larger than 2.5 cm. This allows us to add the "IT and CE equipment" (capacitors smaller than 2.5 cm)" line to Table 64.

From the test data on the proportions of dry capacitors, as presented in chapter 5.6.1, it is possible to estimate how many of the annually removed capacitors are dry and how many contain liquids. For all IT and CE equipment, it is assumed that the removed capacitors are electrolytic capacitors which always contain liquids. In addition, we assume that the proportion of capacitors in the total mass is the same for all appliance categories, with the exception of luminaires. This gives us the forecast for dry and liquid-filled capacitors according to Table 64.

Appliance cate- gory	Proportion of dry ca- pacitors in the collec- tion	Processed appliance quantity in 2017 [t per year]	Capacitors weighted by category [t per year]	Total quan- tity of dry capaci- tors [t per year]	Total quan- tity of ca- pacitors with liquids [t per year]
Large household appliances	42%	29,071	66	28	37
Refrigerators, air conditioners and freezers	31%	19,426	44	14	30
Luminaires	0%	21	1	0	1

Table 64: Annual loads of capacitors by appliance category



Appliance cate- gory	Proportion of dry ca- pacitors in the collec- tion	Processed appliance quantity in 2017 [t per year]	Capacitors weighted by category [t per year]	Total quan- tity of dry capaci- tors [t per year]	Total quan- tity of ca- pacitors with liquids [t per year]
IT and CE equip- ment (capacitors larger than 2.5 cm)	0%	45,982	104	0	104
IT and CE equip- ment (capacitors smaller than 2.5 cm)	0%		104	0	104
All appliance cate- gories (capacitors larger than 2.5 cm)		94,500	214	42	172
All appliance cate- gories (all capacitors)			318	42	276

5.8.2 Estimate of annual PCB load

Using the known liquid proportion of 15 per cent in non-polarised cylindrical capacitors, the annual PCB load in the SENS take-back system can be calculated. The proportion of PCB-containing capacitors in large household appliances and the annual mass of the capacitors reported are also used for this purpose.

The proportion of capacitors containing or suspected of containing PCBs is multiplied by the annual load of capacitors in accordance with chapter 5.8.1 to obtain the annual load of capacitors containing or suspected of containing PCBs (Table 65). The quantity of capacitors can now be multiplied by 15 per cent to obtain the total load of PCBcontaining liquids per year.

A Dutch study (Groen, 2013) determined the PCB content in the liquid of non-polarised cylindrical capacitors. The PCB content in 10 PCB-containing capacitors was between 63 and 94 per cent. Another two capacitors were contaminated with PCBs and contained 76 mg/kg and 271 mg/kg, respectively.

For the calculation of the PCB loads, we assume as a conservative estimate that the capacitors contain pure PCB and equate the PCB load with the load of PCB-containing liquids. The annual PCB load from capacitors in the SENS system can thus be estimated at 300 to 350 kg per year (Table 65).

Appliance category systems	Annual load of capacitors ac- cording to mass flow data [kg per year]	Annual load of ca- pacitors contain- ing or suspected of containing PCBs [kg per year]	Annual PCB load [kg per year]
Large household appliances	65,000	1,425	214
Luminaires	960	722	108
Refrigerators	44,000	0	0
IT and CE equipment (capaci- tors > 2.5 cm)	104,000	0	0
Total	214,000	0	300–350

Table 65: Estimate of annual PCB load



The authors of the study PCBs in small capacitors from waste electrical and electronic equipment (Eugster et al., 2008) calculated annual PCB loads for Switzerland in 2006. At that time, the PCB load in large household appliances was estimated at 90 to 1,000 kg per year and in luminaires at 300 to 3,000 kg per year.

5.8.3 Annual load of substances of concern in WEEE

For the substances of concern determined through analysis, we know the approximate mass fractions from the laboratory analyses. The highest mass fraction found in the mixed sample was used for a flow estimate. We multiplied this by the annual amount of non-polarised capacitors with liquids or electrolytic capacitors, as we indicate in Table 64. To forecast the annual loads of substances from microwave capacitors, we assume an annual quantity for the microwave capacitors of 10 per cent of the non-polarised capacitors, since measurement data to this extent is missing. We multiply the annual quantity of non-polarised cylindrical capacitors from other appliances accordingly by 90 per cent. As mass fractions for the liquid in capacitors, 15 per cent were used for non-polarised cylindrical capacitors and 10 per cent for microwave capacitors. The mass fractions of the substances from electrolytic capacitors were multiplied by a factor of six with respect to the analysis result to obtain a mass fraction in the liquid. The results of the calculation are shown in Table 66.

Chemical designa- tion	CAS No.	Capacitor type occur- rence	Highest deter- mined mass fraction [mg/kg liquid]	Estimation of the annual load of substances of concern [kg per year]
1-Methylnaphthalene	90-12-0	Non-polar- ised cylindri- cal	5,000	46
1-Methoxy-2-nitro- benzene/2-nitroan- isole	91-23-6	E-cap	600	19
2-Methylnaphthalene	91-57-6	Non-polar- ised cylindri- cal	8,000	49
2,2',5,5'-Tetra- methylbiphenyl	3075-84-1	Microwave	800,000	541
Benzyltoluenes	27776-01-8	Non-polar- ised cylindri- cal, micro- wave	46,000	467
Di-p-tolyl-methane	4957-14-6	Microwave	5,000	3
Phenol	108-95-2	E-cap	300	6
Total				500-5,000 kg per year

Half of the calculated load comes from a single substance from microwave capacitors. This number is unreliable due to the unknown amount of microwave capacitors. Due to the necessary assumptions for the calculation of the annual flow of microwave capacitors, the liquid proportion in the coils of electrolytic capacitors and the uncertainty of the concentration measurement in laboratory analysis, the flow calculated here is

only to be understood as an order of magnitude. This results in an annual load of more than 500 to less than 5,000 kg per year.

5.9 Flow of the capacitor liquid in the recycling process

Modelling the mass flow of the liquids in the recycling process shows by way of example how the liquids are distributed among the fractions. The critical path is plastics recycling, which does not involve a thermal process that destroys the substances of concern. The figures for plastics recycling are shown in red in the two figures in this chapter. The liquid in the capacitors is abbreviated in the figures as "LQ".

It should be noted that the calculation is based on two conservative assumptions for electrolytic capacitors. On the one hand, the entire liquid from the broken capacitors is distributed among the fractions; on the other hand, the content of substances of concern in the liquid is set rather high at 5 per cent. However, this would not apply if the capacitors were largely microwave capacitors. For these, it is very likely that the liquid will be released completely in case of damage. The laboratory analysis also revealed a proportion of substances of concern of up to 80 per cent.

Figure 23 shows the modelling for an assumed breakage rate of 15 per cent. In this scenario, for every tonne of small household appliances that are processed, around 8 g of capacitor liquid enters the recycled plastics fraction. Based on the laboratory tests, a single-digit percentage of substances of concern can be assumed for the predominantly electrolytic capacitors. Using a conservatively estimated assumption of 5 per cent content of substances of concern in the liquid, less than half a gram of substances of concern per tonne of processed appliances would be transferred to the plastics fraction.



Treatment step	Manual dismantling	÷	Mechanical processing WEEE recycling		Plastics recycling
Input LQ in capacitors	477 g		381 g		17 g
Fractions created by treatment steps					
LQ in manually dismantled capacitors	96 g				
LQ in capacitors sorted out after shredder			324 g		
Liquid leaked to fractions from damaged ca	pacitors				
LQ on plastics to plastics recycling			17 g	\rightarrow	
LQ on cables			0.04 g		
LQ on printed circuit boards			0.03 g		
LQ on RESH/dust to municipal incineration			6 g		9 g
LQ on metals and motors			34 g		0.2 g
LQ on batteries and hazardous waste			0.1 g		
LQ in plastics granulate as secondary material					8 (
Liquid in final treatment					
LQ to high temperature incineration	96 g		324 g	_	
LQ to municipal incineration			6 g		9 g
LQ to metal smelting			34 g		0.2 ફ
LQ in plastics granulate as secondary mater	ial	5.A			8 (
Subst. of concern at a mass fraction of max	. ca. 5 % (no n	nicro	wave-cap.)		0.4 g

Figure 23: Flow estimation of liquids from PCB-free capacitors in WEEE recycling with a breakage rate of 15 per cent per tonne of input of household WEEE





A second calculation was made for a breakage rate of 30 per cent. The results of this calculation are shown in Figure 24. Now, slightly less than 1 g of substances of concern per tonne of input of electrical and electronic household appliances is transferred to the plastics fraction.

Treatment step	Manual dismantling	→	Mechanical processing WEEE recycling		Plastics recycling
Input LQ in capacitors	477 g		381 g		34 g
Fractions created by treatment steps					
LQ in manually dismantled capacitors	96 g				
LQ in capacitors sorted out after shredder			267 g		
Liquid leaked to fractions from damaged ca	pacitors				
LQ on plastics to plastics recycling			34 g	\rightarrow	
LQ on cables			0.09 g		
LQ on printed circuit boards			0.06 g		
LQ on RESH/dust to municipal incineration			13 g		17 (
LQ on metals and motors			67 g		0.3
LQ on batteries and hazardous waste			0.2 g		
LQ in plastics granulate as secondary material					16 (
Liquid in final treatment					
LQ to high temperature incineration	96 g		267 g		
LQ to municipal incineration			13 g		17 (
LQ to metal smelting			67 g		0.3
LQ in plastics granulate as secondary mater Subst. of concern at a mass fraction of max	A DESCRIPTION OF A DESC	nicr	owave-cap.)		16 (0.8 (

Figure 24: Flow estimation of liquids from PCB-free capacitors in WEEE recycling with a breakage rate of 30 per cent per tonne of input of household WEEE



In Figure 25, we show the results for modelling with a breakage rate of 40 per cent. Now about 20 grams of liquid per tonne input are transferred to the recycled plastics fraction. For the substances of concern, there is a transfer of more than 1 g per tonne of input.

Treatment step	Manual dismantling	→	Mechanical processing WEEE recycling		Plastics recycling
Input LQ in capacitors	477 g		381 g		45 g
Fractions created by treatment steps					
LQ in manually dismantled capacitors	96 g				
LQ in capacitors sorted out after shredder			229 g		
Liquid leaked to fractions from damaged ca	pacitors				
LQ on plastics to plastics recycling			45 g	\rightarrow	
LQ on cables			0.11 g		
LQ on printed circuit boards			0.08 g		
LQ on RESH/dust to municipal incineration			17 g		23 g
LQ on metals and motors			90 g		0.5 g
LQ on batteries and hazardous waste			0.3 g		
LQ in plastics granulate as secondary material					22 g
Liquid in final treatment	11				
LQ to high temperature incineration	96 g		229 g		
LQ to municipal incineration			17 g		23 g
LQ to metal smelting			90 g		0.5 g
LQ in plastics granulate as secondary mater	ial				22 g
Subst. of concern at a mass fraction of max.	. ca. 5 % (no n	nicro	owave-cap.)		1.1 g

Figure 25: Flow estimation of liquids from PCB-free capacitors in WEEE recycling with a breakage rate of 40 per cent per tonne of input of household WEEE



5.10 Collection result

5.10.1 Capacitors > 2.5 cm in one dimension

Table 67 shows how many capacitors larger than 2.5 cm in at least one dimension should be collected per appliance category and how many were actually collected by the commissioned facilities. Figure 26 shows an overview of the collected units.

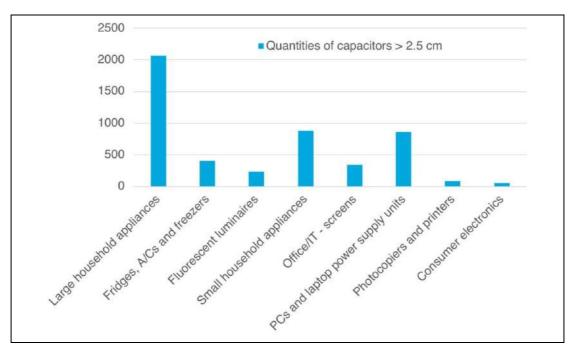


Figure 26: Collected capacitors > 2.5 cm per appliance category

For the individual categories, there were sometimes significant deviations between planning and results. This was to be expected. Collecting facilities were only able to collect capacitors for a limited time, relying on the delivered appliances. The quantities of capacitors collected reflect the mix of appliances that collecting facilities received during the sampling period. The collection result largely corresponds to the planning. In total, 6 per cent fewer capacitors were collected than planned, whereby the collection result for IT and CE equipment was just under a quarter below the planned level. However, around 11,000 smaller aluminium e-caps were also collected, as shown in the following chapter. The collection of large capacitors from photocopiers and audio electronics was particularly challenging. For the first category, the collection result was 83 per cent below and the second category was 89 per cent below the planned quantity. From desktop computers and power supplies, however, 73 per cent more capacitors were collected than planned. For screens, the collection result was 37 per cent above what was planned. Significantly more capacitors than planned were also collected from large household appliances, with collection levels 38 per cent above target in this sector. The collection of capacitors from ballasts was more difficult, with the result coming in at 41 per cent below target. The collection quantity was also below target for small household appliances, in this case by 27 per cent. Table 67 also shows the masses of the collected capacitors per appliance category. Capacitors were weighed per appliance category while determining the models.



Appliance category systems	Collection category	Planned number of capaci- tors > 2.5 cm [units]	Collected number of capacitors > 2.5 cm [units]	Mass of col- lected capaci- tors > 2.5 cm [kg]
Large household appli- ances	Washing machines	1,000	937	96.2
ances	Dishwashers	400	801	43.1
	Other	100	333	24.4
Refrigerators	Refrigerators	400	410	29.0
Ballasts from luminaires		400	238	26.9
Small household appliances	Microwaves	400	343	39.2
	Appliances with mo- tors	400	280	22.7
	Other	400	256	10.7
Office electronics, compu-	PC flat screens	250	24	0.280
ting, communica- tions/Swico 01	PC CRT screens		0	0.000
Office electronics, compu-	TV flat screens		210	2.689
ting, communica- tions/Swico 08	TV CRT screens		108	1.500
Office electronics, compu- ting, communica- tions/Swico 03	lectronics, compu- nmunica- Desktop computers 50	500	589	4.407
	Uninterruptible power supply (UPS)		0	0.000
	External power sup- ply units		274	3.161
Office electronics, compu- ting, communica-	Large-scale photo- copiers	500	46	0.515
tions/Swico 06	Multifunctional print- ers	-	38	0.597
Consumer electronics and cameras/Swico 10	Audio devices such as amplifiers, radios, compact systems	500	17	0.269
	Loudspeaker boxes with at least 2 loud- speakers		21	0.183
	Video players (VHS)		15	0.131
Total		5,250	4,940	305.9
Total SENS		3,500	3,598	292.2
Total Swico		1,750	1,342	13.7

Table 67: Comparison between collection planning and actually collected capacitors

5.10.2 Aluminium electrolytic capacitors smaller than 2.5 cm

All aluminium e-caps were removed from IT and CE equipment, regardless of their size. For the evaluations, the collected capacitors were then sorted into those with a dimension larger than 2.5 cm and smaller ones. For the smaller capacitors, the number of units and the mass per appliance category were determined. The collected capacitors smaller than 2.5 cm in all dimensions are documented in Table 68 below.



Appliance category sys- tems	Collection category	Total collected < 2.5 cm [units]	Mass of col- lected capacitors < 2.5 cm [kg]
Office electronics, compu- ting, communica- tions/Swico 01	PC flat screens	404	0.337
	PC CRT screens	0	0
Office electronics, compu- ting, communica- tions/Swico 08	TV flat screens	1,307	1.434
	TV CRT screens	1,438	0.959
Office electronics, compu- ting, communica- tions/Swico 03	Desktop computers including internal power supply units	5,979	4.729
	Uninterruptible power supply (UPS)	0	0
	External laptop power supply units	874	1.243
Office electronics, compu- ting, communica- tions/Swico 06	Large-scale photocopiers	35	0.052
	Multifunctional printers	417	0.380
Consumer electronics and cameras/Swico 10	Audio devices such as ampli- fiers, radios, compact sys- tems	345	0.176
	Loudspeaker boxes with at least 2 loudspeakers	9	0.014
	Video players (VHS)	645	0.277
Total		11,453	9.6

Table 68: Collection result of capacitors smaller than 2.5 cm

5.10.3 Comparison of capacitor quantities in all size classes

Based on the presented collection numbers, we created the evaluation according to Figure 27. It shows the numbers of different capacitor types per appliance category. Capacitors > 2.5 cm were divided into "Non-polarised cylindrical capacitors", "Electrolytic capacitors" and "Microwave capacitors". Capacitors < 2.5 cm were divided into "Electrolytic capacitors" and "Film/ceramic capacitors". The latter category refers to dry non-polarised capacitors that have been removed and collected along with the other types of capacitors by mistake rather than systematically.



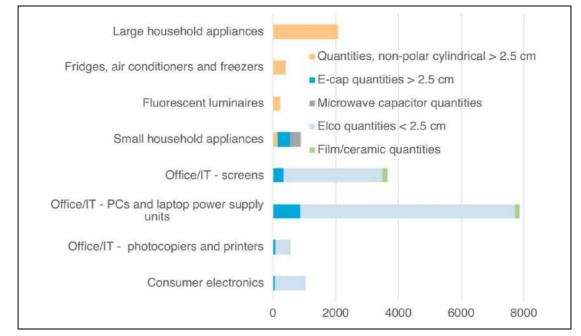


Figure 27: Numbers of collected capacitor classes per appliance category

5.10.4 Appliances

For IT and CE equipment, the collection facility recorded the number and mass of appliances from which the capacitors were taken. This data can be found in Table 69.

No.	Appliance category systems	Collection cate- gory	Number of disas- sembled appli- ances [units]	Mass of dis- assembled appliances [kg]
21a	Office electronics, computing, communications/Swico 01	PC flat screens	15	103
21b		PC CRT screens	0	0
22a	Office electronics, computing, communications/Swico 08	TV flat screens	29	547
22b		TV CRT screens	17	349
23a	Office electronics, computing, communications/Swico 03	Desktop computers including internal power supply units	133	804
23b		Uninterruptible power supply (UPS)	Approx. 20	Not deter- mined
23c		External laptop power supply units	219	63
24a	Office electronics, computing, communications/Swico 06	Large-scale photo- copiers	2	157
24b		Multifunctional print- ers	17	162
25a	Consumer electronics and cameras/Swico 10	Audio devices such as amplifiers, ra- dios, compact sys- tems	6	28

Table 69: Number and mass of	appliances from which	the canacitors were removed
Table 69: Number and mass of	appliances from which	the capacitors were removed



No.	Appliance category systems	Collection cate- gory	Number of disas- sembled appli- ances [units]	Mass of dis- assembled appliances [kg]
25b		Loudspeaker boxes with at least 2 loud- speakers	26	171
25c		Video players (VHS)	11	28
Total	(without UPS)		475	2,411



6 Discussion

6.1 Classification of liquids in capacitors

6.1.1 Substances of concern

Applying the selected classification from the previous chapter results in 19 substances of concern in capacitor liquids. This number also includes the group of PCBs. For PCB-free capacitors, there are thus 18 substances of concern that can be found in the capacitors which are currently being recycled. The list of these substances can be found in Table 70. A new addition compared to the table in the 2019 report is diethylhexyl phthalate. Biphenyl has been reclassified as a potential substance of concern compared to the 2019 report.

Chemical designa- tion	CAS No.	Substance of concern based on H- statements?	Easily biode- grada- ble?	CMR?	Substance of con- cern in re- cycling	Capacitor type occur- rence
1-Chloronaphthalene (chlorinated naphtha- lenes)	90-13-1	Yes	No	No	Yes	Non-polar- ised cylindri- cal
1-Methoxy-2-nitro- benzene/2-nitroan- isole	91-23-6	Yes	No	Yes	Yes	E-cap
1-Methylnaphthalene	90-12-0	Yes	No	No	Yes	Non-polar- ised cylindri- cal
2-methylnaphthalene	91-57-6	Yes	No	No	Yes	Non-polar- ised cylindri- cal
2,2',5,5'-Tetramethyl- biphenyl	3075-84- 1	Yes	No	No	Yes	Microwave
2,6-Diisopropylnaph- thalene	24157- 81-1	Yes	No	No	Yes	Microwave
Benzyltoluenes	27776- 01-8	Yes	No	No	Yes	Non-polar- ised cylindri- cal, micro- wave
Boric acid	11113- 50-1	Yes	No	Yes	Yes	E-cap
Butylated hydroxyani- sole	25013- 16-5	Yes	No	Yes	Yes	Non-polar- ised cylindri- cal
Di-p-tolyl-methane	4957-14- 6	Yes	No	No	Yes	Microwave
Dibutyl phthalate	84-74-2	Yes	Yes	Yes	Yes	Non-polar- ised cylindri- cal

Table 70: Substances of concern in capacitor liquids



Chemical designa- tion	CAS No.	Substance of concern based on H- statements?	Easily biode- grada- ble?	CMR?	Substance of con- cern in re- cycling	Capacitor type occur- rence
Diethylhexyl phthalate	117-81-7	Yes	Yes	Yes	Yes	Non-polar- ised cylindri- cal
Diisobutyl phthalate	84-69-5	Yes	Yes	Yes	Yes	Non-polar- ised cylindri- cal
Dimethylacetamide	127-19-5	Yes	Yes	Yes	Yes	E-cap
Dimethylformamide	68-12-2	Yes	Yes	Yes	Yes	E-cap
N-Methylpyrrolidone	872-50-4	Yes	Yes	Yes	Yes	E-cap
Naphthalene	91-20-3	Yes	No	Yes	Yes	Non-polar- ised cylindri- cal
Phenol	108-95-2	Yes	Yes	Yes	Yes	E-cap
Polychlorinated bi- phenyls	1336-36- 3	Yes	No	No	Yes	Containing PCBs

6.1.2 Potentially concerning substances

There are indications for the five substances in Table 71 that they could meet the criteria for substances of concern. The substances are classified with different Hstatements depending on the manufacturer and there is no harmonised classification at the European level. For both ammonium pentaborate and trioctyl trimellitate, some manufacturers declare H-statement 361 ("Suspected of damaging fertility or the unborn child"), but some manufacturers do not declare this H-statement. Diisodecyl phthalate and diisononyl phthalate are not permitted in items for children (Annex XVII of the REACH Regulation). In some cases, the manufacturers declare the H-statements 400, 410 or 411 for diisodecyl phthalate. One manufacturer declares H400 for disononyl phthalate. Some manufacturers do not declare any of the H-statements mentioned above. For diisononyl phthalate, the model estimate indicates ready biodegradability. However, due to the listing in Annex XVII of the REACH Regulation (European Parliament, 2006), the classification as a potential substance of concern remains. Compared to the first report, biphenyl is now listed as a potential substance of concern. In-depth research has shown that biphenyl is rapidly degradable in the environment. At the same time, however, it is being examined as a possible PBT substance in the REACH process, with the assessment being postponed (ECHA, 2013). Until new findings are available, biphenyl is therefore classified as a suspect substance in recycling. This means that the available information does not justify classification as a substance of concern in recycling. However, new developments should be followed closely for the assessment of biphenyl.





Chemical designation	CAS No.	Substance of concern based on H- statements	Easily biode- grada- ble?	CMR?	Sub- stance of concern in recy- cling	Capacitor type occur- rence
Ammonium pentaborate	12046-04-7	Suspected	-	Yes	Suspected	E-cap
Biphenyl	92-52-4	Yes	Yes	No	Suspected	Non-polar- ised cylindri- cal
Diisodecyl phthalate	26761-40-0	Suspected	No	No	Suspected	Microwaves
Diisononyl phthalate	28553-12-0	Suspected	Yes	No	Suspected	Microwaves
Trioctyl trimellitate	3319-31-1	Suspected	-	Yes	Suspected	Microwaves

Table 71: Potentially concerning sul	bstances in capacitor liquids
--------------------------------------	-------------------------------

6.1.3 Non-classifiable substances

It was not possible to classify the 13 substances in Table 72 found in capacitor liquids. No classification with H-statements was found for any of the substances listed.

Chemical designation	CAS No.	Substance of concern based on H-state- ments	Substance of concern in re- cycling	Capacitor type occur- rence
1,1-Bis(4- methylphenyl)ethane	530-45-0	Assessment not possible	Assessment not possible	Microwaves
1,1-Diphenylethane, dia- rylethene	612-00-0	Assessment not possible	Assessment not possible	Microwaves
1,1'-(1-Methylethyli- dene)bis(4-methylbenzene)	Unknown	Assessment not possible	Assessment not possible	Microwaves
1,2-Dimethyl-4-(phenylme- thyl)benzene	13540-56-2	Assessment not possible	Assessment not possible	Microwaves
1,2,3-Trimethyl-4-(1E)-1-pro- penyl-naphthalene	26137-53-1	Assessment not possible	Assessment not possible	Microwaves
1,3,5-Cycloheptatriene, 6- methyl-1-(6-methyl-1,3,5-cy- cloheptatrien-1-yl)-	Unknown	Assessment not possible	Assessment not possible	Microwaves
1,5,6,7-Tetramethyl-3-phe- nylbicyclo[3.2.0]hepta-2,6- dien	126584-00-7	Assessment not possible	Assessment not possible	Microwaves
2-Hydroxyethyl benzoate	94-33-7	Assessment not possible	Assessment not possible	E-cap
2,3,4,4a-Tetrahydro-1α,4aβ- dimethyl-9(1H)-phenantron	94571-08-1	Assessment not possible	Assessment not possible	Microwaves
4-Isopropylbiphenyl	7116-95-2	Assessment not possible	Assessment not possible	Microwaves
5-Ethyl-2-methyl-4,4-diphe- nyl-3,4-dihydro-2H-pyrrole (EMDP)	102177-18-4	Assessment not possible	Assessment not possible	Microwaves

Table 72: Substances in capacitor liquids which could not be classified



Chemical designation	CAS No.	Substance of concern based on H-state- ments	Substance of concern in re- cycling	Capacitor type occur- rence
13-Hexyloxacyclotridec-10- en-2-one	127062-51-5	Assessment not possible	Assessment not possible	Non-polar- ised cylindri- cal
Ethyl(1-phenylethyl)benzene	18908-70-8	Assessment not possible	Assessment not possible	Microwaves

6.1.4 Substances not of concern

Table 73 shows all liquid substances in capacitors which can be considered nort of concern based on the developed classification.

The examination of the registration dossiers of all non-CMR substances only led to information on degradation pathways in the environment for 1-dodecene (ECHA, 2017a) and biphenyl (ECHA, 2017b). Both substances are rapidly biodegradable according to this information. For biphenyl, this classification is in conflict with the fact that its persistent, bioaccumulative and toxic properties are currently being clarified. Biphenyl was therefore not classed as rapidly biodegradable in this study. The classification in the dossier for 1-dodecene can also be applied to 1-decene, meaning it can also be considered rapidly biodegradable. For 1-tetradecene and benzoic acid, the model estimation with EPI Suite (US EPA, 2012) showed that they are rapidly biodegradable. The same result was obtained for 1-decene and 1-dodecene. These four non-CMR substances are thus concerning or suspected with regard to their H-statements, but readily biodegradable. As a result, these substances should not be classified as substances of concern in recycling.

Chemical designation	CAS No.	Substance of concern based on H-state- ments	Easily biode- grada- ble?	CMR?	Substance of con- cern in re- cycling	Capacitor type oc- currence
1-Decene	872-05-9	Yes	Yes	No	No	Non-polar- ised cylin- drical
1-Dodecene	112-41-4	Yes	Yes	No	No	Non-polar- ised cylin- drical
1-Methyl-4-(phenylme- thyl)benzene	620-83-7	No	-	No	No	Microwave
1-Tetradecene	1120-36-1	Suspected	Yes	No	No	Non-polar- ised cylin- drical
1,1-Bis(3,4-dime- thylphenyl)ethane	1742-14-9	No	-	No	No	Microwave
1,2-Benzenedicarbox- ylic acid	88-99-3	No	-	No	No	E-cap
1,3-Benzenedicarbox- ylic acid	121-91-5	No	-	No	No	E-cap
2-Ethylhexanol	104-76-7	No	-	No	No	E-cap
2-Hydroxybenzoic acid, salicylic acid	69-72-7	No	-	No	No	E-cap

Table 73: Non-hazardous substances in o	capacitor liquids
---	-------------------



Chemical designation	CAS No.	Substance of concern based on H-state- ments	Easily biode- grada- ble?	CMR?	Substance of con- cern in re- cycling	Capacitor type oc- currence
2,2'-Dimethylbiphenyl	605-39-0	No	-	No	No	Microwave
2,4-Dihydroxybenzoic acid	89-86-1	No	-	No	No	E-cap
3-Nitroacetophenone	121-89-1	No	-	No	No	E-cap
4-Nitrobenzyl alcohol	619-73-8	No	-	No	No	E-cap
4-Nitrophenol	100-02-7	No	-	No	No	E-cap
Benzoic acid	65-85-0	Yes	Yes	No	No	E-cap
Benzyl alcohol	100-51-6	No	-	No	No	E-cap
Bis(2-ethylhexyl) adipate	103-23-1	No	-	No	No	Non-polar- ised cylin- drical
Bis(7- methyloctyl)phthalate	20548-62- 3	No	-	No	No	Microwave
Butyldiglycol	112-34-5	No	-	No	No	E-cap
Diethylamine	109-89-7	No	-	No	No	E-cap
Diethylene glycol	111-46-6	No	-	No	No	E-cap
Diethyl phthalate	84-66-2	No	-	No	No	Microwave
Dimethylbenzyl alcohol	617-94-7	No	-	No	No	E-cap
Dinonyl phthalate	84-76-4	No	-	No	No	Non-polar- ised cylin- drical
Ethylene glycol, ethane-1,2-diol, mo- noethylene glycol	107-21-1	No	-	No	No	E-cap
Polyethylene glycol	25322-68-3	No	-	No	No	E-cap
Castor oil	8001-79-4	No	-	No	No	Non-polar- ised cylin- drical
Soybean oil	None	No	-	No	No	Non-polar- ised cylin- drical
Triethylamine	121-44-8	No	_	No	No	E-cap
γ-Butyrolactone	96-48-0	No	_	No	No	E-cap
(Z)-4-decenal	21662-09- 9	No	-	No	No	Non-polar- ised cylin- drical



6.2 Substances of concern with conspicuous ecotoxicity properties

6.2.1 Conspicuous substances

The analysis of the substance properties identified a number of conspicuous substances which we consider to be of most concern in terms of ecotoxicity. The substances are the following:

- N-Methylpyrrolidone: Is fully miscible with water and at the same time the most toxic substance for crustaceans among the substances of concern in recycling. However, it also has the lowest ignition temperature of all substances of concern. This indicates that N-Methylpyrrolidone is easily destroyed in processes at elevated temperatures.
- Phenol: Is the most toxic to rats of all substances of concern. The degradation product catechol is carcinogenic. Phenol has the highest ignition temperature of all substances of concern. However, the boiling point and flash point are relatively low. The substance becomes gaseous at 182 °C and, at 80 °C, an ignitable gas mixture forms over the pure substance. Both these aspects rather suggest good destructibility in thermal processes.
- 2,2',5,5'-Tetramethylbiphenyl: The BCF estimated using modelling software (US EPA, 2012) gives an indication of the bioaccumulative nature of the substance. The concentration in microwave capacitors can be high; in laboratory analysis, it was determined to be 80 per cent. However, the analytical quality of the GCMS analysis was only moderate. It is therefore not entirely clear whether the substance has been determined correctly. In addition, hardly any substance properties are known, which makes it impossible to further assess the environmental behaviour.
- 2,6-Diisopropylnaphthalene: The BCF estimated using modelling software (US EPA, 2012) gives an indication of the bioaccumulative nature of the substance. Very few substance properties are known about the substance. 2,6-Diisopropylnaphthalene is a component in the mixture of isomers of diisopropylnaphthalenes (DIPN). It is technically used on a large scale as a solvent for dyes in carbonless paper (Wikipedia, 2020). This is an open application, which is far more critical than its use in capacitors.
- Benzyltoluenes, this mixture of p-, m- and o-benzyltoluene, are very toxic to aquatic organisms and degrade very slowly in the environment.
- Four substances belong to the group of naphthalenes (Table 74). These are very toxic to fish and are not rapidly biodegradable based on model estimates. Naphthalene (CAS No. 91-20-3) is also suspected of being carcinogenic.

The substances mentioned are described for each type of capacitor in the following chapters.

6.2.2 Non-polarised cylindrical capacitors

Particularly conspicuous in non-polarised cylindrical capacitors are the substances of concern with regard to their environmental impact according to Table 74.



Substance designation	CAS No.	Particularly critical property	Related parameters
Benzyltoluenes	27776-01-8	Toxicity to aquatic organisms	LC ₅₀ fish = 0.3 mg/l EC ₅₀ crustaceans = = 0.4 mg/l
		Not biodegradable	DT ₅₀ > 1 year
Naphthalenes		Toxicity to fish	
(naphthalene, 1-Chloronaphthalene, 1-Methylnaphthalene, 2-Methylnaphthalene)	91-20-3 90-13-1 90-12-0 91-57-6		$LC_{50} \text{ fish} = 2 \text{ mg/l}$ $LC_{50} \text{ fish} = 2.3 \text{ mg/l}$ $LC_{50} \text{ fish} = 9 \text{ mg/l}$ $LC_{50} \text{ fish} = 1.5 \text{ mg/l}$
		Not biodegradable	EPI Suite model
		Naphthalene only: carcinogenic	H351 Suspected of causing cancer

Table 74: Substances of concern in non-polarised cylindrical capacitors with particularly prob-
lematic properties

6.2.3 Microwave capacitors

In microwave capacitors, 2,2',5,5'-Tetramethylbiphenyl was identified as the main component. We consider the environmental impact of this substance and two others to be particularly critical (Table 75).

Table 75: Substances of concern in microwave capacitors with particularly problematic properties

Substance designation	CAS No.	Particularly critical prop- erty	Related parameters
2,2',5,5'-Tetramethylbi- phenyl	3075-84-1	Potentially bioaccumulative	BCF (model estimate) ≈ ≈ 3,900
		Not biodegradable	EPI Suite model
2,6-Diisopropylnaphtha- lene	24157-81-1	Potentially bioaccumulative	BCF (model estimate) ≈ ≈ 4,800
		Not biodegradable	EPI Suite model
Benzyltoluenes	27776-01-8	Toxicity to aquatic organ- isms	LC_{50} fish = 0.3 mg/l EC ₅₀ crustaceans = = 0.4 mg/l
		Not biodegradable	DT ₅₀ > 1 year

6.2.4 Electrolytic capacitors

Among the substances of concern, the properties of phenol and N-Methylpyrrolidone appear to be more problematic than those of the other substances, as shown in Table 76.

Table 76: Substances of concern in electrolytic capacitors with particularly problematic properties

Substance designation	CAS No.	Particularly critical property	Related parameters
N-Methylpyrrolidone	872-50-4	Toxicity to crustaceans	LC ₅₀ crustaceans = 1.2 mg/l
Phenol	108-95-2	Toxicity to mammals	LD ₅₀ oral, rat = 317 mg/kg
		Carcinogenic degradation product	Catechol, CAS No. 120-80-9



6.3 Behaviour of the substances of concern in the recycling process

6.3.1 Behaviour of the substances of concern in mechanical crushing

The significantly increased temperature in the shredder was taken into account for the assessment of the material behaviour in the shredder. However, it cannot be assumed that the workpieces are heated continuously. Metal parts on the belt downstream from the shredder are clearly heated. However, the temperature in the shredder is unlikely to exceed 100 °C by much. All substances of concern have boiling points above 100 °C. The ignition temperatures are well above 200 °C for all substances of concern. It can therefore be assumed that the substances pass through the shredding process essentially unchanged. At best, a partial transition of substances with boiling points below 200 °C into the gas phase is feasible.

6.3.2 Behaviour of the substances of concern in waste incineration plants

Moving grate incineration is the most widely used technology in municipal waste incineration plants. Burning temperatures range from 800 °C to 1,000 °C. All available ignition temperatures of the substances of concern were in the range of 265 °C to 595 °C. It can therefore be estimated that the substances of concern would burn off in the waste incineration plant. However, this does not say anything about whether the resulting gaseous secondary products can also be safely filtered out in a municipal waste incineration plant. The question also arises as to which solid residues would occur and how these should be assessed. We have consulted the municipal waste incineration plant of the upper Zurich region (KEZO) to answer these questions. The investigations established that, according to the current state of knowledge, the substances of concern can be incinerated in a waste incinerator without any problems if the following conditions are met (Böni, 2020):

- The substances of concern occur as impurities on combustible fractions.
- They are present on the contaminated fractions at a low concentration below the percentage range.

KEZO estimates that whole capacitors would not be destroyed in a waste incineration plant, but would be transferred to the slag more or less intact (Böni, 2020). Entire capacitors or fractions containing them cannot therefore be treated of in a waste incineration plant.

6.4 Liquid substances in PCB-free capacitors

6.4.1 Introduction

Substance lists of the known liquid substances in capacitors can be created using the results of the laboratory analyses and the literature research. These are presented separately below by capacitor type. The tables contain all substances which were analysed in the GCMS laboratory analysis to a with a very good correspondence to the substance library (also see chapter 5.2.1). Substances are taken over from the



LCMS analysis if their identity is confirmed or classified as likely. All substances considered to be guaranteed from the literature research are listed. The tables indicate in the penultimate column whether a substance was found in the GCMS or LCMS analysis of this study or if it is reliably mentioned in the literature. The last column also shows the classification as a substance of concern according to the evaluation scheme in chapter 5.1.

6.4.2 Non-polarised cylindrical capacitors

The substances in Table 77 were identified in PCB-free non-polarised cylindrical capacitors. Nine out of nineteen are substances of concern.

Chemical designation	CAS No.	How was it found?	Substance of concern?
1-Chloronaphthalene (chlorinated naphtha- lenes)	90-13-1	Literature	Yes
1-Decene	872-05-9	Literature	No
1-Dodecene	112-41-4	Literature	No
1-Methylnaphthalene	90-12-0	GCMS analysis and literature	Yes
1-Tetradecene	1120-36-1	Literature	No
2-methylnaphthalene	91-57-6	GCMS analysis and literature	Yes
13-Hexyloxacyclotridec-10-en-2-one	127062-51-5	GCMS analysis	No
Benzyltoluenes (p- and m-)	27776-01-8	GCMS analysis	Yes
Biphenyl	92-52-4	Literature	Suspected
Bis(2-ethylhexyl)adipate	103-23-1	GCMS analysis	No
Butylated hydroxyanisole	25013-16-5	Literature	Yes
Dibutyl phthalate	84-74-2	Literature	Yes
Diethylhexyl phthalate	117-81-7	GCMS analysis and literature	Yes
Diisobutyl phthalate	84-69-5	Literature	Yes
Dinonyl phthalate	84-76-4	GCMS analysis	No
Naphthalene	91-20-3	Literature	Yes
Castor oil	8001-79-4	Literature	No
Soybean oil	None	Literature	No
(Z)-4-decenal	21662-09-9	GCMS analysis	No

Table 77: Known substances in non-polarised cylindrical capacitors

6.4.3 Electrolytic capacitors

In addition to the substances listed in Table 78, it has emerged from the laboratory analyses that boron-containing compounds are also found. The boron content in the samples was between 0.5 and 2.5 g/kg with regard to the coil mass. Furthermore, boric acid is described as a substance in aluminium e-caps multiple times within the literature.

S 2 Recycling



Chemical designation	CAS No.	How was it found?	Substance of concern?
1-Methoxy-2-nitrobenzene or isomer	91-23-6	GCMS analysis	Yes
1,2-Benzenedicarboxylic acid	88-99-3	Literature	No
1,3-Benzenedicarboxylic acid	121-91-5	Literature	No
2-Ethylhexanol or similar compound	104-76-7	GCMS analysis	No
2-Hydroxybenzoic acid, salicylic acid	69-72-7	Literature	No
2-Hydroxyethyl benzoate	94-33-7	GCMS analysis	Suspected
2,4-Dihydroxybenzoic acid	89-86-1	Literature	No
3-Nitroacetophenone/m-nitroacetophenone	121-89-1	GCMS analysis	No
4-Nitrobenzyl alcohol or isomer	619-73-8	GCMS analysis	No
4-Nitrophenol	100-02-7	GCMS analysis	No
Ammonium pentaborate	12046-04-7	Literature	Suspected
Benzoic acid	65-85-0	GCMS analysis	No
Benzyl alcohol	100-51-6	GCMS analysis and literature	No
Boric acid	11113-50-1	Literature (and bo- ron analysis)	Yes
Butyldiglycol or isomer	112-34-5	GCMS analysis	No
Diethylamine	109-89-7	LCMS analysis and literature	No
Diethylene glycol	111-46-6	GCMS analysis	No
Dimethylacetamide	127-19-5	LCMS analysis and literature	Yes
Dimethylbenzyl alcohol	617-94-7	Literature (and moderate consistency with GCMS analysis)	No
Dimethylformamide	68-12-2	LCMS analysis and literature	Yes
Ethylene glycol, ethane-1,2-diol, monoeth- ylene glycol	107-21-1	Literature	No
N-Methylpyrrolidone	872-50-4	Literature	Yes
Phenol	108-95-2	GCMS analysis	Yes
Polyethylene glycol	25322-68-3	LCMS analysis and literature	No
Triethylamine	121-44-8	LCMS analysis and literature	No
γ-Butyrolactone	96-48-0	GCMS analysis and literature	No

6.4.4 Microwave capacitors

The analysis results of the microwave capacitors show numerous biaryls, diarylalkanes or arylalkanes (Table 79). These substances are described in little detail in the literature. For many of the observed substances, compounds with similar absorption spectra could also be present in the GCMS analysis. The consistency between the measured spectra and the spectra in the substance library is often only moderate. Applying the rule that only substances with very good consistency are classified as





known from the analysis would lead to very few substances, which were also measured in fairly low mass fractions. The substances with very good consistency are benzyltoluenes, ethyl(1-phenylethyl)benzene and 1,1-diphenylethane. All major components would be left out of the list. Since it is reliably evidenced that the analysed or similar compounds from the mentioned substance groups are present, the substances with moderate consistency are included in the list of known compounds for microwave capacitors.

For some of the substances found, a classification was not possible because no information on the toxicity of the substance could be found.

Chemical designation	CAS No.	How was it found?	Substance of concern?
1-Methyl-4-(phenylmethyl)benzene	620-83-7	Literature	No
1,1-Bis(3,4-dimethylphenyl)ethane	1742-14-9	Literature	No
1,1-Bis(4-methylphenyl)ethane	530-45-0	Literature	No, observe
1,1-Diphenylethane, diarylethene	612-00-0	GCMS analysis and literature	Assessment not possible
1,1'-(1-Methylethylidene)bis(4-methylbenzene) or similar compound	N/A	GCMS analysis	Assessment not possible
1,2-Dimethyl-4-(phenylmethyl)benzene	13540-56-2	Literature	Assessment not possible
1,2,3-Trimethyl-4-(1E)-1-propenyl-naphthalene or similar compound	26137-53-1	GCMS analysis	Assessment not possible
1,3,5-Cycloheptatriene, 6-methyl-1-(6-methyl- 1,3,5-cycloheptatrien-1-yl)- or similar compound	N/A	GCMS analysis	Assessment not possible
1,5,6,7-Tetramethyl-3-phenylbicyclo[3.2.0]hepta- 2,6-dien or similar compound	126584-00-7	GCMS analysis	Assessment not possible
2,2'-Dimethylbiphenyl	605-39-0	Literature	No
2,2',5,5'-Tetramethylbiphenyl or similar compound	3075-84-1	GCMS analysis	Yes
2,3,4,4a-Tetrahydro-1α,4aβ-dimethyl-9(1H)-phen- antron or similar compound	94571-08-1	GCMS analysis	Assessment not possible
2,6-Diisopropylnaphthalene	24157-81-1	Literature	Yes
4-Isopropylbiphenyl	7116-95-2	Literature	No, observe
5-Ethyl-2-methyl-4,4-diphenyl-3,4-dihydro-2H- pyrrole (EMDP) or similar compound	102177-18-4	GCMS analysis	Assessment not possible
Benzyltoluenes (p-, m-, o-)	27776-01-8	GCMS analysis	Yes
Bis(7-methyloctyl)phthalate	20548-62-3	Literature	No
Di-p-tolyl-methane or isomer	4957-14-6	GCMS analysis	Yes
Diethyl phthalate	84-66-2	Literature	No
Diisodecyl phthalate	26761-40-0	Literature	Suspected
Diisononyl phthalate	68515-48-0	Literature	No
Ethyl(1-phenylethyl)benzene	18908-70-8	GCMS analysis	Assessment not possible
Trioctyl trimellitate	3319-31-1	Literature	Suspected

Table 79: Known substances in microwave capacitors



6.4.5 Assessment of the results of the analysis

All GCMS and LCMS analyses, with the exception of microwave capacitors, failed to determine the main components. The main components do not show up in gas chromatography. One of the reasons for this could be substances with a high boiling point. The highly viscous liquids obtained during sampling indicate that they contain many low-volatile substances. It is known for vegetable oils that the main components do not appear in the GCMS analysis (Maier, 2018).

6.5 Proportion of capacitors containing PCB

6.5.1.1 Overview

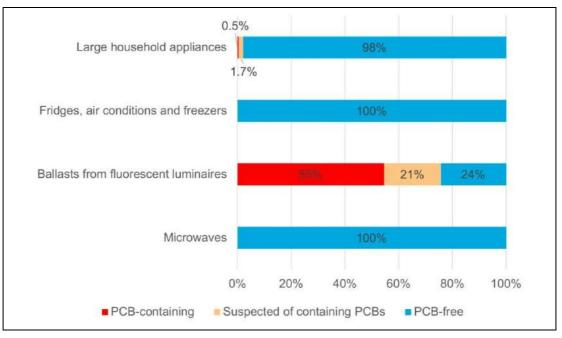


Figure 28: Proportions of PCB-containing capacitors within appliance categories in units

The question of what proportion of capacitors contains PCBs only relates to household appliances, refrigerators, ballasts from luminaires and tools. These are the field of application of non-polarised cylindrical capacitors, which are filled with PCBs as a dielectric. Figure 28 shows an overview of the results; the results are discussed per appliance category below. The orange columns show the proportions of capacitors suspected of containing PCBs. These are the capacitors which could not be classified as PCB-free or containing PCBs. They are capacitors which could contain PCBs due to their age but are not listed in the capacitor list (Arnet et al., 2011) and their PCB content was not determined in a laboratory analysis. The reported proportions of PCBfree capacitors should be seen as minimum values. In a best-case scenario – whereby all capacitors classified as being suspected of containing PCBs are actually PCB-free – the proportion of PCB-free capacitors would be 99.5 per cent for large household appliances and 45 per cent for fluorescent luminaires. The annual PCB load for Switzerland resulting from these figures is estimated in chapter 5.8.2.



6.5.1.2 Large household appliances

Very few large household appliances still contain capacitors which can be unambiguously classified as containing PCBs via the capacitor list (Arnet et al., 2011). There were many models in the sample that could contain PCBs due to their age, but are not listed in the capacitor list. Some of these capacitors were analysed in the laboratory to check their PCB content. All of the analysed capacitors have been free of PCB. This leaves 1.7 per cent of capacitors which must be classified as suspected of containing PCBs due to their age.

6.5.1.3 Refrigerators, air conditioners and freezers

All classified or analysed capacitors in refrigerators, air conditioners and freezers are free of PCBs. After the classification with the aid of the capacitor list, we analysed the PCB content of all of the capacitors suspected to contain PCBs. All of them have been free of PCB.

6.5.1.4 Ballasts from fluorescent luminaires

Capacitors in ballasts still often contain PCBs. This is undoubtedly due the old age of fluorescent luminaires when they are sent to be recycled. The representativeness of the sample is low because most of the evaluated capacitors come from a recycler that has obtained these through very few deliveries. A second commissioned recycler was not technically able to remove the capacitors which are completely surrounded by the metal housing from the ballasts. The models of these capacitors could thus not be determined.

The result corresponds well with the earlier analysis of capacitors from luminaires in Switzerland (Gasser, 2009). Despite the lack of sample representativeness, it becomes clear that the proportion of ballasts containing capacitors with PCBs is still significant. It is important for disposal that all capacitors are removed from ballasts prior to mechanical crushing, and that these are disposed of as hazardous waste.

6.5.1.5 Small household appliances

Among the capacitors collected were models typically used in ballasts. It could not be clarified whether these really came from small household appliances and not, for example, from mobile luminaires. The proportion of PCB-containing capacitors in the sampling category of "Other small household appliances" of 26 per cent appears to be implausibly high. Even the significantly higher value of 5 per cent in the "small household appliances with motors" compared to the value for large household appliances is not very plausible. Due to the lack of cooperation of a recycler who mainly processes this equipment category, the collection for this appliance category could not be carried out in a disassembly facility with a high delivery rate of small household appliances. Instead, it was carried out at a facility that does not typically disassemble these appliances. For a reliable statement about the proportion of PCB-containing capacitors in small household appliances, the collection would have to be repeated by a facility that can ensure a correct selection of the appliances.



6.6 Average masses

6.6.1 Non-polarised cylindrical capacitors

The average masses of the capacitors were calculated by weighing the capacitors during the classification of the models and the simultaneous quantity determination. All results are listed in Table 80. For large household appliances, the mean masses of the subcategories and the capacitor average from large household appliances are shown as a total.

Table 80: Average masses of non-polarised cylindrical capacitors by appliance category

Appliance category	Average masses of non-polarised cylindrical capacitors > 2.5 cm
Dishwashers	53.8 g
Washing machines	102.6 g
Other large household appliances	73.3 g
Large household appliances	79.0 g
Refrigerators	70.7 g
Luminaires	112.8 g

6.6.2 Electrolytic capacitors

The average masses of the electrolytic capacitors according to Table 81 were acquired from the data of the quantity and mass evaluation. The quantities and masses were determined for electrolytic capacitors with a dimension larger than 2.5 cm and for those with all dimensions smaller than 2.5 cm. The lines in bold show the mean values of the appliance categories set in regular font style above.

Table 81: Average masses of electrolytic capacitors by appliance category	У
······································	,

Appliance category	Average masses e-caps > 2.5 cm	Average masses e-caps < 2.5 cm
Small household appliances with motors	33.8 g	-
Other small household appliances	26.7 g	-
Small household appliances	30.2 g	-
PC flat screens	11.7 g	0.8 g
TV flat screens	12.8 g	1.1 g
CRT TV	13.9 g	0.7 g
Office/IT – screens	13.1 g	0.9 g
Desktop PCs	7.5 g	0.8 g
Laptop power supply units	11.5 g	1.4 g
Office/IT – PCs and laptop power supply units	8.8 g	0.9 g
Photocopiers	11.2 g	1.5 g
Multifunctional printers	15.7 g	0.9 g
Office/IT – photocopiers and printers	13.2 g	1.0 g
Audio devices	15.8 g	0.5 g
Loudspeakers	8.7 g	1.6 g
Video	8.7 g	0.4 g
Consumer electronics	11.0 g	0.5 g



6.6.3 Microwave capacitors

The average masses of the microwave capacitors were determined by weighing the collected capacitors and are shown in Table 82.

Table 82: Average masses of microwave capacitors by appliance category

Appliance category	Average mass of microwave capacitors
Microwaves	118.1 g

6.6.4 Appliances

The average masses of the appliances could be determined for the IT and CE equipment from the test data. These are listed in Table 83. The quantities were very low for the appliance categories "Large-scale photocopiers" and "Amplifiers, radios, compact systems". A meaningful average mass therefore cannot be specified for these appliance categories. These appliance categories are not included in Table 83.

No.	Appliance category sys- tems	Collection category	Number of disassembled appliances [units]	Average mass of appliances [kg]
21a	Office electronics, computing, communications/Swico 01	PC flat screens	15	6.9
22a	Office electronics, computing, communications/Swico 08	TV flat screens	29	18.9
22b		TV CRT screens	17	20.5
23a	Office electronics, computing, communications/Swico 03	Desktop computers including power sup- ply units	133	6.0
23c		External laptop power supply units	219	0.286
24b	Office electronics, computing, communications/Swico 06	Multifunctional print- ers	17	9.5
25b	Consumer electronics and cameras/Swico 10	Loudspeaker boxes with at least 2 loud- speakers	26	6.6
25c		Video players (VHS)	11	2.5

Table 83: Number and mass of appliances from which the capacitors were removed

6.7 Mass evaluation of electrolytic capacitors in appliances

6.7.1 Introduction

The masses of all included aluminium e-caps were determined for IT and CE appliances. Together with the masses of the appliances, the mass fraction of electrolytic capacitors in relation to the appliances can be determined. However, the appliance numbers in certain categories were very low. The mass evaluations are limited to





collection categories with more than 10 disassembled appliances. For smaller appliance numbers, the evaluation would be too dependent on the individual appliances and could no longer be interpreted as a general statement about the mass fractions. The appliance category of the loudspeakers is also excluded from the evaluations since according to the authors' guidelines, only loudspeakers with several boxes were disassembled which contained capacitors > 2.5 cm. Determining the mass fraction in the appliances or the ratio between large and small capacitors is therefore generally not useful for the group of loudspeakers with the data available.

6.7.2 Mass fractions of electrolytic capacitors in the appliance mass

The mass fractions of the capacitors are found through the mass of the collected capacitors of an appliance category divided by the mass of all appliances of that category. The results are outlined in Table 84. The results show that the proportion of aluminium e-caps for most appliance categories lies between 0.6 and 1.1 per cent. The capacitor mass was a larger proportion of 7 per cent only in laptop supply units. For video players, the proportion of 1.5 per cent is only marginally higher than in the majority of appliance categories. The mass fractions of the aluminium e-caps with a length of over 2.5 cm in at least one dimension are shown in the last column. This is a subset of the information in the penultimate column.

Appliance category	Mass fraction of e-caps of all sizes in appliances	Mass fraction of e-caps > 2.5 cm in appliances
PC flat screens	0.6%	0.3%
TV flat screens	0.8%	0.5%
CRT TV	0.7%	0.4%
Desktop PCs	1.1%	0.5%
Laptop power supply units	7.0%	5.0%
Multifunctional printers	0.6%	0.4%
Video	1.5%	0.5%

Table 84: Mass fractions of electrolytic capacitors in the appliance mass

6.7.3 Ratio between large and small electrolytic capacitors in the appliances

For aluminium e-caps, the mass fractions in the appliances can be determined between capacitors larger than 2.5 cm in one dimension and those smaller than 2.5 cm in all dimensions. This evaluation is shown in Figure 29.



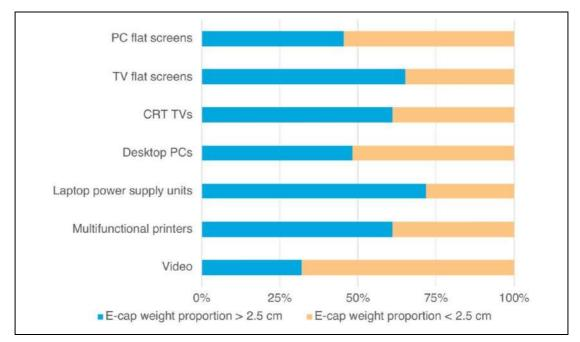


Figure 29: Mass fractions of electrolytic capacitors in the appliances

It is apparent that electrolytic capacitors larger than 2.5 cm make up around half of the total mass of the included capacitors. Their proportion in laptop power supply units is significantly greater than 50 per cent. Large electrolytic capacitors contribute significantly less than 50 per cent of the total mass only in video players.

The size criterion was introduced to sort out the relevant proportion of capacitors in appliances at an economically justifiable expense. If all capacitors were removed, this would likely lead to a much greater expense in the disassembly of the appliances. The ratio between large and small electrolytic capacitors is therefore evaluated in Figure 30 with reference to the unit quantities.

The evaluation by unit quantities shows that the aluminium e-caps < 2.5 cm make up 80 per cent or more of all capacitors. It is only in laptop power supply units that the large aluminium e-caps make up little more than 20 per cent of the total figure. Current technical regulations (SENS et al., 2012) require all aluminium e-caps with a dimension larger than 2.5 cm to be removed. With a removal of around 20 per cent of the total mass of the aluminium e-caps and thus the pollutants contained within them.



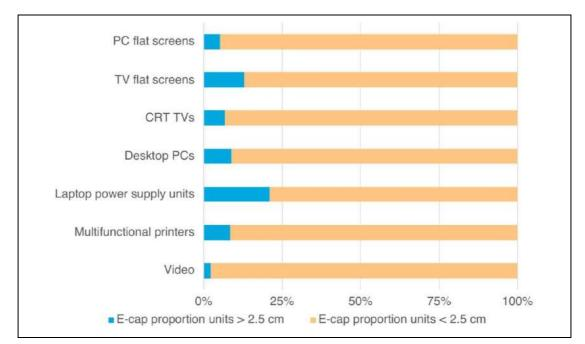


Figure 30: Proportions of electrolytic capacitors in the appliances by units

6.8 Additional interpretation of the analysis results

6.8.1 PCB contents in the mixed samples of PCB-free capacitors

As expected, the mixed samples were PCB-free with the exception of the mixed sample from the small household appliances. The PCB content of this sample was determined to be 38 mg/kg. An analysis error was ruled out following a consultation with the laboratory manager (Maier, 2018). The accuracy of the result this close to the determination limit is ±30 per cent as estimated by the laboratory manager. The mixed sample of SENS small appliance capacitors was obtained from 13 capacitors. Assuming that one capacitor in the sample contained PCBs, the PCB mass fraction in the liquid of this capacitor would be about 500 mg/kg. It is known from the literature (Arnet et al., 2011) that some manufacturers used PCB-contaminated oils while transitioning to PCB-free capacitors, but still declared these capacitors as PCB-free. The measured PCB content in the mixed sample of 38 mg/kg could be explained by one capacitor containing a PCB-contaminated oil.

6.8.2 Elemental analyses for tungsten and boron

The elemental analyses for tungsten and boron show that boron is present in the capacitors. The mass fraction was determined in the water-soluble phase. Metals from the matrix of capacitor coils dissolving due to the water extraction has been eliminated as a possibility. It is likely that boron is present as a dissolved element in electrolytic capacitors. Unfortunately, a comprehensive analysis of the LCMS data, including boron as a target element, did not lead to any findings about possible boron-containing substances.



6.8.3 Comparison with microwave samples

A comparison of the analysis results for the capacitors of the manufacturer BiCai with the capacitors of other manufacturers shows some similarities and some deviations in the analysed substances. See Table 85 for comparison. The substances are sorted by the highest mass fraction in one of the two samples. It is apparent that the tetramethylbiphenyls are the main components in the mixtures of all manufacturers. These are biaryls with two methyl groups per ring. However, the diarylalkanes, which are sometimes declared on the microwave capacitors, occur in smaller mass fractions. It can be assumed that the manufacturers do not distinguish between biarylalkanes and diarylalkanes in the declaration.

Substance	CAS No.	Mass fraction MW BiCai [mg/kg]	Mass fraction MW various manufactur- ers [mg/kg]
2,2',5,5'-Tetramethylbiphenyl or similar com- pound	3075-84-1	800,000	800,000
1,3,5-Cycloheptatriene, 6-methyl-1-(6-methyl- 1,3,5-cycloheptatrien-1-yl)- or similar compound	N/A		200,000
Benzyltoluenes (p-, m-, o-)	713-36-0		46,000
1,2,3-Trimethyl-4-(1E)-1-propenyl-naphthalene or isomer	26137-53-1	6,000	30,000
5-Ethyl-2-methyl-4,4-diphenyl-3,4-dihydro-2H- pyrrole (EMDP) or similar compound	102177-18-4	5,000	30,000
1,5,6,7-Tetramethyl-3-phenylbicyclo[3.2.0]hepta- 2,6-dien or similar compound	126584-00-7	20,000	
1,1'-(1-Methylethylidene)bis(4-methylbenzene) or similar compound	N/A	15,000	
Ethyl(1-phenylethyl)benzene	18908-70-8	10,000	10,000
1,1-Diphenylethane	612-00-0		7,000
Di-p-tolyl-methane or isomer	4957-14-6	5,000	
2,3,4,4a-Tetrahydro-1α,4aβ-dimethyl-9(1H)- phenantron or similar compound	94571-08-1		4,000

Table 85: Comparative presentation of analysis results for microwave capacitors



7 Findings

7.1 New findings from this study

As far as we are aware, we are presenting the most comprehensive study to date on the liquids in PCB-free capacitors from the return of WEEE. This study combines literature references with our own laboratory analyses to obtain the most comprehensive picture possible of common liquids. The sampling for this study was exceptionally extensive. A total of nearly 5,000 capacitors from all appliance categories of WEEE in the take-back systems in Switzerland were collected and classified.

To the best of our knowledge, the mass of all aluminium electrolytic capacitors in WEEE from the sectors of IT and consumer electronics was recorded for the first time. We also recorded the appliance mass of the collected appliances. With this information, we were able to determine the proportion of electrolytic capacitors in the total mass of the appliances.

The mass fractions of liquids in capacitors was determined on the basis of small random samples. We also had access to the data from the mass flow analysis at the WEEE recyclers in Switzerland. This made it possible to determine the flows of substances of concern and PCBs in the capacitors of WEEE.

The chemical behaviour, in particular the stability of the substances of concern found, was researched in the literature. Recommendations for the handling of the substances of concern in recycling were derived from this. Further clarifications are necessary to arrive at final statements which can also be used for technical specifications.

7.2 Plastics in recycling as a critical path

Environmentally friendly disposal of the substances of concern from capacitors – with the exception of PCBs – is ensured for all fractions that go into a waste incineration plant with flue gas cleaning if the substances were released from the capacitors in small quantities. A prerequisite for this is the sorting of the undamaged capacitors into a separate fraction in the recycling process. Entire capacitors cannot be incinerated in a waste incineration plant, which also means that the substances of concern would not be destroyed.

Given the similarly high temperatures in metal recycling, the assessment for waste incineration can also be applied to metal recycling. The substances of concern are therefore not a problem even in metal fractions that enter a smelter as long as they are adhesions in low concentrations. This requires a flue gas cleaning system that meets the European standard (European Parliament, 2010).

If fractions are treated in a recycling process at low temperatures, adhering substances of concern can be transferred to the secondary products. For the recycling practice, this means above all that it must be ensured that the substances of concern cannot enter recycled plastics in significant concentrations. To ensure this, microwave capacitors must be removed before mechanical processing, as they can contain substances of concern in very high concentrations of up to 80 per cent. In addition, the





liquid from microwave capacitors leaks immediately and practically completely as soon as the casing is damaged in the recycling process.

Concerning electrolytic capacitors, model calculations on liquid distribution using real process data show that significant amounts of substances of concern could be transferred to secondary products under the following conditions:

- Most electrolytic capacitors are not stripped manually prior to mechanical crushing.
- In mechanical processing, very high breakage rates occur with the liquids being released.

The supplementary technical regulations of SENS and Swico regarding EN 50625 (SENS et al., 2019) define limit values in relation to the input fraction for monitoring the removal of hazardous substances. For PCBs, this limit value is 1 g per tonne. If this limit value is applied similarly to the load of substances of concern, the model calculations (see chapter 5.8.2) indicate a permissible breakage rate of around 30 per cent in the shredding process.

According to the findings of this study, the following measures can be taken to ensure that the substances of concern are not discharged in relevant quantities into secondary fractions for small electrical household appliances:

- Capacitors containing or suspected of containing PCBs must be removed before mechanical processing of the appliances.
- Microwave capacitors must be removed before mechanical processing of the appliances.
- Not more than 30 per cent of the capacitors may be destroyed in the mechanical processing of the appliances in such a way that the contained liquid leaks from the capacitors.

7.3 Mass fraction of liquids in capacitors lower than previously thought

Based on expert estimates, the mass fraction of liquid in non-polarised cylindrical capacitors was previously estimated to be significantly higher than the 15 per cent now measured. The mass fraction was found to be 10-15 per cent in electrolytic capacitors and 10 per cent in microwave capacitors. The results are subject to greater uncertainty, since only a few models have been analysed for the measurement of the liquid proportion.

7.4 Annual load of substances of concern

All liquids in the analysed capacitor categories could contain substances of concern as outlined in the established definition. The mass fractions found were consistently low. An estimation of the annual load of substances of concern results in a range of 500 to 5,000 kg per year. This estimate is highly tentative. Nonetheless, it can be ascertained that the total flow is likely to be greater than the annual flow of PCBs from



PCB-containing capacitors. However, PCBs are estimated to be significantly more stable in the environment than the now found substances of concern.

7.5 PCB load from capacitors still significant

Large household appliances and refrigerators are traditionally the most important appliance categories for the load of PCB-containing capacitors. For large household appliances, a proportion of PCB-containing capacitors of 0.5 per cent could be determined. In addition, large household appliances have a proportion of 1.7 per cent of capacitors suspected of containing PCBs. A laboratory analysis of the PCB content in all models suspected of containing PCBs would allow all capacitors to be classified as PCB-free or containing PCBs. However, this approach is not feasible due to the excessive costs. All collected capacitors from refrigerators were PCB-free. This result was found by combining the classification and the analysis of all capacitors suspected of containing PCBs.

Fluorescent luminaires are increasingly becoming the biggest source of PCBs in the recycling of electric and electronic equipment. We found a high proportion of PCB-containing capacitors in the range of 55 per cent of all disassembled capacitors. With regard to the annual load of PCB-containing capacitors, this category has become as significant as large household appliances. In recycling, the main focus must be to ensure that the capacitors from ballasts in luminaires are properly removed and disposed of as PCB-containing capacitors.

The high proportion of PCB-containing capacitors in the examination of capacitors from small household appliances is not plausible. We suspect that ballasts from luminaires were also included by mistake in the collection of small household appliances.

The PCB load from capacitors for Switzerland of approximately 300 to 350 kg per year is still significant when compared with the modelled emissions into the air and with the background concentration in the Rhine near Basel:

- Current modelling of PCB loads (Glüge et al., 2017) estimates Switzerland's PCB emissions into the air in 2020 at around 400 kg per year. Such modelling is dependent on a large number of assumptions. Its accuracy should not be overestimated.
- The Rhine monitoring station is located in Weil near Basel and is operated by the canton of Basel-Stadt. It measures, among many other factors, the water discharge, suspended solids content and the mass fractions of eight PCB congeners (PCB-28, PCB-52, PCB-101, PCB-118, PCB-138, PCB-153, PCB-120, PCB-180) in suspended matter. Based on this information, the PCB load in the Rhine for the year 2016 can be calculated at around 30 kg per year.

It would be irresponsible to dispose of PCBs from capacitors in an uncontrolled manner in the future. For the PCB loads from capacitors to fall into the range of the background concentration, the proportion of PCB-containing capacitors in large household appliances would have to decrease by a further factor of 10. In addition, the proportion of PCB-containing capacitors in luminaires would have to drop to less than 1 per cent.



7.6 Mass determinations of capacitors in appliances

The examination allows the determination of the mass fraction of electrolytic capacitors in the total appliance mass for the sectors of information technology and consumer electronics. The mass fraction of the capacitors was between 0.6 and 1.1 per cent for screens, PCs and multifunction printers. The proportion in power supply units for laptops is significantly higher at 7 per cent.

The mass ratio between electrolytic capacitors smaller than 2.5 cm and larger ones was also determined. It is around 50:50, with deviations between the appliance categories of around ± 10 per cent. The same ratio in pieces is 80:20, whereby 80 per cent of the electrolytic capacitors were smaller than 2.5 cm. It should be noted that these numbers do not apply to non-polarised cylindrical capacitors. These are almost always larger than 2.5 cm in one dimension. Smaller non-polarised capacitors are almost exclusively ceramic or film capacitors without liquid substances.

7.7 Differentiation of capacitors by origin is difficult to implement in practice

The difficulties encountered during sampling for the study clearly demonstrated that a separate collection of capacitors of varying origins is difficult to implement. Even relatively few, well-instructed disassembly facilities and recyclers were not always able to reliably collect the capacitors from different appliance categories separately. The collection ran smoothly for large household appliances and refrigerators, where the removal of the capacitors is part of daily practice. For electrolytic capacitors from IT and CE appliances, the collection was exemplary thanks to a disassembly facility with exceptionally well-trained staff. The facility carries out the continuous market basket analysis for IT and CE equipment and is very well organised when it comes to disassembling appliances with component determination. However, this experience cannot be generalised to the average disassembly facility. Microwave capacitors were collected relatively well thanks to their characteristic design. However, some incorrectly sorted microwave capacitors had to be resorted by the authors of this report. The result of the collection of capacitors from small household appliances has to be considered very critically. The desired evaluations were largely unreliable or impossible, as there are considerable doubts regarding whether all the capacitors actually came from small appliances, and the amount collected remained very low. The collection of capacitors from luminaires was also unsatisfactory in one of two participating facilities. Although it could sort out the desired ballasts, it was unable to remove the capacitors from them.

With that in mind, the authors believe that technical provisions for the removal of capacitors should not generally distinguish between the types of appliances from which the capacitors originate. A distinction by type of appliance would only be conceivable for specialised companies that only process certain types of appliances.



7.8 Chemical analysis results

The chemical-analytical determination of the main components was successful for the microwave capacitors. The analysis results for the mixed samples of non-polarised cylindrical capacitors were masked by a hydrocarbon mixture. The analysis of five individual models showed that some of the non-polarised cylindrical capacitors are filled with mixtures based on mineral oil and others with mixtures based on vegetable oil. In the case of mineral-oil-based capacitors, it remains unclear whether the identified individual substances originate from the mineral oil mixture or were added separately. All identified mass fractions in the liquids from non-polarised cylindrical capacitors are below 2 per cent.

For the electrolytic capacitors, the analysis results refer to the mass of the capacitor coil. Based on the total disassembly of an electrolytic capacitor, it can be estimated that the liquid accounts for about one sixth of the coil mass. A rough conversion of the mass fractions by a factor of six shows that the mass fractions of the determined substances in the liquid of the mixed samples are consistently below 2 per cent even for aluminium electrolytic capacitors.

7.9 Accuracy and representativeness of the results

The sampling for our study can be considered as representative of the returns for the categories of large household appliances, refrigerators, screens, desktop computers and external power supply units in Switzerland. The proportion of PCB-containing capacitors in large household appliances could be determined with a deviation of less than half a per cent. The collected electrolytic capacitors from flat screens, desktop computers and external laptop power supply units provide a comprehensive and representative sample of existing capacitor models. The mass distribution of large and small electrolytic capacitors and the mass fraction of electrolytic capacitors in the collected appliances could be determined reliably.

For the appliance category of fluorescent luminaires, the proportion of PCB-containing capacitors was determined with a statistical accuracy of 5 per cent, with the non-representative sampling adding an additional error margin of an unknown extent. The collection process was not optimal for small household appliances. The result regarding the PCB content of the included capacitors cannot be considered representative. For IT and CE equipment, the collection quantities for audio devices, video players and large-scale photocopiers were too low for representative sampling.

No confidence intervals can be indicated for the determination of substances in PCBfree capacitors. From the extensive collection, eight mixed samples and five individual samples were analysed in the laboratory. Only a few trace substances could be identified. The main components of the mixtures remained unknown with the exception of the microwave capacitors. Despite the relatively few findings from the chemical analysis, assertions could be made regarding the substances of concern present in all types of capacitors when this knowledge was combined with findings from the literature research.



8 **Recommendations**

8.1 Definition of substances of concern

The term substances of concern originates from the WEEE Directive (European Parliament, 2012) but is not defined there or in EU legislation. This study defines the term using the H-statements for substances in accordance with the CLP Regulation (European Parliament, 2008). We recommend a list of H-statements which should qualify a substance as a substance of concern in accordance with the WEEE Directive. This list comprises the H-statements according to Table 86. If a liquid is declared with one of the listed H-statements, it must be considered a substance of concern. For the derivation of the list, refer to chapter 5.1. Regardless of the classification with H-statements, substances which are classified as substances of high concern in accordance with the REACH Regulation (European Parliament, 2006), are mentioned in Annex III of the Rotterdam Convention (UNEP/FAO, 2017), which are prohibited in capacitors or banned or severely restricted for general use by law should always be classified as substances of concern in recycling.

H-state- ment	Hazard
H300	Fatal if swallowed
H310	Fatal in contact with skin
H330	Fatal if inhaled
H340	May cause genetic defects
H341	Suspected of causing genetic defects
H350	May cause cancer
H351	Suspected of causing cancer
H360D	May damage the unborn child
H360FD	May damage fertility May damage the unborn child
H360Df	May damage the unborn child Suspected of damaging fertility
H361	Suspected of damaging fertility or the unborn child
H361d	Suspected of damaging the unborn child
H370	Causes damage to organs
H372	Causes damage to organs through prolonged or repeated exposure
H400	Very toxic to aquatic life
H410	Very toxic to aquatic life with long-lasting effects
H411	Toxic to aquatic life with long-lasting effects

Table 86: List of H-statements which qualify a substance as a substance of concern
--





8.2 Most conspicuous substances as lead substances for analyses

Cost-effective analyses of critical fractions are of great interest for practical quality monitoring in recycling processes. Four out of the six identified substances or groups of substances of concern with conspicuous properties (chapter 6.2.1) could serve as lead substances. The substances are the following:

- N-Methylpyrrolidone
- Phenol
- Benzyltoluenes (mixtures of p-, m- and o-benzyltoluene)
- Naphthalenes (group of substances)

For example, the concentrations of these lead substances in plastics fractions could be tested regularly in terms of material recovery. For a practical test concept, we recommend clarifying the following questions:

- Which analytical methods are suitable for the listed substances?
- What are the detection limits of the analytical methods?
- What are the costs of these analyses?
- What are the requirements for taking and storing samples?

8.3 Advance removal before mechanical processing necessary for PCB-containing and microwave capacitors

The results of the clarification of substance properties in the environment and in disposal processes, the load analysis of PCBs in capacitors, and the mass flow of liquids from capacitors in the recycling process show that PCB-containing capacitors and microwave capacitors must be removed from appliances before mechanical processing.

Since it is not possible in recycling practice to distinguish between PCB-containing and PCB-free capacitors of the same shape, this regulation means that all non-polarised cylindrical capacitors with a height greater than 25 mm or a diameter greater than 25 mm or a proportionally similar volume must be removed from large household appliances and luminaires before mechanical processing.

Electrolytic capacitors from small household appliances can be separated into their own stream after mechanical processing, provided that the capacitors are for the most part not destroyed. On the basis of the model calculations, a breakage rate of a maximum of 30 per cent appears to be unproblematic with regard to possible emissions into the environment and any transfer of the substances to secondary products. This requirement should be substantiated more thoroughly by further model calculations before it is implemented in a technical regulation.

8.4 Rule for removing all capacitors with liquids

Irrespective of the results of the other investigations into the release and distribution of the determined substances of concern in recycling, there is a loophole which must





be closed when it comes to PCB-free capacitors in the removal requirement from the CENELEC standard EN 50625-1 and Annex VII of the WEEE Directive(European Parliament, 2012). Only electrolytic capacitors containing substances of concern above a minimum size are included. The restriction to electrolytic capacitors is not justified according to the results of this study. Instead, the removal requirement should apply to all capacitors containing liquid substances of concern.

A look at the European context shows that the WEEELABEX organisation has a similar regulation for the removal of capacitors. The WEEELABEX standard (WEEELabex, 2013) extends the removal requirement to "capacitors containing mineral or synthetic oils". The authors of this study believe that this regulation can be simplified by requiring the removal of all capacitors containing liquids.

We therefore recommend to reformulate the removal requirement as follows:

"Capacitors must be removed from WEEE if at least one of the following criteria is met:

- The capacitors contain liquid substances of concern (height > 25 mm; diameter > 25 mm or similar volume).
- The capacitors contain polychlorinated biphenyls (PCB)."

If all capacitors above the minimum size are removed from the appliances, it can be assumed that almost 100 per cent of the liquids are removed from the appliances in the case of non-polarised cylindrical capacitors, because small non-polarised capacitors are dry types. In the case of electrolytic capacitors, however, only about 50 per cent of the liquids are removed when the capacitors above the minimum size are removed (see Figure 29). The authors could not reach a consensus on whether the size criterion should also be abandoned in order to cover all liquids of the electrolytic capacitors.

8.5 Further model calculations on liquid flow in recycling for large household, IT and CE appliances

The analysis of liquid substances in PCB-free capacitors and the literature research show that substances of concern as per the definition developed in this study are present in PCB-free capacitors. The substances found are described in detail in chapter 6.2. Substances of concern were found in all examined capacitor categories, including in non-polarised cylindrical capacitors, electrolytic capacitors and microwave capacitors.

Model calculations were made in this study for the distribution of liquid from capacitors under the assumption of different breakage rates for the recycling of small household appliances. Such model calculations ought also to be made for the recycling of large household, IT and CE appliances. The permissible breakage rate could then also be derived for these appliance categories in the same way as it was done for small household appliances in this study. The results could then be used to formulate a robust set of technical regulations.



8.6 Further examinations for the release and distribution of substance of concern in recycling

Removing the capacitors into a distinguishable stream is necessary for PCB-free capacitors with substances of concern in accordance with the CENELEC standard. In order to define which processing technologies could sort the substances of concern into a distinguishable stream in this manner, investigations must be carried out into the release and distribution behaviour of the substances of concern found in the recycling process. The following questions arise and should be clarified:

- Are the substances of concern released from capacitors during mechanical processing?
- How do released substances of concern distribute to fractions and the ambient air?
- What measures ensure that the capacitors are separated into a distinguishable and controlled stream?

8.7 Analysis of substances of concern in plastics for recycling

In the model calculations on the mass flow of liquids from capacitors in the recycling process, the recovery of plastics was identified as a critical path for substances of concern from capacitors. The adhesions of substances of concern on plastics fractions in the recycling process should be analysed in a follow-up study. This should be done for recyclers who today already sort out large proportions of capacitors after shredding and whose processes have relatively high breakage rates. It should also be clarified with plastics recyclers whether and how the identified substances of concern are or could be monitored by plastics recyclers.



9 Literature

R. S. Alwitt. (1977, June 21). Electrolyte Capacitors.

R. Arnet, E. Kuhn & U. Näf. (2011). *Kondensatoren-Verzeichnis*. chemsuisse, Kantonale Fachstellen für Chemikalien.

D. Böni. (2020, February 3). Personal communication, operations manager KEZO Hinwil.

A.-C. Chappot & M. Eugster. (2007). *PCB in Kleinkondensatoren aus elektrischen und elektronischen Geräten*. Zürich: Technische Kontrollstellen SENS und SWICO.

Eawag. (2019). *Biocatalysis/Biodegradation Database*. Dübendorf, Switzerland: eawag. Retrieved from http://eawag-bbd.ethz.ch/

T. Ebel. (2002, August 8). Betriebselektrolyt für einen Aluminium-Elektrolyt-Kondensator, Kondensator mit dem Betriebselektrolyt und Verwendung des Kondensators.

ECHA. (2016). C&L Inventory. Retrieved from http://www.echa.europa.eu

ECHA (Ed.). (2017a). Registration Dossier - 1-Dodecen. European Chemicals Agency, Brussels. Retrieved from https://www.echa.europa.eu/web/guest/registration-dossier/-/registered-dossier/15280

ECHA (Ed.). (2017b). Registration Dossier - Biphenyl. European Chemicals Agency, Brussels. Retrieved from https://www.echa.europa.eu/web/guest/registration-dossier/-/registered-dossier/14948

ECHA. (2020, March 12). Substance Infocard - Biphenyl. Homepage European Chemicals Agency. Retrieved 12 March 2020, from https://www.echa.europa.eu/web/guest/substance-information/-/substanceinfo/100.001.967

eco-systèmes (Ed.). (2012, June). Study on the analysis of PCB and other potentially hazardous substances found in capacitors. Eco-systèmes, 12, place de la Défense - 92400 Courbevoie. Retrieved from www.eco-systemes.fr

Environment Agency Austria. (2019). *REACH-Helpdesk - Glossar - PBT/vPvB*. Umweltbundesamt GmbH, Abteilung Chemikalien & Biozide Spittelauer Lände 5, 1090 Wien, Österreich. Retrieved from https://www.reachhelpdesk.at/ms/reachhelpdesk_home/reachhelpdesk_home/reach_glossar/pbt_vpvb/

EU (Ed.). (2016). EUR-Lex Advanced Search. European Union. Retrieved from http://eur-lex.europa.eu

M. Eugster. (2007, October 10). Substanzverzeichnis Kondensatoren Eugster erweitert um Mikrowellenkondensatoren. nicht publiziert.

M. Eugster, A.-C. Chappot & U. Kasser. (2008). *PCB's in Small Capacitors from Waste Electrical and Electronic Equipments* (No. September). Zürich: SENS, SWICO, SLRS.

European Commission. (2003). *Naphthalene Risk Assessment Final Report UK* (No. 33). Luxembourg: Office for Official Publications of the European Communities.

European Parliament. Directive 2000/60/EC Of The European Parliament And Of The Council of 23 October 2000 establishing a framework for Community action in the field of water policy (2000).

European Parliament. Regulation (EC) No 1907/2006 of the European Parliament and of the Council of 18 December 2006 concerning the Registration, Evaluation, Authorisation and Restriction of Chemicals (REACH), establishing a European Chemicals Agency, amending Directive 1999/45/EC and repealing Council Regulation (EEC) No 793/93 and Commission Regulation (EC) No 1488/94 as well as Council Directive 76/769/EEC and Commission Directives 91/155/EEC, 93/67/EEC, 93/105/EC and 2000/21/EC (Text with EEA relevance), 1907/2006 (2006).





European Parliament. Regulation (EC) No 1272/2008 of the European Parliament and of the Council of 16 December 2008 on classification, labelling and packaging of substances and mixtures, amending and repealingDirectives 67/548/EEC and 1999/45/EC, and amending Regulation (EC) No 1907/2006, 1272/2008 (2008).

European Parliament. Directive 2010/75/EU of the European Parliament and of the Council of 24 November 2010 on industrial emissions (integrated pollution prevention and control) (2010).

European Parliament. Directive 2012/19/EU of the European Parliament and of the Council of 4 July 2012 on waste electrical and electronic equipment (WEEE), 2012/19/EU (2012).

J. W. Eustance. (1970, June 5). Elektrischer Kondensator.

J. Falbe & M. Regitz (Eds.). (1992). *Römpp Chemielexikon* (9., erweiterte und neubearbeitete Auflage.). Stuttgart, New York: Thieme.

D. Gasser. (2009). *Pilotzerlegung Fluoreszenz-Leuchten*. Zürich: Stiftung SENS, Obstgartenstrasse 28, 8006 Zürich.

R. Gloor. (2007). Untersuchungsbericht Kleinkondensatoren aus Mikrowellengeräten, Zusatzbericht zur Quantifizierung der Hauptkomponenten. Schlieren: Bachema AG, Analytische Laboratorien.

J. Glüge, C. Steinlin, S. Schalles, L. Wegmann, J. Tremp, K. Breivik, ... C. Begdal. (2017). Import, use, and emissions of PCBs in Switzerland from 1930 to 2100. *PLoS ONE*, *12*(10). Retrieved from https://doi. org/10.1371/journal.pone.0183768

B. A. F. in 't Groen. (2013). *Polychloorbifenyls (PCBs) in the Dutch e-waste stream* (No. 74101765- CES/IPT 12-3248). Arnhem: KEMA Nederland B.V.

A. Güntner & O. Baur. (1991, January 10). Elektrolyt für Elektrolytkondensatoren.

J. E. Hand. (1970, March 24). Electrolytic capacitor and novel electrolyte.

E. Hering, K. Bressler & J. Gutekunst. (2014). *Elektronik für Ingenieure und Naturwissenschafter* (6th ed.). Berlin Heidelberg: Springer.

IFA (Ed.). (2016). GESTIS-Stoffdatenbank. Institut für Arbeitsschutz der Deutschen Gesetzlichen Unfallversicherung. Retrieved from gestis.itrust.de

P. Jay & G. Schwachhofer. (1979, April 26). Liquid Dielecric.

H. Kuchling. (1996). *Taschenbuch der Physik* (16. Auflage.). Leipzig: Fachbuchverlag.

U. Maier. Personal communication (2018). Bachema AG, Analytische Laboratorien, Rütistr. 22, 8952 Schlieren, Schweiz.

D. M. Mauro & M. S. Young. (1999). *Non-PCB Capacitor Fluids Used in the Power Industry: Chemical Composition and Dissolution Characteristics*. Electric Power Research Institute EPRI, Palo Alto, CA, and Bonneville Power Administration.

Mundorf. (2016). Über die Vorteile der MLytic-Technologie. Retrieved from http://www.mundorf.com/de/?category=hifi&menu=caps_power&content=mlytic

R Development Core Team. (2018). *R: A language and environment for statistical computing*. Vienna, Austria: R Foundation for Statistical Computing.

D. Rasch, J. Pilz, R. Verdooren & A. Gebhardt. (2011). *Optimal Experimental Design with R*. Boca Raton: CRC Press, Taylor & Francis Group.

S. Ruckstuhl & U. Maier. Personal communication (2018).

A. Sato, I. Shimizu & E. Matsuzaka. (1979, November 20). Electrical Insulating oil compositions.



D. Savi. (2018). *Analyse von Kondensatoren kleiner 2.5 cm auf PCB* (nicht veröffentlicht). Zürich: Büro für Umweltchemie.

J. G. D. Schulz, A. Onopchenko & W. A. Kofke. (1980, October 14). Paraffinic insulating oils containing a diarylalkane.

SENS & Swico (Eds.). (2019, December 4). Ergänzende technische Vorschriften von Sens und Swico zur SN EN 50625 Serie. Stiftung SENS, Obstgartenstrasse 28, 8006 Zürich; Swico Recycling, Lagerstrasse 33, 8004 Zürich.

SENS & Swico Recycling (Eds.). (2012). Technische Vorschriften zur Entsorgung von Elektro- und Elektronikaltgeräten. SENS & Swico Recycling, Zürich.

V. Shedigian. (1985, August 20). Non-toxic impregnant for electrical capacitors.

V. Shedigian. (1987, October 2). Dielectric fluid for a capacitor.

Swiss Federal Council. Chemical Risk Reduction Ordinance ORRChem, 814.81 (2005).

Swiss Federal Council. Ordinance on the Rotterdam Convention on the Prior Informed Consent Procedure for Certain Chemicals in International Trade ChemPICO, 814.82 (2005).

Swiss Federal Council. Verordnung zur Reduktion von Risiken beim Umgang mit bestimmten besonders gefährlichen Stoffen, Zubereitungen und Gegenständen, Ordonnance sur la réduction des risques liés aux produits chimiques, Ordinanza concernente la riduzione dei rischi nell'utilizzazionedi determinate sostanze, preparati e oggetti particolarmente pericolosi, 814.81 ChemRRV, ORRChim, ORRPChim (2020).

TDK (Ed.). (2014, August). Material Data Sheet - several electrolytic capacitors. EPCOS AG.

UN. (2011). Globally Harmonized System of Classification and Labelling of Chemicals (GHS) (No. Fourth Revised Edition).

US EPA. (2012). *EPI Suite*. Washington: United States Environmental Protection Agency, 1200 Pennsylvania Avenue, N.W. Washington, DC 20460.

WEEELabex. (2013). WEEELABEX normative document on Treatment V 10.0. WEEELABEX Organisation, U Habrovky 11/247, 14000 Praha 4.

E. Werner. (2016, October 6). Re: Inquiry regarding liquid dielectrics.

Wikipedia. (2016). *Tantal-Elektrolytkondensator*. Retrieved 6 November 2016, from https://de.wikipedia.org/wiki/Tantal-Elektrolytkondensator

Wikipedia. (2020, March 12). *Diisopropylnaphthaline*. *Wikipedia*. Retrieved 12 March 2020, from https://de.wikipedia.org/wiki/Diisopropylnaphthaline

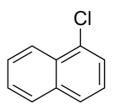


A Chemical-toxic properties of the substances of concern

Common name (CAS No.) 1-Chloronaphthalene (chlorinated naphthalenes) (90-13-1)

Capacitor type occurrence:

Non-polarised cylindrical



Structural formula:

Classification in recycling

Substance of con- cern based on H- statements?	Easily biodegrada- ble?	CMT?	Substance of con- cern in recycling?
Yes	No	No	Yes

Physical properties

Molar mass [g/mol] (source)	162.62 (1)
Density (20 °C) [g/cm ³] (source)	1.19 (1)
Melting point [°C] (source)	-6 (1)
Boiling point [°C] (source)	259 (1)
Vapour pressure (20 °C) [hPa] (source)	0.05 (1)
Ignition temperature [°C] (source)	>500 (1)

Stability in the environment

Biodegradable according to REACH dossier	Persistence, bioaccumulation, toxicity ac- cording to the ECHA?
No dossier available	No study available
Degradation products, Eawag Biocatalysis/Bio	degradation database
Unknown	

Distribution in the environment

Water solubility 25 °C [mg/l] (source)	Octanol/water partition coef- ficient log K _{ow} (source)	BCF [I/kg wet mass] (source)
17.4 (2)	4.24 (1)	291.4 (6 with K _{ow} of 1)

LD ₅₀ oral, rat [mg/kg] (source)	
LC ₅₀ fish (96 h) [mg/l] (source)	2.3 (1)
LC ₅₀ crustaceans (48 h) [mg/l] (source)	1.6 (1)
EC ₅₀ crustaceans (48 h) [mg/l] (source)	
EC ₅₀ algae (72 h) [mg/l] (source)	



Capacitor type occurrence:

1-Methylnaphthalene (90-12-0)

Non-polarised cylindrical



Structural formula:

Classification in recycling

Substance of con- cern based on H- statements?	Easily biodegrada- ble?	CMT?	Substance of con- cern in recycling?
Yes	No	No	Yes

Physical properties

Molar mass [g/mol] (source)	142.2 (1)
Density (20 °C) [g/cm ³] (source)	1.02 (1)
Melting point [°C] (source)	-31 (1)
Boiling point [°C] (source)	245 (1)
Vapour pressure (20 °C) [hPa] (source)	2 (1)
Ignition temperature [°C] (source)	485 (1)

Stability in the environment

Biodegradable according to REACH dossier	Persistence, bioaccumulation, toxicity ac- cording to the ECHA?
No information on environmental fate	No study available
Degradation products, Eawag Biocatalysis/Bio	degradation database
Unknown	

Distribution in the environment

Water solubility 25 °C [mg/l] (source)	Octanol/water partition coef- ficient log Kow (source)	BCF [I/kg wet mass] (source)
28 (1)	3.87 (1)	166 (6)

LD ₅₀ oral, rat [mg/kg] (source)	1,840 (1)
LC ₅₀ fish (96 h) [mg/l] (source)	9 (1)
LC ₅₀ crustaceans (48 h) [mg/l] (source)	8.2 (1)
EC ₅₀ crustaceans (48 h) [mg/l] (source)	
EC ₅₀ algae (72 h) [mg/l] (source)	

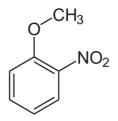


Common name (CAS No.) (91-23-6)

1-Methoxy-2-nitrobenzene/2-Nitroanisole

Capacitor type occurrence:

E-cap



Structural formula:

Classification in recycling

Substance of con- cern based on H- statements?	Easily biodegrada- ble?	CMT?	Substance of con- cern in recycling?
Yes	No	Yes	Yes

Physical properties

Molar mass [g/mol] (source)	153.14 (1)
Density (20 °C) [g/cm ³] (source)	1.25 (1)
Melting point [°C] (source)	9 (1)
Boiling point [°C] (source)	273 (1)
Vapour pressure (20 °C) [hPa] (source)	0.06 (1)
Ignition temperature [°C] (source)	464 (1)

Stability in the environment

Biodegradable according to REACH dossier	Persistence, bioaccumulation, toxicity ac- cording to the ECHA?
No dossier available	No study available
Degradation products, Eawag Biocatalysis/Bio	degradation database
Unknown	

Distribution in the environment

Water solubility 25 °C [mg/l] (source)	Octanol/water partition coef- ficient log Kow (source)	BCF [I/kg wet mass] (source)
1.69 (1)	1.73 (1)	6.4 (6)

LD ₅₀ oral, rat [mg/kg] (source)	750 (1)
LC ₅₀ fish (96 h) [mg/l] (source)	192 (1)
LC ₅₀ crustaceans (48 h) [mg/l] (source)	
EC ₅₀ crustaceans (48 h) [mg/l] (source)	
EC ₅₀ algae (72 h) [mg/l] (source)	59.5 (1)



CH₃

Common name (CAS No.)

Capacitor type occurrence:

2-Methylnaphthalene (91-57-6)

Non-polarised cylindrical

Structural formula:

Classification in recycling

Substance of con- cern based on H- statements?	Easily biodegrada- ble?	CMT?	Substance of con- cern in recycling?
Yes	No	No	Yes

Physical properties

Molar mass [g/mol] (source)	142.2 (1)
Density (20 °C) [g/cm ³] (source)	1.006 (1)
Melting point [°C] (source)	34.6 (1)
Boiling point [°C] (source)	241.1 (1)
Vapour pressure (20 °C) [hPa] (source)	0.07 (2)
Ignition temperature [°C] (source)	488 (1)

Stability in the environment

Biodegradable according to REACH dossier	Persistence, bioaccumulation, toxicity ac- cording to the ECHA?	
No dossier available	No study available	
Degradation products, Eawag Biocatalysis/Biodegradation database		
Naphthyl-2-methyl-succinate		
cis-1,2-Dihydroxy-1,2-dihydro-7-methylnaphthalene		
2-Hydroxy-methylnaphthalene		

Distribution in the environment

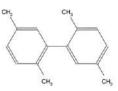
	Octanol/water partition coef- ficient log Kow (source)	BCF [l/kg wet mass] (source)
24.6 (1)	3.86 (2)	164 (6)

LD ₅₀ oral, rat [mg/kg] (source)	1,630 (1)
LC ₅₀ fish (96 h) [mg/l] (source)	1.46 (1)
LC ₅₀ crustaceans (48 h) [mg/l] (source)	3.2 (1)
EC ₅₀ crustaceans (48 h) [mg/l] (source)	
EC ₅₀ algae (72 h) [mg/l] (source)	



Capacitor type occurrence:

2,2',5,5'-Tetramethylbiphenyl (3075-84-1) Microwaves



Structural formula:

Classification in recycling

Substance of con- cern based on H- statements?	Easily biodegrada- ble?	CMT?	Substance of con- cern in recycling?
Yes	No	No	Yes

Physical properties

Molar mass [g/mol] (source)	210.32 (7)
Density (20 °C) [g/cm ³] (source)	
Melting point [°C] (source)	49.5 (7)
Boiling point [°C] (source)	284 (7)
Vapour pressure (20 °C) [hPa] (source)	
Ignition temperature [°C] (source)	

Stability in the environment

Biodegradable according to REACH dossier	Persistence, bioaccumulation, toxicity ac- cording to the ECHA?	
No dossier available	No study available	
Degradation products, Eawag Biocatalysis/Bio	degradation database	
Unknown		

Distribution in the environment

Water solubility 25 °C [mg/l] (source)	Octanol/water partition coef- ficient log Kow (source)	BCF [I/kg wet mass] (source)
	5.95 (4)	3,916 (6)

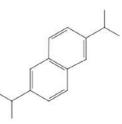
LD ₅₀ oral, rat [mg/kg] (source)	
LC ₅₀ fish (96 h) [mg/l] (source)	
LC ₅₀ crustaceans (48 h) [mg/l] (source)	
EC ₅₀ crustaceans (48 h) [mg/l] (source)	
EC ₅₀ algae (72 h) [mg/l] (source)	



Capacitor type occurrence:

2,6-Diisopropylnaphthalene (24157-81-1)

Microwaves



Structural formula:

Classification in recycling

Substance of con- cern based on H- statements?	Easily biodegrada- ble?	CMT?	Substance of con- cern in recycling?
Yes	No	No	Yes

Physical properties

Molar mass [g/mol] (source)	212.34 (2)
Density (20 °C) [g/cm ³] (source)	0.965 (3)
Melting point [°C] (source)	70 (8)
Boiling point [°C] (source)	319 (3)
Vapour pressure (20 °C) [hPa] (source)	<0.1 (6)
Ignition temperature [°C] (source)	

Stability in the environment

Biodegradable according to REACH dossier	Persistence, bioaccumulation, toxicity ac- cording to the ECHA?
No dossier available	No study available
Degradation products, Eawag Biocatalysis/Bio	degradation database
Unknown	

Distribution in the environment

Water solubility 25 °C [mg/l] (source)	Octanol/water partition coef- ficient log Kow (source)	BCF [I/kg wet mass] (source)
0.11 (3)	6.08 (2)	4,778 (6)

LD ₅₀ oral, rat [mg/kg] (source)	>3,900 (3)(3)
LC ₅₀ fish (96 h) [mg/l] (source)	
LC ₅₀ crustaceans (48 h) [mg/l] (source)	
EC ₅₀ crustaceans (48 h) [mg/l] (source)	
EC ₅₀ algae (72 h) [mg/l] (source)	



Capacitor type occurrence:

Ammonium pentaborate (12046-04-7)

E-cap

Classification in recycling

Substance of con- cern based on H- statements?	Easily biodegrada- ble?	CMT?	Substance of con- cern in recycling?
Suspected	-	Yes	Suspected

Physical properties

Molar mass [g/mol] (source)	272.15 (9)
Density (20 °C) [g/cm ³] (source)	1.58 (7)
Melting point [°C] (source)	110 (7)
Boiling point [°C] (source)	
Vapour pressure (20 °C) [hPa] (source)	
Ignition temperature [°C] (source)	

Stability in the environment

Biodegradable according to REACH dossier	Persistence, bioaccumulation, toxicity ac- cording to the ECHA?
No dossier available	No study available
Degradation products, Eawag Biocatalysis/Bio	degradation database
Unknown	

Distribution in the environment

Octanol/water partition coef- ficient log Kow (source)	BCF [I/kg wet mass] (source)

LD ₅₀ oral, rat [mg/kg] (source)	
LC ₅₀ fish (96 h) [mg/l] (source)	
LC ₅₀ crustaceans (48 h) [mg/l] (source)	
EC ₅₀ crustaceans (48 h) [mg/l] (source)	
EC ₅₀ algae (72 h) [mg/l] (source)	



Capacitor type occurrence:

Benzyltoluenes (27776-01-8)

Non-polarised cylindrical, microwave

CH,

Structural formula:

Classification in recycling

Substance of con- cern based on H- statements?	Easily biodegrada- ble?	CMT?	Substance of con- cern in recycling?
Yes	No	No	Yes

Physical properties

Molar mass [g/mol] (source)	182.26 (1)
Density (20 °C) [g/cm ³] (source)	0.995 (1)
Melting point [°C] (source)	-12 (3)
Boiling point [°C] (source)	285 (1)
Vapour pressure (20 °C) [hPa] (source)	0.0066 (1)
Ignition temperature [°C] (source)	510 (1)

Stability in the environment

Biodegradable according to REACH dossier	Persistence, bioaccumulation, toxicity ac- cording to the ECHA?
No (DT ₅₀ > 1 year)	Under development
Degradation products, Eawag Biocatalysis/Bio	degradation database
Unknown	

Distribution in the environment

Water solubility 25 °C [mg/l] (source)	Octanol/water partition coef- ficient log Kow (source)	BCF [I/kg wet mass] (source)
3 (1)	4.3 (1)	476 (6)

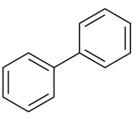
LD ₅₀ oral, rat [mg/kg] (source)	2,531 (inhalation: 0.001 mg/m ³) (10)
LC ₅₀ fish (96 h) [mg/l] (source)	0.31 (10)
LC ₅₀ crustaceans (48 h) [mg/l] (source)	
EC ₅₀ crustaceans (48 h) [mg/l] (source)	0.4 (10)
EC ₅₀ algae (72 h) [mg/l] (source)	0.9 (10)



Capacitor type occurrence:

Biphenyl (92-52-4)

Non-polarised cylindrical



Structural formula:

Classification in recycling

Substance of con- cern based on H- statements?	Easily biodegrada- ble?	CMT?	Substance of con- cern in recycling?
Yes	Yes	No	Suspected

Physical properties

Molar mass [g/mol] (source)	154.21 (1)
Density (20 °C) [g/cm ³] (source)	1.04 (1)
Melting point [°C] (source)	69 (1)
Boiling point [°C] (source)	255 (1)
Vapour pressure (20 °C) [hPa] (source)	<0.1 (2)
Ignition temperature [°C] (source)	540 (1)

Stability in the environment

Biodegradable according to REACH dossier	Persistence, bioaccumulation, toxicity ac- cording to the ECHA?	
Yes, but being studied because potential for PBT	Under development under SEV	
Degradation products, Eawag Biocatalysis/Biodegradation database		
cis-2,3-Dihydro-2,3-dihydroxybiphenyl, CAS No. 34244-66-1		

Distribution in the environment

Water solubility 25 °C [mg/l] (source)	Octanol/water partition coef- ficient log K _{ow} (source)	BCF [l/kg wet mass] (source)
4.45 (1)	3.98 (1)	206 (6)

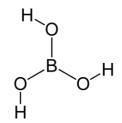
LD ₅₀ oral, rat [mg/kg] (source)	2,140 (1)
LC ₅₀ fish (96 h) [mg/l] (source)	3.5 (1)
LC ₅₀ crustaceans (48 h) [mg/l] (source)	1.9 (1)
EC ₅₀ crustaceans (48 h) [mg/l] (source)	
EC ₅₀ algae (72 h) [mg/l] (source)	1.16 (1)



Capacitor type occurrence:

```
Boric acid (11113-50-1, 10043-35-3)
```

E-cap



Structural formula:

Classification in recycling

Substance of con- cern based on H- statements?	Easily biodegrada- ble?	CMT?	Substance of con- cern in recycling?
Yes	No	Yes	Yes

Physical properties

Molar mass [g/mol] (source)	61.83 (1)
Density (20 °C) [g/cm ³] (source)	1.435 (1)
Melting point [°C] (source)	169.5 (1)
Boiling point [°C] (source)	
Vapour pressure (20 °C) [hPa] (source)	0 (10)
Ignition temperature [°C] (source)	

Stability in the environment

Biodegradable according to REACH dossier	Persistence, bioaccumulation, toxicity ac- cording to the ECHA?	
No dossier available	No study available	
Degradation products, Eawag Biocatalysis/Biodegradation database		
Decomposition temperature: 100 °C to 130 °C, formation of metaboric acid by dehydration, at 160 °C formation of glassy boron trioxide melt (CAS No. 1303-86-2) (Gestis). Boron trioxide is H360FD, substance of concern		

Distribution in the environment

Water solubility 25 °C [mg/l] (source)	Octanol/water partition coef- ficient log Kow (source)	BCF [I/kg wet mass] (source)
50,000 (2)	0.757 (1)	3.162 (6)

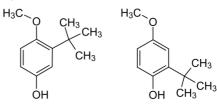
LD ₅₀ oral, rat [mg/kg] (source)	
LC ₅₀ fish (96 h) [mg/l] (source)	487 (1)
LC ₅₀ crustaceans (48 h) [mg/l] (source)	180 (1)
EC ₅₀ crustaceans (48 h) [mg/l] (source)	
EC ₅₀ algae (72 h) [mg/l] (source)	



Capacitor type occurrence:

Butylated hydroxyanisole (25013-16-5)

Non-polarised cylindrical



Structural formula:

Classification in recycling

Substance of con- cern based on H- statements?	Easily biodegrada- ble?	CMT?	Substance of con- cern in recycling?
Yes	Yes	Yes	Yes

Physical properties

Molar mass [g/mol] (source)	180.25 (1)
Density (20 °C) [g/cm ³] (source)	0.69 (10)
Melting point [°C] (source)	59 (1)
Boiling point [°C] (source)	268 (1)
Vapour pressure (20 °C) [hPa] (source)	0.00311 (10)
Ignition temperature [°C] (source)	

Stability in the environment

Biodegradable according to REACH dossier	Persistence, bioaccumulation, toxicity ac- cording to the ECHA?
Yes	No study available
Degradation products, Eawag Biocatalysis/Bio	degradation database
Unknown	

Distribution in the environment

Water solubility 25 °C [mg/l] (source)	Octanol/water partition coef- ficient log Kow (source)	BCF [I/kg wet mass] (source)
213 (1)	3.5 (1)	57.07 (6)

LD ₅₀ oral, rat [mg/kg] (source)	
LC ₅₀ fish (96 h) [mg/l] (source)	1 (5)
LC ₅₀ crustaceans (48 h) [mg/l] (source)	
EC ₅₀ crustaceans (48 h) [mg/l] (source)	
EC ₅₀ algae (72 h) [mg/l] (source)	



Capacitor type occurrence:

Di-p-tolyl-methane (4957-14-6)

Microwaves



Structural formula:

Classification in recycling

Substance of con- cern based on H- statements?	Easily biodegrada- ble?	CMT?	Substance of con- cern in recycling?
Yes	No	No	Yes

Physical properties

Molar mass [g/mol] (source)	169.3 (2)
Density (20 °C) [g/cm ³] (source)	
Melting point [°C] (source)	28 (2)
Boiling point [°C] (source)	286 (2)
Vapour pressure (20 °C) [hPa] (source)	<0.1 (6)
Ignition temperature [°C] (source)	

Stability in the environment

Biodegradable according to REACH dossier	Persistence, bioaccumulation, toxicity ac- cording to the ECHA?	
No dossier available	No study available	
Degradation products, Eawag Biocatalysis/Bio	degradation database	
Unknown		

Distribution in the environment

Water	solubility 25°C [mg/l]	Octanol/water partition coef-	BCF [I/kg wet mass] (source)
(sourc	ce)	ficient log Kow (source)	
2.7 (6)		5.11 (6)	1,093 (6)

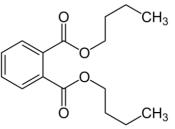
LD ₅₀ oral, rat [mg/kg] (source)	
LC ₅₀ fish (96 h) [mg/l] (source)	
LC ₅₀ crustaceans (48 h) [mg/l] (source)	
EC ₅₀ crustaceans (48 h) [mg/l] (source)	
EC ₅₀ algae (72 h) [mg/l] (source)	



Capacitor type occurrence:

Dibutyl phthalate (84-74-2)

Non-polarised cylindrical



Structural formula:

Classification in recycling

Substance of con- cern based on H- statements?	Easily biodegrada- ble?	CMT?	Substance of con- cern in recycling?
Yes	Yes	Yes	Yes

Physical properties

Molar mass [g/mol] (source)	278.35 (1)
Density (20 °C) [g/cm ³] (source)	1.05 (1)
Melting point [°C] (source)	-35 (1)
Boiling point [°C] (source)	340 (1)
Vapour pressure (20 °C) [hPa] (source)	<0.1 (1)
Ignition temperature [°C] (source)	400 (1)

Stability in the environment

Biodegradable according to REACH dossier	Persistence, bioaccumulation, toxicity ac- cording to the ECHA?	
Yes	Postponed	
Degradation products, Eawag Biocatalysis/Bio	degradation database	
Tert-butyl alcohol + monobutyl phthalate		

Distribution in the environment

Water solubility 25 °C [mg/l] (source)	Octanol/water partition coef- ficient log K _{ow} (source)	BCF [I/kg wet mass] (source)
11.2 (1)	4.5 (2)	433 (6)

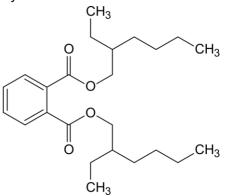
LD ₅₀ oral, rat [mg/kg] (source)	7,500 (1)
LC ₅₀ fish (96 h) [mg/l] (source)	1.51 (1)
LC50 crustaceans (48 h) [mg/l] (source)	3.7 (1)
EC ₅₀ crustaceans (48 h) [mg/l] (source)	2.99 (1)
EC₅₀ algae (72 h) [mg/l] (source)	0.4 (1)



Capacitor type occurrence:

Diethylhexyl phthalate (117-81-7)

Non-polarised cylindrical



Structural formula:

Classification in recycling

Substance of con- cern based on H- statements?	Easily biodegrada- ble?	CMT?	Substance of con- cern in recycling?
Yes	Yes	Yes	Yes

Physical properties

Molar mass [g/mol] (source)	390.56 (1)
Density (20 °C) [g/cm ³] (source)	0.99 (1)
Melting point [°C] (source)	-52.5 (1)
Boiling point [°C] (source)	385 (1)
Vapour pressure (20 °C) [hPa] (source)	<0.1 (1)
Ignition temperature [°C] (source)	370 (1)

Stability in the environment

Biodegradable according to REACH dossier	Persistence, bioaccumulation, toxicity ac- cording to the ECHA?
Yes	No study available
Degradation products, Eawag Biocatalysis/Bio	degradation database
Unknown	

Distribution in the environment

Water solubility 25 °C [mg/l] (source)	Octanol/water partition coef- ficient log Kow (source)	BCF [I/kg wet mass] (source)
<0.1 (1)	7.88 (2)	1,712 (6)

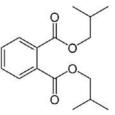
LD ₅₀ oral, rat [mg/kg] (source)	30,000 (1)
LC ₅₀ fish (96 h) [mg/l] (source)	1,110 (1)
LC ₅₀ crustaceans (48 h) [mg/l] (source)	11 (1)
EC ₅₀ crustaceans (48 h) [mg/l] (source)	0.13 (1)
EC ₅₀ algae (72 h) [mg/l] (source)	



Capacitor type occurrence:

Diisobutyl phthalate (84-69-5)

Non-polarised cylindrical



Structural formula:

Classification in recycling

Substance of con- cern based on H- statements?	Easily biodegrada- ble?	CMT?	Substance of con- cern in recycling?
Yes	Yes	Yes	Yes

Physical properties

Molar mass [g/mol] (source)	278.35 (1)
Density (20 °C) [g/cm ³] (source)	1.039 (1)
Melting point [°C] (source)	-64 (1)
Boiling point [°C] (source)	327 (1)
Vapour pressure (20 °C) [hPa] (source)	0.112 (1)
Ignition temperature [°C] (source)	423 (1)

Stability in the environment

Biodegradable according to REACH dossier	Persistence, bioaccumulation, toxicity ac- cording to the ECHA?
No dossier available	No study available
Degradation products, Eawag Biocatalysis/Bio	degradation database
Unknown	

Distribution in the environment

Water solubility 25 °C [mg/l] (source)	Octanol/water partition coef- ficient log K _{ow} (source)	BCF [I/kg wet mass] (source)
20 (1)	4.11 (2)	239.2 (6)

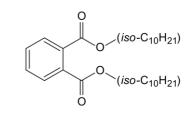
LD ₅₀ oral, rat [mg/kg] (source)	15,000 (1)
LC ₅₀ fish (96 h) [mg/l] (source)	0.9 (2)
LC ₅₀ crustaceans (48 h) [mg/l] (source)	
EC ₅₀ crustaceans (48 h) [mg/l] (source)	
EC ₅₀ algae (72 h) [mg/l] (source)	



Capacitor type occurrence:

Diisodecyl phthalate (26761-40-0)

Microwaves



Structural formula:

Classification in recycling

Substance of con- cern based on H- statements?	Easily biodegrada- ble?	CMT?	Substance of con- cern in recycling?
Suspected	No	No	Suspected

Physical properties

Molar mass [g/mol] (source)	446.67 (1)
Density (20 °C) [g/cm ³] (source)	0.96 (1)
Melting point [°C] (source)	-50 (1)
Boiling point [°C] (source)	420 (12)
Vapour pressure (20 °C) [hPa] (source)	<0.1 (1)
Ignition temperature [°C] (source)	380 (1)

Stability in the environment

Biodegradable according to REACH dossier	Persistence, bioaccumulation, toxicity ac- cording to the ECHA?
	No study available
Degradation products, Eawag Biocatalysis/Bio	degradation database
Unknown	

Distribution in the environment

Water solubility 25 °C [mg/l] (source)	Octanol/water partition coef- ficient log Kow (source)	BCF [I/kg wet mass] (source)
0.28 (1)	10.36 (6)	14.4 (12)

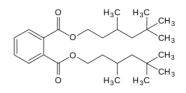
LD ₅₀ oral, rat [mg/kg] (source)	64,000 (1)
LC ₅₀ fish (96 h) [mg/l] (source)	
LC ₅₀ crustaceans (48 h) [mg/l] (source)	
EC ₅₀ crustaceans (48 h) [mg/l] (source)	
EC ₅₀ algae (72 h) [mg/l] (source)	



Capacitor type occurrence:

Diisononyl phthalate (28553-12-0)

Microwaves



Structural formula:

Classification in recycling

Substance of con- cern based on H- statements?	Easily biodegrada- ble?	CMT?	Substance of con- cern in recycling?
Suspected	No	No	Suspected

Physical properties

Molar mass [g/mol] (source)	418.62 (1)
Density (20 °C) [g/cm ³] (source)	0.97 (1)
Melting point [°C] (source)	-48 (1)
Boiling point [°C] (source)	260 (1)
Vapour pressure (20 °C) [hPa] (source)	<0.1 (1)
Ignition temperature [°C] (source)	375 (1)

Stability in the environment

Biodegradable according to REACH dossier	Persistence, bioaccumulation, toxicity ac- cording to the ECHA?
	No study available
Degradation products, Eawag Biocatalysis/Bio	degradation database
Unknown	

Distribution in the environment

Water solubility 25 °C [mg/l] (source)	Octanol/water partition coef- ficient log Kow (source)	BCF [l/kg wet mass] (source)
<0.1 (1)	9.37 (6)	231.3 (6)

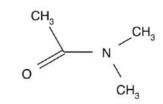
LD ₅₀ oral, rat [mg/kg] (source)	
LC ₅₀ fish (96 h) [mg/l] (source)	
LC ₅₀ crustaceans (48 h) [mg/l] (source)	
EC ₅₀ crustaceans (48 h) [mg/l] (source)	
EC ₅₀ algae (72 h) [mg/l] (source)	



Capacitor type occurrence:

Dimethylacetamide (127-19-5)

E-cap



Structural formula:

Classification in recycling

Substance of con- cern based on H- statements?	Easily biodegrada- ble?	CMT?	Substance of con- cern in recycling?
Yes	Yes	Yes	Yes

Physical properties

Molar mass [g/mol] (source)	87.12 (1)
Density (20 °C) [g/cm ³] (source)	0.94 (1)
Melting point [°C] (source)	-20 (1)
Boiling point [°C] (source)	165 (1)
Vapour pressure (20 °C) [hPa] (source)	3.3 (1)
Ignition temperature [°C] (source)	400 (1)

Stability in the environment

Biodegradable according to REACH dossier	Persistence, bioaccumulation, toxicity ac- cording to the ECHA?
Yes	No study available
Degradation products, Eawag Biocatalysis/Bio	degradation database
Unknown	

Distribution in the environment

Water solubility 25 °C [mg/l] (source)	Octanol/water partition coef- ficient log Kow (source)	BCF [I/kg wet mass] (source)
Mixable (1)	-0.77 (1)	3 (6)

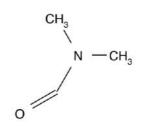
LD ₅₀ oral, rat [mg/kg] (source)	4,300 (1)
LC ₅₀ fish (96 h) [mg/l] (source)	1,000 (5)
LC ₅₀ crustaceans (48 h) [mg/l] (source)	
EC50 crustaceans (48 h) [mg/l] (source)	>1,000 (10)
EC ₅₀ algae (72 h) [mg/l] (source)	>500 (10)



Capacitor type occurrence:

Dimethylformamide (68-12-2)

E-cap



Structural formula:

Classification in recycling

Substance of con- cern based on H- statements?	Easily biodegrada- ble?	CMT?	Substance of con- cern in recycling?
Yes	Yes	Yes	Yes

Physical properties

Molar mass [g/mol] (source)	73.09 (1)
Density (20 °C) [g/cm ³] (source)	0.95 (1)
Melting point [°C] (source)	-61 (1)
Boiling point [°C] (source)	153 (1)
Vapour pressure (20 °C) [hPa] (source)	3.77 (1)
Ignition temperature [°C] (source)	440 (1)

Stability in the environment

Biodegradable according to REACH dossier	Persistence, bioaccumulation, toxicity ac- cording to the ECHA?	
Yes	No study available	
Degradation products, Eawag Biocatalysis/Biodegradation database		
Dimethylamine		

Distribution in the environment

Water solubility 25 °C [mg/l] (source)	Octanol/water partition coef- ficient log Kow (source)	BCF [I/kg wet mass] (source)
Mixable (1)	-1.01 (1)	3 (6)

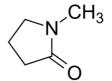
LD ₅₀ oral, rat [mg/kg] (source)	2,800 (1)
LC ₅₀ fish (96 h) [mg/l] (source)	10,500 (1)
LC ₅₀ crustaceans (48 h) [mg/l] (source)	14,400 (1)
EC ₅₀ crustaceans (48 h) [mg/l] (source)	12,800 (1)
EC ₅₀ algae (72 h) [mg/l] (source)	>1,000 (10)



currence: E-cap

N-Methylpyrrolidone (872-50-4)

Capacitor type occurrence:



Structural formula:

Classification in recycling

Substance of con- cern based on H- statements?	Easily biodegrada- ble?	CMT?	Substance of con- cern in recycling?
Yes	Yes	Yes	Yes

Physical properties

Molar mass [g/mol] (source)	99.13 (1)
Density (20 °C) [g/cm ³] (source)	1.03 (1)
Melting point [°C] (source)	-24 (1)
Boiling point [°C] (source)	203 (1)
Vapour pressure (20 °C) [hPa] (source)	0.32 (1)
Ignition temperature [°C] (source)	265 (1)

Stability in the environment

Biodegradable according to REACH dossier	Persistence, bioaccumulation, toxicity ac- cording to the ECHA?	
Yes	No study available	
Degradation products, Eawag Biocatalysis/Biodegradation database		
Unknown		

Distribution in the environment

Water solubility 25 °C [mg/l] (source)	Octanol/water partition coef- ficient log Kow (source)	BCF [I/kg wet mass] (source)
Mixable (1)	-0.38 (2)	3.162 (6)

LD ₅₀ oral, rat [mg/kg] (source)	3,910 (1)
LC ₅₀ fish (96 h) [mg/l] (source)	832 (5)
LC ₅₀ crustaceans (48 h) [mg/l] (source)	1.23 (1)
EC50 crustaceans (48 h) [mg/l] (source)	
EC₅₀ algae (72 h) [mg/l] (source)	600.5 (10)

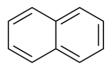


Common name (CAS No.)

Capacitor type occurrence:

Naphthalene (91-20-3)

Non-polarised cylindrical



Structural formula:

Classification in recycling

Substance of con- cern based on H- statements?	Easily biodegrada- ble?	CMT?	Substance of con- cern in recycling?
Yes	No	Yes	Yes

Physical properties

Molar mass [g/mol] (source)	128.17 (1)
Density (20 °C) [g/cm ³] (source)	1.14 (1)
Melting point [°C] (source)	80 (1)
Boiling point [°C] (source)	218 (1)
Vapour pressure (20 °C) [hPa] (source)	7.2 (1)
Ignition temperature [°C] (source)	540 (1)

Stability in the environment

Biodegradable according to REACH dossier	Persistence, bioaccumulation, toxicity ac- cording to the ECHA?	
No, according to Risk Assessment (UK 2007), objection by manufacturer in registration dossier	No study available	
Degradation products, Eawag Biocatalysis/Biodegradation database		
cis-1,2-Dihydroxy-1,2-dihydronaphthalene		
2,3-Dihydroxynaphthalene		

Distribution in the environment

Water solubility 25 °C [mg/l] (source)	Octanol/water partition coef- ficient log Kow (source)	BCF [l/kg wet mass] (source)
31 (1)	3.35 (1)	69.9 (6)

Toxicity

LD ₅₀ oral, rat [mg/kg] (source)	490 (1)
LC ₅₀ fish (96 h) [mg/l] (source)	1.99 (1)
LC ₅₀ crustaceans (48 h) [mg/l] (source)	11.8 (1)
EC ₅₀ crustaceans (48 h) [mg/l] (source)	3.6 (1)
EC ₅₀ algae (72 h) [mg/l] (source)	0.4 (10)



Common name (CAS No.)

Capacitor type occurrence:

Phenol (108-95-2)





Structural formula:

Classification in recycling

Substance of con- cern based on H- statements?	Easily biodegrada- ble?	CMT?	Substance of con- cern in recycling?
Yes	Yes	Yes	Yes

Physical properties

Molar mass [g/mol] (source)	94.11 (1)
Density (20 °C) [g/cm ³] (source)	1.07 (1)
Melting point [°C] (source)	41 (1)
Boiling point [°C] (source)	182 (1)
Vapour pressure (20 °C) [hPa] (source)	0.2 (10)
Ignition temperature [°C] (source)	595 (1)

Stability in the environment

Persistence, bioaccumulation, toxicity ac- cording to the ECHA?	
No study available	
degradation database	
Phenyl phosphates, CAS No. 701-64-4	

Distribution in the environment

Water solubility 25 °C [mg/l] (source)	Octanol/water partition coef- ficient log Kow (source)	BCF [I/kg wet mass] (source)
84 (1)	1.5 (1)	4.269 (6)

Toxicity

LD ₅₀ oral, rat [mg/kg] (source)	317 (1)
LC ₅₀ fish (96 h) [mg/l] (source)	20.5 (1)
LC ₅₀ crustaceans (48 h) [mg/l] (source)	20 (1)
EC ₅₀ crustaceans (48 h) [mg/l] (source)	12.6 (1)
EC ₅₀ algae (72 h) [mg/l] (source)	229 (1)

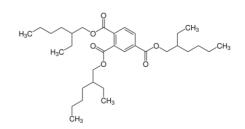


Common name (CAS No.)

Capacitor type occurrence:

Trioctyl trimellitate (3319-31-1)

Microwaves



Structural formula:

Classification in recycling

Substance of con- cern based on H- statements?	Easily biodegrada- ble?	CMT?	Substance of con- cern in recycling?
Suspected		Yes	Suspected

Physical properties

Molar mass [g/mol] (source)	546.78 (1)
Density (20 °C) [g/cm ³] (source)	0.988 (1)
Melting point [°C] (source)	-43 (1)
Boiling point [°C] (source)	414 (1)
Vapour pressure (20 °C) [hPa] (source)	<0.1 (1)
Ignition temperature [°C] (source)	410 (1)

Stability in the environment

Biodegradable according to REACH dossier	Persistence, bioaccumulation, toxicity ac- cording to the ECHA?
	Under development under SEV
Degradation products, Eawag Biocatalysis/Bio	degradation database
Unknown	

Distribution in the environment

Water solubility 25 °C [mg/l] (source)	Octanol/water partition coef- ficient log Kow (source)	BCF [I/kg wet mass] (source)
0.1 (1)	11.59 (6)	18.96 (6)

Toxicity

LD ₅₀ oral, rat [mg/kg] (source)	
LC ₅₀ fish (96 h) [mg/l] (source)	
LC50 crustaceans (48 h) [mg/l] (source)	
EC ₅₀ crustaceans (48 h) [mg/l] (source)	
EC ₅₀ algae (72 h) [mg/l] (source)	



B Substance lists for the laboratory analysis

B.1 Explanations on the substance lists for the analysis

The tables in this chapter list all substances that should be analysed by the commissioned laboratory. All the substances that could possibly be found in capacitors according to the results of the literature review are listed. There are some cases where substance groups are known that could not be analysed in the laboratory. The tables list all substances that have been found in the literature in connection with capacitors, even those whose presence in capacitors is not guaranteed. For the tables with the substances which are proven to be present in capacitors, please refer to the results and in particular chapter 5.2.

The allocation of the substances to the capacitor types corresponds to the knowledge gained through the literature search. Considering the variety of materials, some substances may also be used in capacitor types other than those listed here.

B.2 Non-polarised cylindrical capacitors

Non-polarised cylindrical capacitors are the historical field of application of polychlorinated biphenyls (PCBs). All substances that may be present in them are listed in Table 87.

Chemical designation	Abbrevi- ation	CAS No.	Concerning in recycling
1-Chloronaphthalene (chlorinated naphthalenes)		90-13-1	Yes
1-Methylnaphthalene		90-12-0	Yes
1,2,4-Trimethylbenzene, pseudocumene		95-63-6	Yes
1,2,5-Trimethylbenzene, mesitylene		108-67-8	Yes
2-methylnaphthalene		91-57-6	Yes
3-Methylcholanthrene		56-49-5	Yes
Acenaphthene		83-32-9	Yes
Benzyltoluene	BT	27776-01-8	Yes
Biphenyl		92-52-4	Yes
Boric acid		11113-50-1	Yes
Butylated hydroxyanisole	BHA, E320	25013-16-5	Yes
Dibutyl phthalate	DBP	84-74-2	Yes
Diisobutyl phthalate	DIBP	84-69-5	Yes
Diphenylmethane		101-81-5	Yes
Fluorene		86-73-7	Yes
Isopropylbiphenyl		25640-78-2	Yes

Table 87: Substances which may be present in non-polarised cylindrical capacitors according to
literature



Chemical designation	Abbrevi- ation	CAS No.	Concerning in recycling
Naphthalene		91-20-3	Yes
Phenanthrene		85-01-8	Yes
Phenyl xylyl ethane, 4-(1-phenylethyl)-o-xylol	PXE	6196-95-8	Yes
Polychlorinated biphenyls	PCB	1336-36-3	Yes
Anthracene		120-12-7	Suspected
Dibenzyltoluene	DBT	26898-17-9	Suspected
1-Decene		872-05-9	No
1-Dodecene		112-41-4	No
1-Tetradecene		1120-36-1	No
Dioctyl phthalate		117-84-0	No
Castor oil		8001-79-4	No
Soybean oil		None	No
Triacetin		102-76-1	No
Dioctyl phthalate		117-84-0	No

B.3 Electrolytic capacitors

All substances which could be present in aluminium e-caps according to literature research are listed in Table 88.

Table 88: Substances which may be present in e-caps according to literat	ure
--	-----

Chemical designation	Abbre- viation	CAS No.	Concerning in recycling
Boric acid		11113-50-1	Yes
Dimethylacetamide	DMA, DMAc	127-19-5	Yes
Dimethylformamide	DMF	68-12-2	Yes
N-Methylpyrrolidone	NMP	872-50-4	Yes
Ammonium pentaborate		12007-89-5	Suspected
2,3,5-Trihydroxybenzoic acid		33580-60-8	Assessment not possible
2,3,6-Trihydroxybenzoic acid		16534-78-4	Assessment not possible
2,4,5-Trihydroxybenzoic acid		610-90-2	Assessment not possible
1,2-Benzenedicarboxylic acid		88-99-3	No
1,3-Benzenedicarboxylic acid		121-91-5	No
1,4-Benzenedicarboxylic acid	TPA	100-21-0	No
2-Hydroxybenzoic acid, salicylic acid		69-72-7	No
2,3,4-Trihydroxybenzoic acid		610-02-6	No
2,4,6-Trihydroxybenzoic acid		83-30-7	No
3,4,5-Trihydroxybenzoic acid		149-91-7	No
2,4-Dihydroxybenzoic acid		89-86-1	No
2-Toluic acid		118-90-1	No



Chemical designation	Abbre- viation	CAS No.	Concerning in recycling
3-Toluic acid		99-04-7	No
4-Toluic acid		99-94-5	No
Acetophenone		98-86-2	No
γ-Butyrolactone	GBL	96-48-0	No
Ethylene glycol, ethane-1,2-diol	MEG	107-21-1	No
Molybdenum tungstic acid		12027-12-2	No
Phosphotungstic acid		1343-93-7	No
Polyethylene glycol	PEG	25322-68-3	No
Silicotungstic acid		12027-38-2	No
Triethylamine		121-44-8	No

B.4 Microwave capacitors

All substances used in microwave capacitors according to literature research are listed in Table 89.

Chemical designation	Abbrevi- ation	CAS No.	Concerning in recycling
2,6-Diisopropylnaphthalene		24157-81-1	Yes
Diisodecyl phthalate	DIDP	26761-40-0	Suspected
Trioctyl trimellitate		3319-31-1	Suspected
1,1-Bis(4-methylphenyl)ethane		530-45-0	No, observe
4-Isopropylbiphenyl	IB	7116-95-2	No, observe
1,1-Diphenylethane, diarylethene		612-00-0	Assessment not possible
1,2-Dimethyl-4-(phenylmethyl)benzene		13540-56-2	Assessment not possible
Other alkylated biphenyls		-	Assessment not possible
Diarylethene, 1,1-diphenylethane		612-00-0	Assessment not possible
1-Methyl-4-(phenylmethyl)benzene		620-83-7	No
1,1-Bis(3,4-dimethylphenyl)ethane		1742-14-9	No
2,2'-Dimethylbiphenyl		605-39-0	No
3,4-Epoxy cyclohexane carboxylic acid-(3,4- epoxycyclohexyl methyl ester)		2386-87-0	No
Bis(7-methyloctyl)phthalate		20548-62-3	No
Diisononyl phthalate	DINP	68515-48-0	No



B.5 Unknown capacitor type

For a number of substances, references were found in the literature to the usage of capacitors whereby the specific capacitor type was not specified. All these substances are listed in Table 90. The quality of the literature references is somewhat difficult to estimate in this group. They originate in part from poorly differentiated lists with an unclear research background or are references in literature sources that cannot be clearly assigned to any capacitor type. In order to limit the selection to relevant substances, two criteria are used for the inclusion of substances in Table 90:

- 1. The source material is good with regard to the use of the substance in small capacitors.
- 2. The substance is concerning in recycling according to the established classification.

A substance must meet both criteria for inclusion in the list of substances of concern.

Chemical designation	Abbrevi- ation	CAS No.	Concerning in recycling
Butyl phosphate (tributyl phosphate)		126-73-8	Yes
Chlorinated naphthalenes		25586-43-0	No
Diethylhexyl phthalate	DOP, DEHP	117-81-7	Yes
Ditolyl ether		28299-41-4	Yes
Hexabromobenzene		87-82-1	Yes
Short chain chlorinated paraffins		85535-84-8	Yes
N-Methylacetamide		79-16-3	Yes
N-Methylformamide		123-39-7	Yes
Triphenyl phosphate		115-86-6	Yes
Medium chain chlorinated paraffins		85535-85-9	No, observe
2-Chloronaphthalene (chlorinated naphthalenes)		91-58-7	No
Acetonitrile		75-05-8	No
Adipic acid		124-04-9	No
Malic acid		617-48-1	No
Succinic acid (butanedioic acid)		110-15-6	No
Diethylamine	DEA	109-89-7	No
Diethyl phthalate		84-66-2	No
Dimethyl phthalate		131-11-3	No
Ethanolamine		141-43-5	No
Mineral oil		-	No
Tributylamine		102-82-9	No

Table 90: Substances which may be found in unspecified capacitors



C Laboratory reports of analyses

C.1 Sample designations, PCB and elemental analysis results



' Bachema AG Analytische Laboratorien

Schlieren, 09. Juli 2018 EA Büro für Umweltchemie Schaffhauserstrasse 21 8006 Zürich

Untersuchungsbericht

(inkl. Daten von früheren Aufträgen)

Objekt: Kondensatoren-Analyse

Bachema AG Rütistrasse 22	Auftrags-Nr. Bachema	201805939
CH-8952 Schlieren	Proben-Nr. Bachema	25044, 25048-25050, 25054-25055
Telefon +41 44 738 39 00	Tag der Probenahme	
Telefax +41 44 738 39 90	Eingang Bachema	19. Juni 2018 - 27. Juni 2018
info@bachema.ch www.bachema.ch	Probenahmeort	
Chemisches und	Entnommen durch	Büro für Umweltchemie
mikrobiologisches		
Labor für die Prüfung von Umweltproben	Auftraggeber	Büro für Umweltchemie, Schaffhauserstrasse 21, 8006 Zürich
(Wasser,Boden, Abfall, Recyclingmaterial)	Rechnungsadresse	Büro für Umweltchemie, Schaffhauserstrasse 21, 8006 Zürich
Akkreditiert nach	Rechnung zur Visierung	Büro für Umweltchemie, Schaffhauserstrasse 21, 8006 Zürich
STS-Nr. 0064	Bericht an	Büro für Umweltchemie, D. Savi, Schaffhauserstrasse 21, 8006 Zürich
	Bericht per e-mail an	Büro für Umweltchemie, D. Savi, d.savi@umweltchemie.ch

Freundliche Grüsse BACHEMA AG



Olaf Haag Dipl. Natw. ETH





, Bachema AG Analytische Laboratorien

Objekt:

Auftraggeber: Auftrags-Nr. Bachema: Kondensatoren-Analyse Büro für Umweltchemie 201805939

Probenübersicht

Bachem	a-Nr.	Auftrags- Nr. Bachema	Probenbezeichnung	Probenahme / Eingang Labor
15907	F	201803937	1 KG	/ 24.04.18
15908	F	201803937	2 LCD	/ 24.04.18
15909	F	201803937	2 LCD (Rückstellprobe)	/ 24.04.18
20919	F	201803937	3.1 MW	/ 24.05.18
20920	F	201803937	3.2 MW	/ 24.05.18
20921	F	201803937	5.1 HKG	/ 24.05.18
22933	F	201803937	6 HHG	/ 05.06.18
25044	F	201805939	5.2a HKG	/ 19.06.18
25048	F	201805939	5.2b HKG (Rückstellprobe)	/ 19.06.18
25050	F	201805939	7a Netz	/ 19.06.18
25054	F	201805939	7b Netz (Rückstellprobe)	/ 19.06.18
15910	W	201803937	Eluat aus 2 LCD	/ 24.04.18
25049	W	201805939	Eluat aus 5.2b HKG	/ 27.06.18
25055	W	201805939	Eluat aus 7b Netz	/ 27.06.18

Bachema AG Rütistrasse 22 CH-8952 Schlieren

Telefon +41 44 738 39 00 Telefax +41 44 738 39 90 info@bachema.ch www.bachema.ch

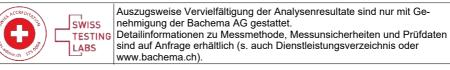
Chemisches und mikrobiologisches Labor für die Prüfung von Umweltproben (Wasser, Boden, Abfall, Recyclingmaterial) Akkreditiert nach ISO 17025 STS-Nr. 0064

Wasserprobe
Feststoffprobe
Trockensubstanz
Bei den Messresultaten ist der Wert nach dem Zeichen < (kleiner als) die
Bestimmungsgrenze der entsprechenden Methode.
Die mit * bezeichneten Analysen fallen nicht in den akkreditierten Bereich
der Bachema AG oder sind Fremdmessungen.

Akkreditierung

W

F TS <







. Bachema AG Analytische Laboratorien

Objekt:

Auftraggeber: Auftrags-Nr. Bachema: Kondensatoren-Analyse Büro für Umweltchemie 201805939

PCB mg/kg <0.5	Probenbezeichnung		1 KG	2 LCD	3.1 MW	3.2 MW	
PCB mg/kg <0.5 <0.5 <0.5 PCB 28 mg/kg <0.5	Proben-Nr. Bachema Tag der Probenahme		15907	15908	20919	20920	
PCB 52 mg/kg <0.5 <0.5 <0.5 PCB 101 mg/kg <0.5	•						
PCB 101 mg/kg <0.5 <0.5 <0.5 PCB 118 mg/kg <0.5	PCB 28	mg/kg	<0.5		<0.5	<0.5	
PCB 118 mg/kg <0.5 <0.5 <0.5 PCB 138 mg/kg <0.5	PCB 52	mg/kg	<0.5		<0.5	<0.5	
PCB 138 mg/kg <0.5 <0.5 <0.5 PCB 153 mg/kg <0.5	PCB 101	mg/kg	<0.5		<0.5	<0.5	
PCB 153 mg/kg <0.5 <0.5 <0.5 PCB 180 mg/kg <0.5	PCB 118	mg/kg	<0.5		<0.5	<0.5	
PCB 180 mg/kg <0.5 <0.5 <0.5 PCB Summe (gemäss mg/kg <20	PCB 138	mg/kg	<0.5		<0.5	<0.5	
PCB Summe (gemäss mg/kg <20 <20 <20	PCB 153	mg/kg	<0.5		<0.5	<0.5	
	PCB 180	mg/kg	<0.5		<0.5	<0.5	
	PCB Summe (gemäss ChemRRV)	mg/kg	<20		<20	<20	
PCB Typisierung kein PCB- Nachweis kein PCB- Nachweis Nachweis Nachweis	PCB Typisierung						
Drganische Non-Target-Analytik	Organische Non-Target-Anal	ytik					
GC-MS Identifikation (nach Extraktion mit Cyclohexan/Ethylacetat)s. Anhangs. Anhangs. Anhang	Extraktion mit		s. Anhang	s. Anhang	s. Anhang	s. Anhang	
	Probenhezeichnung		5 1 HKG	5 22 HKG	6 1110	7a Notz	
Prohenbezeichnung 51 HKG 523 HKG 6 HHG 73 Netz	U U						
Probenbezeichnung 5.1 HKG 5.2a HKG 6 HHG 7a Netz	Proben-Nr Bachema		20921	25044	22933	25050	

Bachema AG Rütistrasse 22 CH-8952 Schlieren

Telefon +41 44 738 39 00 Telefax +41 44 738 39 90 info@bachema.ch www.bachema.ch

Chemisches und mikrobiologisches Labor für die Prüfung von Umweltproben (Wasser, Boden, Abfall, Recyclingmaterial) Akkreditiert nach ISO 17025 STS-Nr. 0064

Probenbezeichnung		5.1 HKG	5.2a HKG	6 HHG	7a Netz	
Proben-Nr. Bachema Tag der Probenahme		20921	25044	22933	25050	
РСВ						
PCB 28	mg/kg	3.2		<0.5		
PCB 52	mg/kg	1.2		<0.5		
PCB 101	mg/kg	<0.5		<0.5		
PCB 118	mg/kg	<0.5		<0.5		
PCB 138	mg/kg	<0.5		<0.5		
PCB 153	mg/kg	<0.5		<0.5		
PCB 180	mg/kg	<0.5		<0.5		
PCB Summe (gemäss ChemRRV)	mg/kg	38		<20		
PCB Typisierung		Aroclor 1242 oder Clophen A 30		kein PCB- Nachweis		
Organische Non-Target-Anal	ytik					
GC-MS Identifikation (nach Extraktion mit Cyclohexan/Ethylacetat)		s. Anhang	s. Anhang	s. Anhang	s. Anhang	





. Bachema AG Analytische Laboratorien

Objekt:

Auftraggeber: Auftrags-Nr. Bachema: Kondensatoren-Analyse Büro für Umweltchemie 201805939

Eluat aus 2 LCD	Eluat aus 5.2b HKG	Eluat aus 7b Netz			
15910	25049	25055			
<u> </u>					
<0.005	0.00095	0.00057			
98.3	262	59.8			
s. Anhang	s. Anhang	s. Anhang			
	LCD 15910 <0.005 98.3	LCD 5.2b HKG 15910 25049 <0.005	LCD 5.2b HKG 7b Netz 15910 25049 25055 <0.005	LCD 5.2b HKG 7b Netz 15910 25049 25055 <0.005	LCD 5.2b HKG 7b Netz 15910 25049 25055 <0.005

Bachema AG Rütistrasse 22 CH-8952 Schlieren

Telefon +41 44 738 39 00 Telefax +41 44 738 39 90 info@bachema.ch www.bachema.ch

Chemisches und mikrobiologisches Labor für die Prüfung von Umweltproben (Wasser, Boden, Abfall, Recyclingmaterial) Akkreditiert nach ISO 17025 STS-Nr. 0064





C.2 Sample preparation description

bachema

Bachema AG Analytische Laboratorien

Objekt:

Kondensatoren-Analyse

Auftraggeber: Auftrags-Nr. Bachema: Büro für Umweltchemie 201803937

Beurteilung

Kommentar zur Probe "2 LCD":

Wir erhielten die Probe "2 LCD" aufgeteilt in zwei Honiggläser. Die beiden Gläser wurden durch uns wie folgt verwendet:

a) Bachema Nr. 15908, Probe "2 LCD":

Die gesamte Probe wurde mit organischem Lösungsmittel extrahiert. Der Extrakt wurde für die GCMS-Analyse mit Identifikation verwendet. Die Ergebnisse beziehen sich auf diese Gesamtprobe.

Bachema AG Rütistrasse 22 CH-8952 Schlieren

Telefon +41 44 738 39 00 Telefax +41 44 738 39 90 info@bachema.ch www.bachema.ch

Chemisches und mikrobiologisches Labor für die Prüfung von Umweltproben (Wasser,Boden, Abfall, Recyclingmaterial) Akkreditiert nach ISO 17025 STS-Nr. 0064

b) Bachema Nr. 15909, Probe "2 LCD":

Die gesamte Probe wurde zur Herstellung eines Eluats verbraucht.
 Eluat siehe Probe Nr. 15910.

c) Bachema Nr. 15910, Eluat aus 15909:

Die gesamte Probe wurde mit Wasser im Verhältnis von 1:10 eluiert.

Das Eluat wurde für die Bestimmung von Bor und Wolfram sowie für das LCMS-Screening verwendet. Die Ergebnisse beziehen sich auf dieses Eluat.

Bezogen auf die originale Gesamtprobe müssen die Resultate mit einem Faktor von 10 multipliziert werden.

Da es sich hier um ein wässriges Eluat handelt, wurden in dieser Probe nur die wasserlöslichen Anteile erfasst!

Schlieren, 11. Juni 2018

201803937 / 11. Juni 2018

30 October 2020

Seite 1/1



Bachema AG Analytische Laboratorien

<u>201805939</u>

Analyse von Kondensatoren

Setting:

Setting identisch mit Auftrag 201803937, Probe «2 LCD»:

Siehe File Beschrieb.docx im Auftrag 201803937.

Proben:

Proben 5a und 5b (also 25044 und 25048) sind identisches Material. Proben 7a und 7b (also 25050 und 25054) sind ebenfalls identisches Material. Wie im letzten Auftrag werden die a-Proben für den organischen Auszug und die b-Proben für das Eluat verwendet.

Vorgehen:

Praktisch identisch mit Auftrag 201803937. Siehe dort.

Bachema AG Rütistrasse 22 CH-8952 Schlieren

Telefon +41 44 738 39 00 Telefax +41 44 738 39 90 info@bachema.ch www.bachema.ch

Chemisches und mikrobiologisches Labor für die Prüfung von Umweltproben (Wasser, Boden, Abfall, Recyclingmaterial) Akkreditiert nach ISO 17025 STS-Nr. 0064

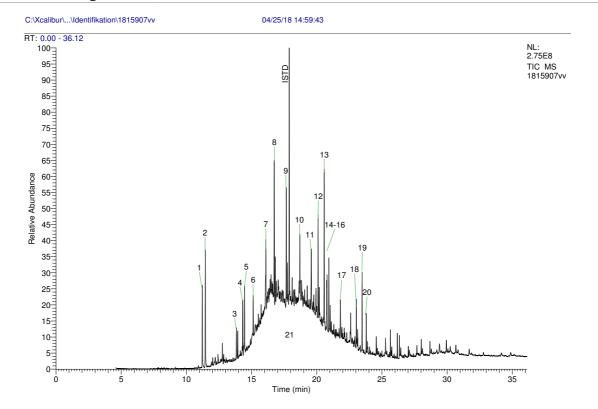
- 25044: Gemäss Auftrag 201803937 Beschrieb.docx. Einwaage: 289.9g in 400 ml CH/EEE, entspricht 0.72 g / ml. Extrakt ist klar und braun. Laden auf GCMS 1:50 in CH-ISTD, entspricht 0.0145 g, File 1825044D.
 25050: Einwaage: 98.21g in 200 ml CH/EEE, entspricht 0.49 g / ml
 - Extrakt ist klar und hellbraun. Laden auf GCMS 1:5 in CH-ISTD, entspricht 0.0982 g, File 1825050C.
- 25048 und 25054: Mit Beisszange identisch zerlegen wie 25044 und 25080. Daraus werden die Eluate 25049 und 25055 hergestellt. Siehe dazu 201803937.
- 25049: Gemäss Auftrag 201803937 Beschrieb.docx. Einwaage: 279.5 g in 2.0 Liter Wasser, entspricht nicht 1:10. Muss noch verdünnt werden. 700ml Extrakt + 278 ml Wasser, ergeben ein Eluat 1:10, also 0.10 g / ml. Extrakt ist bräunlichgelb, trübe. pH = 7-8.
- 25055: Einwaage: 92.35 g in 0.923 Liter Wasser, entspricht 1:10, entspricht 0.100 g / ml. Extrakt ist gelb und flockig. pH = 5-6.
 - Nach 17 Std. sind die einzelnen Schichten relativ gut zerfallen. Die Probe wird kurz geschüttelt und aufgeteilt in 100ml PET (Anorg.), GC-100 (LCMS), und GC-500 (Rückstell).

27.06.2018 / U. Maier





C.3 Laboratory reports of mixed samples



C.3.1 Refrigerators, air conditioners and freezers



Bachema AG Analytische Laboratorien

Objekt:

Auftraggeber: Auftrags-Nr. Bachema: Kondensatoren-Analyse Büro für Umweltchemie 201803937

Anhang GC-MS Identifikation (nach Extraktion mit Cyclohexan/Ethylacetat)

Proben-Nr. Ba Probenbezeicl		15907 1 KG
Prüfmethode	Extraktion: GC:	Schüttelextraktion mit Cyclohexan / Ethylacetat. Teknokroma Sapiens-X5MS, 30m x 0.25mm, Film 0.25µm
	MS:	70eV, m/z 40 - 550

Resultate

Peak Nr.	CAS Nr.	Substanz	Fit (%)	Kommentar	Konz. [mg/kg]
1	90-12-0	1-Methylnaphthalin	94	oder Isomer	5000
2	91-57-6	2-Methylnaphthalin	93	oder Isomer	8000
3	29956-99-8	Di-tert-octyl Disulfide	74	unsicher	2000
4	620-83-7	p-Benzyltoluol	91	oder Isomer	3000
5	620-47-3	m-Benzyltoluol	92	oder Isomer	4000
6		unbekannte Verbindung			2000
7	25360-09-2	tert-Hexadecanethiol	75	unsicher	4000
8		unbekannte Verbindung			9000
9		unbekannte Verbindung			5000
ISTD	16696-65-4	(1,11-Dibromoundecane)		interner Standard	15000
10		unbekannte Verbindung			4000
11	NA	Cyclohexylmethyl tridecyl ester Sulfurous acid (schweflige Säure)	75	unsicher	4000
12		unbekannte Verbindung			7000
13	2386-87-0	3,4-Epoxycyclohexylmethyl 3,4- epoxycyclohexanecarboxylate	84	oder Isomer	10000
14	2386-87-0	3,4-Epoxycyclohexylmethyl 3,4- epoxycyclohexanecarboxylate	79	oder Isomer	3000
15	2386-87-0	3,4-Epoxycyclohexylmethyl 3,4- epoxycyclohexanecarboxylate	79	oder Isomer	3000
16	55255-73-7	2,2,4,10,12,12-hexamethyl-7- (3,5,5-trimethylhexyl)-6-Tridecene	75	oder ähnliche Verbindung	4000
17		unbekannte Verbindung			3000
18		unbekannte Verbindung			3000
19	94-28-0	Triethylene glycol bis(2- ethylhexanoate)	80		5000
20		unbekannte Verbindung			2000
21		Kohlenwasserstoffgemisch		RT 12-24 min	n/q

Fit

Gibt an, wie genau das Spektrum der Probensubstanz mit einem Referenzspektrum übereinstimmt.

99 = identisch

>90 = sehr gute Übereinstimmung
>70 = mässige Übereinstimmung
n/q = nicht quantifizierbar

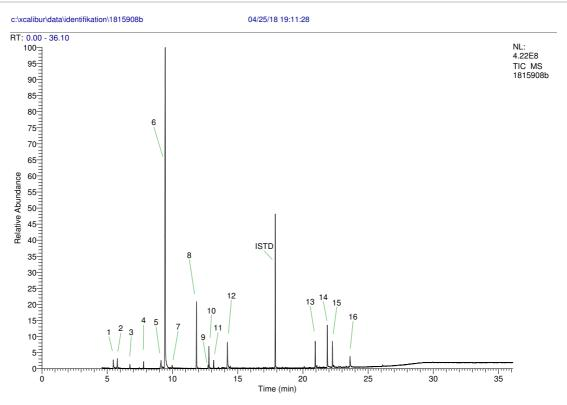
Konz.

Bei den Konzentrationsangaben handelt es sich um Werte, welche anhand der Konzentration des internen Standards 1,11-Dibromundekan geschätzt wurden. Da sich die einzelnen Verbindungen bei Extraktion, Chromatografie und Detektion unterschiedlich verhalten, kann der wahre Wert um Grössenordnungen vom angegebenen Schätzwert abweichen.

Kopie von 201803937_15907_2333-275078315.xlsx / 22.05.2018

1/1





C.3.2 PC and TV flat screens



. Bachema AG Analytische Laboratorien

Objekt:

Auftraggeber: Auftrags-Nr. Bachema: Kondensatoren-Analyse Büro für Umweltchemie 201803937

Anhang GC-MS Identifikation (nach Extraktion mit Cyclohexan/Ethylacetat)

Proben-Nr. Ba Probenbezeic		15908 2 LCD
Prüfmethode	Extraktion:	Schüttelextraktion mit Cyclohexan / I

GC: MS: Schüttelextraktion mit Cyclohexan / Ethylacetat. Teknokroma Sapiens-X5MS, 30m x 0.25mm, Film 0.25µm 70eV, m/z 40 - 550

Resultate

Peak Nr.	CAS Nr.	Substanz	Fit (%)	Kommentar	Konz. [mg/kg]
1	111-46-6	Diethylenglycol	95		20
2	108-95-2	Phenol	93		20
3	104-76-7	2-Ethylhexanol	92		7
4	617-94-7	α,α-Dimethyl-benzylalkohol	89		10
5	65-85-0	Benzoesäure	92		30
6	112-34-5	Diethylenglycol-butylether	94		1000
7		unbekannte Verbindung			6
8	91-23-6	1-Methoxy-2-nitrobenzol	96	oder Isomer	100
9	99-03-6	3-Aminoacetophenone	89	oder Isomer	6
10	94-33-7	2-Hydroxyethylbenzoat	93		40
11	121-89-1	3-Nitroacetophenon	94		20
12	619-73-8	4-Nitro-benzylalkohol	93		70
ISTD	16696-65-4	1,11-Dibromoundekan	93	interner Standard	300
13		unbekannte Verbindung			50
14		unbekannte Verbindung			80
15		unbekannte Verbindung			50
16		unbekannte Verbindung			30

Chemisches und mikrobiologisches Labor für die Prüfung von Umweltproben (Wasser, Boden, Abfall, Recyclingmaterial) Akkreditiert nach ISO 17025 STS-Nr. 0064

Bachema A Rütistrasse 2 CH-8952 Schliere

Telefo +41 44 738 39 0 Telefa +41 44 738 39 5 info@bachema.o www.bachema.o

Gibt an, wie genau das Spektrum der Probensubstanz mit einem Referenzspektrum übereinstimmt.

99 = identisch

>90 = sehr gute Übereinstimmung

>70 = mässige Übereinstimmung

Konz.

Fit

Bei den Konzentrationsangaben handelt es sich um Werte, welche anhand der Konzentration des internen Standards 1,11-Dibromundekan geschätzt wurden. Da sich die einzelnen Verbindungen bei Extraktion, Chromatografie und Detektion unterschiedlich verhalten, kann der wahre Wert um Grössenordnungen vom angegebenen Schätzwert abweichen.



Bachema AG



bachema

Analytische Laborat										
Objekt: Auftraggeber: Auftrags-Nr. Bachema:		Kondensatoren-Analyse Bior für Umweitchemie 201803937								
Anhang L0	CMS Screen	ing - Erge	ebnisse	des No	n-Target-Sc	reenings				
Proben-Nr. Bac Probenbezeich		15910 Eluat aus 15909 ("2LCD")								
	MS: Auswertung:	Automatisierte	Non-Targe	t Peaksuche	mit Threshold 200	0 in "Masterview" - I	Elektrospray-Ionisation, Messzyklus: Kontrollprobe: Elutionsblank			
Positiver Ionisa	tionsmodus - grös			,.		meniormeivomersa	ge mit maximal C50 H100 N10 O10 S			
Positiver Ionisa Nr. (N/P = negative/ positive Ionisierung)		sste 10 Peaks	von insges	,.	undenen Peaks automatisierte Summenformel-	Güte der Summenformel- vorhersage 0 (gering) bis 100 (hoch)	ge mit maximal CS0 H100 N10 O10 S			
Nr. (N/P = negative/ positive lonisierung) P001		sste 10 Peaks gemessene	von insges	amt 370 gefi Intensität 1942223	automatisierte Summenformel- vorhersage C11H18O4	Güte der Summenformel- vorhersage 0 (gering) bis				
Nr. (N/P = negative/ positive lonisierung) P001 P002	Name 215.1281 / 9.19 229.1436 / 10.38	sste 10 Peaks gemessene Masse	von insges RT [min] 9.19	amt 370 gefr Intensität 1942223 1842718	automatisierte Summenformel- vorhersage C11H18O4 C12H20O4	Güte der Summenformel- vorhersage 0 (gering) bis 100 (hoch) 83 81	Kommentar Gruppe aus 4 Peaks mit gleicher R			
Nr. (N/P = negative/ positive lonisierung) P001 P002 P003	Name 215.1281 / 9.19 229.1436 / 10.38 297.1676 / 12.85	gemessene Masse 215.1281 229.1436 297.1676	von insges RT [min] 9.19 10.38 12.86	amt 370 gefr Intensität 1942223 1842718 1345319	automatisierte Summenformel- vorhersage C11H18O4 C12H20O4 C12H20O4 C12H2006O3	Güte der Summenformel- vorhersage 0 (gering) bis 100 (hocch) 83 81 90	Kommentar Gruppe aus 4 Peaks mit gleicher R			
Nr. (N/P = negative/ positive lonisierung) P001 P002 P003 P004	Name 215.1281/9.19 229.1436/10.38 297.1676/12.85 273.1698/10.32	gemessene Masse 215.1281 229.1436 297.1676 273.1698	von insges RT [min] <u>9.19</u> 10.38 12.86 10.32	amt 370 gefr Intensität 1942223 1842718 1345319 823143	automatisierte Summenformel- vorhersage C11H1804 C12H2004 C12H20N603 C14H2405	Güte der Summenformel- vorhersage 0 (gering) bis 100 (hoch) 83 81 90 77	Kommentar			
Nr. (N/P = negative/ positive lonisierung) P001 P002 P003 P004 P005	Name 215.1281/9.19 229.1436/10.38 297.1676/12.85 273.1698/10.32 259.1546/9.19	gemessene Masse 215.1281 229.1436 297.1676 273.1698 259.1547	von insges RT [min] 10.38 12.86 10.32 9.19	amt 370 gefr Intensität 1942223 1842718 1345319 823143 758706	automatisierte Summenformel- vorhersage C11H1804 C12H2004 C12H2004 C12H2004 C13H2205	Güte der Summenformel- vorhersage 0 (gering) bis 100 (hoch) 81 90 77 77	Kommentar Gruppe aus 4 Peaks mit gleicher R Gruppe aus 7 Peaks mit gleicher R Gruppe aus 4 Peaks mit gleicher R Gruppe aus 4 Peaks mit gleicher R			
Nr. (N/P = negative/ positive lonisierung) P001 P002 P003 P004 P005 P006	Name 215.1281/9.19 229.1436/10.38 297.1676/12.85 273.1698/10.32 259.1546/9.19 313.1624/10.32	gemessene Masse 215.1281 229.1436 297.1676 273.1698 259.1547 313.1624	RT [min] 9.19 10.38 12.86 10.32 9.19 10.32	amt 370 gefn Intensität 1942223 1842718 1345319 823143 758706 723332	automatisierte Summenformel- vorhersage C11H1804 C12H2004 C12H2004603 C14H2405 C13H2205 C13H2205 C13H2208604	Güte der Summenformel- vorhersage 0 (gering) bis 100 (hoch) 81 90 77 76	Kommentar Gruppe aus 4 Peaks mit gleicher R Gruppe aus 7 Peaks mit gleicher R Gruppe aus 2 Peaks mit gleicher R Gruppe aus 4 Peaks mit gleicher R			
Nr. (N/P = negative/ positive lonisierung) P001 P002 P003 P004 P005 P006 P007	Name 215.1281/9.19 229.1436/10.38 297.1676/12.85 273.1698/10.32 259.1546/9.19 313.1624/10.32 269.1361/10.39	gemessene Masse 215.1281 229.1436 297.1676 273.1698 259.1547 313.1624 269.1361	RT [min] 9.19 10.38 12.86 10.32 9.19 10.32 10.32 10.32	amt 370 gefn Intensität 1942223 1842718 1345319 823143 758706 723332 712040	automatisierte Summenformel- vorhersage C11H1804 C12H2004 C12H2004 C12H2005 C13H2205 C13H2205 C12H20N604 C10H16N603	Güte der Summenformel- vorhersage 0 (gering) bis 100 (hoch) 81 90 77 77 76 80	Kommentar Gruppe aus 4 Peaks mit gleicher R' Gruppe aus 7 Peaks mit gleicher R' Gruppe aus 4 Peaks mit gleicher R' Gruppe aus 4 Peaks mit gleicher R'			
Nr. (N/P = negative/ positive lonisierung) P001 P002 P003 P004 P005 P006 P007 P008	Name 215.1281 / 9.19 229.1436 / 10.38 297.1676 / 12.85 273.1698 / 10.32 259.1546 / 9.19 313.1624 / 10.32 269.361 / 10.39 185.1149 / 8.65	gemessene Masse 215.1281 229.1436 297.1676 273.1698 259.1547 313.1624 269.1361 185.1149	RT [min] 9.19 10.38 12.86 10.32 9.19 10.32 10.39 8.65	amt 370 gefr Intensität 1842718 1842718 1842718 1842718 1842718 788706 723332 712040 648383	automatisierte Summenformel- vorhersage C11H1804 C12H2004 C12H2004 C12H200603 C14H2405 C13H2205 C12H200604 C10H16N603 C10H16N603	Güte der Summenformel- vorhersage 0 (gering) bis 100 (hoch) 83 81 90 77 77 76 80 45	Kommentar Gruppe aus 4 Peaks mit gleicher R' Gruppe aus 7 Peaks mit gleicher R' Gruppe aus 2 Peaks mit gleicher R' Gruppe aus 2 Peaks mit gleicher R' Gruppe aus 2 Peaks mit gleicher R' ist evtl mit P002 verknüpft			
Nr. (N/P = negative/ positive lonisierung) P001 P002 P003 P004 P005 P006 P007	Name 215.1281/9.19 229.1436/10.38 297.1676/12.85 273.1698/10.32 259.1546/9.19 313.1624/10.32 269.1361/10.39	gemessene Masse 215.1281 229.1436 297.1676 273.1698 259.1547 313.1624 269.1361	RT [min] 9.19 10.38 12.86 10.32 9.19 10.32 10.32 10.32	amt 370 gefr Intensität 1842718 1842718 1842718 1842718 1842718 788706 723332 712040 648383	automatisierte Summenformel- vorhersage C11H1804 C12H2004 C12H2004 C12H2005 C13H2205 C13H2205 C12H20N604 C10H16N603	Güte der Summenformel- vorhersage 0 (gering) bis 100 (hoch) 81 90 77 77 76 80	Kommentar Gruppe aus 4 Peaks mit gleicher R Gruppe aus 7 Peaks mit gleicher R Gruppe aus 2 Peaks mit gleicher R Gruppe aus 4 Peaks mit gleicher R			

Negativer Ionisationsmodus - grösste 3 Peaks von insgesamt 70 gefundenen Peaks

Nr. (N/P = negative/ positive lonisierung)	Name	gemessene Masse	RT [min]	Intensität	automatisierte Summenformel- vorhersage	Güte der Summenformel- vorhersage 0 (gering) bis 100 (hoch)	Kommentar
N001	229.1434 / 12.98	229.143	12.98	1226340	C12H22O4	92	
1002	273.1703 / 12.80	273.170	12.80	1049252	C14H26O5	85	
1003	245.1384 / 10.34	245.138	10.34	926539	C12H22O5	88	
	91						

bachema

hema AG Ilytische Laboratorien

Kondensatoren-Analyse Büro für Umweltchemie 201803937

Objekt: Auftraggeber: Auftrags-Nr. Bachema:

Anhang LCMS Screening - Ergebnisse des Suspect-Screenings

Proben-Nr. Bachema: Probenbezeichnung:

15910 Eluat aus 15909 ("2LCD")

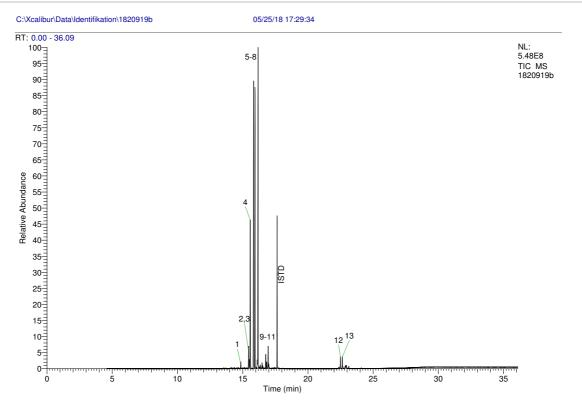
Waters Atlant TripleTOF 66 Peaksuche di Abgleich der I Abgleich mit I LC: MS Aus i (jewc.. ative lo lonisation, M els [M+H]^{*} u

ütistrasse 2 52 Schliere Telef +41 44 738 39 (+41 44 738 39

Resultate					LCI	vis suspect-	creening (erra	sst mittei- bis	hochpolare organische Verbindungen)
Trivialname	CAS-Nummer	Chemische verwandte Gruppe	Verwendet in (Literaturhinweise)	Bedenkliche Substanz?	Summenformel	wurde gefunden mit	Retentionszeit [min]	Intensităt	Bemerkung
Dimethylformamid	68-12-2	Amide	Al-Elko	Ja	C3H7NO	nicht gefunden			
Dimethylacetamid	127-19-5	Amide	Al-Elko	Ja	C4H9NO	nicht gefunden			
N-Methylacetamid	79-16-3	Amide		Ja	C3H7NO	nicht gefunden			
N-Methylformamid	123-39-7	Amide		Ja	C2H5NO	nicht gefunden			
Triethylamin	121-44-8	Amine	Al-Elko	Nein	C6H15N	[M+H]*	5.1	2573	in Spuren, Identität nicht bestätigt
Diethylamin	109-89-7	Amine		Nein	C4H11N	[M+H]*	2.1 (Totzeit)	433974	grosser Peak bei 2min, durch Standard bestätigt als Diethylamin, Konzentration in der 1:1000-er Verdünnung Eluats deutlich grösser als 10 µg/L
Ethanolamin	141-43-5	Amine		Nein	C2H7NO	nicht gefunden			
2,3,5-Trihydroxybenzoesäure	33580-60-8	Organische Säuren	Al-Elko	Einstufung nicht möglich	C7H6O5	nicht gefunden			
2,3,6-Trihydroxybenzoesäure	16534-78-4	Organische Säuren	Al-Elko	Einstufung nicht möglich	C7H6O5	nicht gefunden			
2,4,5-Trihydroxybenzoesäure	610-90-2	Organische Säuren	Al-Elko	Einstufung nicht möglich	C7H6O5	nicht gefunden			
1,2-Benzoldicarbonsäure	88-99-3	Organische Säuren	AI-Elko	Nein	C8H6O4	nicht gefunden			
1,3-Benzoldicarbonsäure	121-91-5	Organische Säuren	Al-Elko Al-Elko	Nein	C8H6O4 C8H6O4	nicht gefunden nicht gefunden			
1,4-Benzoldicarbonsäure	100-21-0	Organische Säuren							
2-Hydroxybenzoesäure, Salicylsäure	69-72-7	Organische Säuren	Al-Elko	Nein	C7H6O3	nicht gefunden			
2,3,4-Trihydroxybenzoesäure 2,4,6-Trihydroxybenzoesäure	610-02-6 83-30-7	Organische Säuren Organische Säuren	Al-Elko Al-Elko	Nein	C7H6O5 C7H6O5	nicht gefunden nicht gefunden			
3.4.5-Trihydroxybenzoesäure	149-91-7	Organische Säuren	AI-EIKO AI-EIKO	Nein	C7H6O5	nicht gefunden			
2.4-Dihydroxybenzoesäure	89-86-1	Organische Säuren	AI-EIKO AI-EIKO	Nein	C7H6O5	IN-HT	5.9	1168	in Spuren. Identität nicht bestätiot
							8.7		
Polyethylenglycol	25322-68-3	Glycole	Al-Elko	Nein	C2H4O (Monomer)	[M+H] [*]	8.7	231095	
Polyethylenglycol-2					C4H10O3	[M+H]*		359270	wahrscheinlich Quellenfragment eines grösseren Molekü
Polyethylenglycol-3					C6H14O4	[M+H]*	5.2	1534	
Polyethylenglycol-4					C8H18O5	[M+H]*	6.0	13196	
Polyethylenglycol-5					C10H22O6	[M+H]*	6.5	81890	
Polyethylenglycol-6					C12H26O7	[M+H]*	6.8	142243	
Polyethylenglycol-7					C14H30O8	[M+H]*	7.1	217672	
Polyethylenglycol-8					C16H34O9	(M+H1*	7.3	202481	
Polyethylenglycol-9					C18H38O10	(M+H)*	7.5	201982	
Polyethylenglycol-10					C20H42O11	(M+H)*	7.7	186892	
Polyethylenglycol-11					C22H46O12	(M+H)*	7.9	190260	
Polyethylenglycol-12					C24H50O13	DM+H1*	8.1	197265	
Polyethylenglycol-12					C26H54O14	(M+H)*	8.2	221065	
Polyethylenglycol-13 Polyethylenglycol-14	1			1	C28H58O15	[M+H]*	8.4	221003	
							8.5		
Polyethylenglycol-15					C30H62O16	[M+H]*		212306	
Polyethylenglycol-16					C32H66O17	[M+H]*	8.7	164684	
Polyethylenglycol-17					C34H70O18	[M+H]*	8.9	160690	
Polyethylenglycol-18					C36H74O19	[M+H]*	9.0	96634	
Polyethylenglycol-19					C38H78O20	[M+H]*	9.2	55988	
Polyethylenglycol-20					C40H82O21	(M+HI*	9.3	40309	
Polyethylenglycol-21					C42H86O22	(M+H)*	9.5	24537	
Polyethylenglycol-22					C44H90O23	(M+HI*	9.7	17489	



C.3.3 BiCai microwaves





. Bachema AG Analytische Laboratorien

Objekt:

Auftraggeber: Auftrags-Nr. Bachema: Kondensatoren-Analyse Büro für Umweltchemie 201803937

Anhang GC-MS Identifikation (nach Extraktion mit Cyclohexan/Ethylacetat)

Proben-Nr. Ba Probenbezeich		20919 3.1 MW
Prüfmethode	Extraktion:	Schüttelextraktion mit

GC: MS: Schüttelextraktion mit Cyclohexan / Ethylacetat. Teknokroma Sapiens-X5MS, 30m x 0.25mm, Film 0.25µm 70eV, m/z 40 - 550

Resultate

Peak Nr.	CAS Nr.	Substanz	Fit (%)	Kommentar	Konz. [mg/kg]
1	4957-14-6	Di-p-tolyl-methan	87	oder Isomer	5000
2	18908-70-8	Ethyl(1-phenylethyl)benzol	88		10000
3	26137-53-1	1,2,3-trimethyl-4-(1E)-1-propenyl- naphthalin	80	oder Isomer	6000
4	3075-84-1	2,2',5,5'-Tetramethylbiphenyl	85	oder ähnliche Verbindung	100000
5	3075-84-1	2,2',5,5'-Tetramethylbiphenyl	86	oder ähnliche Verbindung	200000
6	3075-84-1	2,2',5,5'-Tetramethylbiphenyl	80	oder ähnliche Verbindung	200000
7	102177-18-4	5-Ethyl-2-methyl-4,4-diphenyl-3,4- dihydro-2H-pyrrol (EMDP)	86	oder ähnliche Verbindung	5000
8	3075-84-1	2,2',5,5'-Tetramethylbiphenyl	87	oder ähnliche Verbindung	300000
9	NA	1,1'-(1-Methylethylidene)bis[4-methyl- benzol	79	oder ähnliche Verbindung	10000
10	NA	1,1'-(1-Methylethylidene)bis[4-methyl- benzol	81	oder ähnliche Verbindung	5000
11	126584-00-7	1,5,6,7-Tetramethyl-3- phenylbicyclo[3.2.0]hepta-2,6-dien	80	oder ähnliche Verbindung	20000
ISTD	16696-65-4	(1,11-Dibromoundecane)		interner Standard	100000
12		unbekannte Verbindung		vermutlich eine mehrfach aromatische Verbindung	10000
13		unbekannte Verbindung		vermutlich eine mehrfach aromatische Verbindung	8000

Mweitproben (Wasser, Boden, Abfall, Recyclingmaterial) Akkreditiert nach ISO 17025 STS-Nr. 0064

Chemisches u mikrobiologisch Labor die Prüfung v Umweltprob

Bachema Rütistrasse CH-8952 Schlie +41 44 738 39 Tele +41 44 738 39 info@bachema www.bachema

> Gibt an, wie genau das Spektrum der Probensubstanz mit einem Referenzspektrum übereinstimmt. 99 = identisch

>90 = sehr gute Übereinstimmung

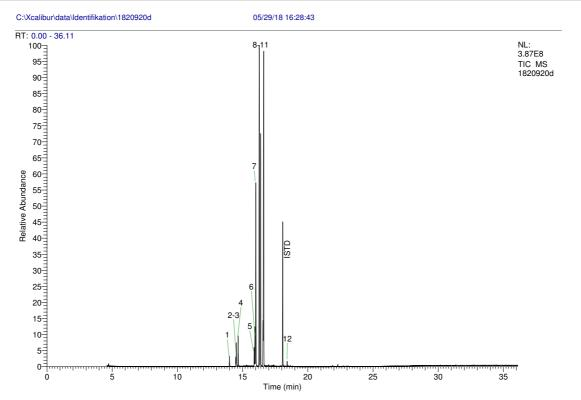
>70 = mässige Übereinstimmung

Konz.

Bei den Konzentrationsangaben handelt es sich um Werte, welche anhand der Konzentration des internen Standards 1,11-Dibromundekan geschätzt wurden. Da sich die einzelnen Verbindungen bei Extraktion, Chromatografie und Detektion unterschiedlich verhalten, kann der wahre Wert um Grössenordnungen vom angegebenen Schätzwert abweichen.







C.3.4 Microwaves of other manufacturers



Bachema AG Analytische Laboratorien

Objekt:

Auftraggeber: Auftrags-Nr. Bachema: Kondensatoren-Analyse Büro für Umweltchemie 201803937

Anhang GC-MS Identifikation (nach Extraktion mit Cyclohexan/Ethylacetat)

Proben-Nr. Ba Probenbezeicl		20920 3.2 MW
Prüfmethode	Extraktion: GC:	Schüttelextraktion mit Cyclohexan / Ethylacetat. Teknokroma Sapiens-X5MS, 30m x 0.25mm, Film 0.25µm
	MS:	70eV. m/z 40 - 550

|--|

	Peak Nr.	CAS Nr.	Substanz	Fit (%)	Kommentar	Konz. [mg/kg]
	1	612-00-0	1,1-Diphenylethan	91		7000
	2	620-83-7	1-Methyl-4-(phenylmethyl)-benzol	91	p-Benzyltoluol oder Isomer	6000
	3	713-36-0	1-Methyl-2-(phenylmethyl)-benzol	91	o-Benzyltoluol oder Isomer	20000
	4	620-47-3	1-Methyl-3-(phenylmethyl)-benzol	91	oder Isomer	20000
	5	18908-70-8	Ethyl(1-phenylethyl)benzol	90		10000
Bachema AG	6	26137-53-1	1,2,3-trimethyl-4-(1E)-1-propenyl- naphthalin	80	oder ähnliche Verbindung	30000
Rütistrasse 22	7	3075-84-1	2,2',5,5'-Tetramethylbiphenyl	97	oder ähnliche Verbindung	200000
CH-8952 Schlieren	8	3075-84-1	2,2',5,5'-Tetramethylbiphenyl	88	oder ähnliche Verbindung	300000
Telefon +41 44 738 39 00 Telefax	9	NA	1,3,5-Cycloheptatriene, 6-methyl-1-(6- methyl-1,3,5-cycloheptatrien-1-yl)-	79	oder ähnliche Verbindung	200000
+41 44 738 39 90 info@bachema.ch www.bachema.ch	10	102177-18-4	5-Ethyl-2-methyl-4,4-diphenyl-3,4- dihydro-2H-pyrrol (EMDP)	88	oder ähnliche Verbindung	30000
o	11	3075-84-1	2,2',5,5'-Tetramethylbiphenyl	87	oder ähnliche Verbindung	300000
Chemisches und mikrobiologisches	ISTD	16696-65-4	(1,11-Dibromoundecane)		interner Standard	100000
Labor für die Prüfung von	12	94571-08-1	2,3,4,4a-Tetrahydro-1α,4aβ-dimethyl- 9(1H)-phenanthron	79	oder ähnliche Verbindung	4000

Chemisches und mikrobiologisches Labor für die Prüfung von Umweltproben (Wasser, Boden, Abfall, Recyclingmaterial) Akkreditiert nach ISO 17025 STS-Nr. 0064

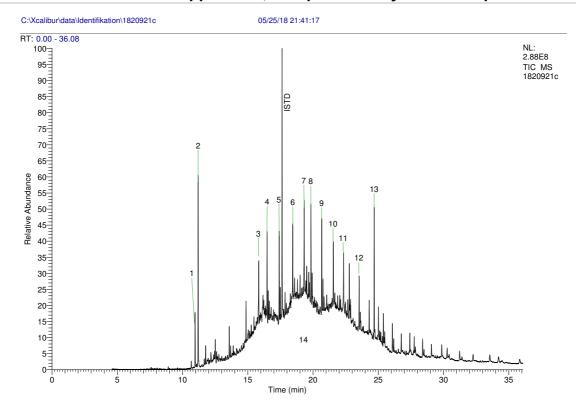
Fit Konz.

Gibt an, wie genau das Spektrum der Probensubstanz mit einem Referenzspektrum übereinstimmt. Bei den Konzentrationsangaben handelt es sich um Werte, welche anhand der Konzentration des internen Standards 1,11-Dibromundekan geschätzt wurden. Da sich die einzelnen Verbindungen bei Extraktion, Chromatografie und Detektion unterschiedlich verhalten, kann der wahre Wert um Grössenordnungen vom angegebenen Schätzwert abweichen.

201803937_20920_2333-275082870.xlsx / 01.06.2018

1/1





C.3.5 Small household appliances, non-polarised cylindrical capacitors



Bachema AG Analytische Laboratorien

Objekt:

Resultate

Auftraggeber: Auftrags-Nr. Bachema: Kondensatoren-Analyse Büro für Umweltchemie 201803937

Anhang GC-MS Identifikation (nach Extraktion mit Cyclohexan/Ethylacetat)

Proben-Nr. Bachema:		20921
Probenbezeichnung:		5.1 HKG
Prüfmethode	Extraktion: GC:	Schüttelextraktion mit Cyclohexan / Ethylaceta Teknokroma Sapiens-X5MS, 30m x 0.25mm, F

MS:

at. Film 0.25µm 70eV, m/z 40 - 550

Pe	eak Nr.	CAS Nr.	Substanz	Fit (%)	Kommentar	Konz. [mg/kg]
	1	91-57-6	2-Methyl-naphthalin	93	oder Isomer	900
	2	90-12-0	1-Methyl-naphthalin	94	oder Isomer	4000
	3	NA	Butyl cyclohexylmethyl ester Sulfurous acid (schweflige Säure)	77	oder Isomer	1000
	4		unbekannte Verbindung		vermutlich ein verzeweigtes Alkan	2000
	5		unbekannte Verbindung		vermutlich ein verzeweigtes Alkan	1000
	ISTD	16696-65-4	(1,11-Dibromoundecane)		interner Standard	5000
	6	27519-02-4	Cyclohexylmethyl undecyl ester Sulfurous acid (schweflige Säure)	76	oder ähnliche Verbindung	1000
	7	NA	Cyclohexylmethyl tetradecyl ester Sulfurous acid (schweflige Säure)	78	oder ähnliche Verbindung	2000
	8		unbekannte Verbindung		vermutlich ein verzeweigtes Alkan	2000
	9		unbekannte Verbindung		vermutlich ein verzeweigtes Alkan	2000
	10	NA	Cyclohexylmethyl undecyl ester Sulfurous acid (schweflige Säure)	74	oder ähnliche Verbindung	1000
	11	NA	Cyclohexylmethyl tetradecyl ester Sulfurous acid (schweflige Säure)	76	oder ähnliche Verbindung	1000
	12		unbekannte Verbindung			1000
	13	84-76-4	Dinonyl phthalat	91	oder ähnliches Phthalat	2000
	14		Kohlenwasserstoffgemisch		RT 11-28	n/q

Chemisches und mikrobiologisches Labor für die Prüfung von Umweltproben (Wasser, Boden, Abfall, Recyclingmateriai) Akkreditiert nach ISO 17025 STS-Nr. 0064

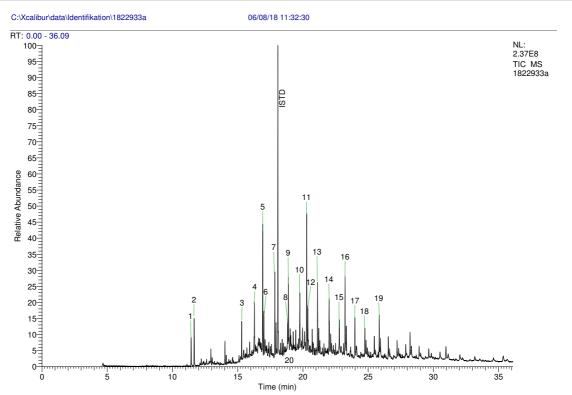
Fit

Konz.

Gibt an, wie genau das Spektrum der Probensubstanz mit einem Referenzspektrum übereinstimmt. Bei den Konzentrationsangaben handelt es sich um Werte, welche anhand der Konzentration des internen Standards 1,11-Dibromundekan geschätzt wurden. Da sich die einzelnen Verbindungen bei Extraktion, Chromatografie und Detektion unterschiedlich verhalten, kann der wahre Wert um Grössenordnungen vom angegebenen Schätzwert abweichen.







C.3.6 Large household appliances



Konz.

bachema

Bachema AG Analytische Laboratorien

Objekt:

Auftraggeber: Auftrags-Nr. Bachema: Kondensatoren-Analyse Büro für Umweltchemie 201803937

Anhang GC-MS Identifikation (nach Extraktion mit Cyclohexan/Ethylacetat)

Proben-Nr. Bachema:	22933
Probenbezeichnung:	6 HHG
Prüfmethode Extra	
GC:	Teknokroma Sapiens-X5MS, 30m x 0.25mm, Film 0.25µm
MS:	70eV. m/z 40 - 550

Resultate

Bachema AG Rütistrasse 22 CH-8952 Schlierer

Telefor +41 44 738 39 00 Telefa +41 44 738 39 90 info@bachema.ch www.bachema.cl

Chemisches un Chemisches und mikrobiologisches Labor für die Prüfung vor Umweltprober (Wasser Boden, Abfall Recyclingmaterial Akkreditiert nach ISO 17025 STS-Nr. 0064

Peak Nr.	CAS Nr.	Substanz	Fit (%)	Kommentar	[mg/kg]
1	91-57-6	2-Methylnaphthalin	93	oder Isomer	1000
2	90-12-0	1-Methylnaphthalin	93	oder Isomer	2000
3	NA	Cyclohexylmethyl hexyl ester Sulfurous acid (schweflige Säure)	81	oder ähnliche Verbindung	1000
4	NA	Cyclohexylmethyl hexadecyl ester Sulfurous acid (schweflige Säure)	80	oder ähnliche Verbindung	2000
5		unbekannte Verbindung		vermutlich ein verweigtes Alkan	4000
6	53960-44-4	2,2-Dimethyl-'4-octen-3-ol	75	oder ähnliche Verbindung	1000
7	5171-85-7	2,2,4,4,5,5,7,7-Octamethyloctan	74	oder ähnliche Verbindung	2000
ISTD	16696-65-4	(1,11-Dibromoundecane)		interner Standard	9000
8	27458-90-8	Di-tert-dodecyl disulfid	78	unsichere Verbindung	1000
9	NA	Cyclohexylmethyl hexyl ester Sulfurous acid (schweflige Säure)	77	oder ähnliche Verbindung	2000
10	NA	Cyclohexylmethyl hexadecyl ester Sulfurous acid (schweflige Säure)	78	oder ähnliche Verbindung	3000
11		unbekannte Verbindung		vermutlich ein sauerstoffhaltiges, verzweigtes Alkan	4000
12		unbekannte Verbindung		vermutlich ein verzweigtes Alkan	1000
13		unbekannte Verbindung		vermutlich ein verzweigtes Alkan	2000
14	NA	Cyclohexylmethyl hexadecyl ester Sulfurous acid (schweflige Säure)	76	oder ähnliche Verbindung	2000
15	NA	Cyclohexylmethyl tetradecyl ester Sulfurous acid (schweflige Säure)	76	oder ähnliche Verbindung	1000
16		unbekannte Verbindung		vermutlich ein sauerstoffhaltiges, verzweigtes Alkan	3000
17		unbekannte Verbindung		vermutlich ein verzweigtes Alkan	1000
18	NA	Cyclohexylmethyl hexyl ester Sulfurous acid (schweflige Säure)	77	oder ähnliche Verbindung	1000
19		unbekannte Verbindung		vermutlich ein sauerstoffhaltiges Alkan	1000
20		Kohlenwasserstoffgemisch		RT 12-30	n/q

Fit

Gibt an, wie genau das Spektrum der Probensubstanz mit einem Referenzspektrum übereinstimmt.

99 = identisch

>90 = sehr gute Übereinstimmung>70 = mässige Übereinstimmung

Konz.

Bei den Konzentrationsangaben handelt es sich um Werte, welche anhand der Konzentration des internen Standards 1,11-Dibromundekan geschätzt wurden. Da sich die einzelnen Verbindungen bei Extraktion, Chromatografie und Detektion unterschiedlich verhalten, kann der wahre Wert um Grössenordnungen vom angegebenen Schätzwert abweichen.

201803937_22933_2333-275083590.xlsx / 24.07.2018

1/1



C:\XCALIBUR\DATA\Identifikation\1825044d 06/22/18 19:17:15 RT: 0.00 - 36.08 100 -NL: 4.28E8 95 90 85 80 75 70 TIC MS 1825044d 5 65 60 55 50 **Relative Abundance** 45 40 35 20 15 10 5 0 ISTD 2 34 13 11 12 6 8 9 10 1 25 35 10 15 30 ò 5 20 Time (min) bachema Objekt: Auftraggebe Auftrags-Nr Kondensatoren-Analyse Büro für Umweltchemie 201805939 Anhang LCMS Screening - Ergebnisse des Non-Target-Screenings Proben-Nr. Bachema: Probenbezeichnung: 25049 Eluat aus 25048 ("5.2b HKG") Waters Atlantis dc18 RP-Säule, Eluenten H2O & MeOH (jeweils mit 0.1% Ameisensäure), Direktinjektion von 100µL Probe TriplaTOF 6600 (07OF von ABSciex), positive und negative lonisierung mit Elektrospray-Ionisation, Messzyklus: 1 HR-FullScan + 10 HR-MSMS (datenabhängig) Automatisierte Non-Target Paesavache mit Threshold 2000 in "Masterive" - Kontrolgroene: Euluonsblank Retentionszellenbereich: 1.5-20 min; automatisierte Summenformelvorhersage mit maximal CS0 H100 N10 O10 S5 P5 CI5 Br5 Prii thode: LC: MS Aus rtung 10 Pe 454 g Bachema AG Rütistrasse 22 H-8952 Schlieren Telefor +41 44 738 39 00 T (min) +41 44 738 39 00 info@bachema.ch www.bachema.ch rhersage (gering) bis 0 (h aus 3 Peaks mit gleicher R1 aus 4 Peaks mit gleicher R1 aus 3 Peaks mit gleicher R1 uppe aus 3 Peaks mit gleicher R uppe aus 3 Peaks mit gleicher R ope aus 3 Peaks mit gleicher R ope aus 6 Peaks mit gleicher R he Suspectscreenin - grösste 3 Peaks von insgesamt 111 gefu n Peak (N/P = nec rhersage (gering) bis T [min] nmenform sage uppe aus 2 Peaks mit gleicher RT uppe aus 3 Peaks mit gleicher RT

C.3.7 Small household appliances, electrolytic capacitors

30 October 2020

172



Bachema AG Analytische Laboratorien

Objekt:

Auftraggeber: Auftrags-Nr. Bachema: Kondensatoren-Analyse Büro für Umweltchemie 201805939

25044

Anhang GC-MS Identifikation (nach Extraktion mit Cyclohexan/Ethylacetat)

Proben-Nr. Bachema: Probenbezeichnung:

Prüfmethode Extraktion:

> GC: MS:

5.2a HKG Schüttelextraktion mit Cyclohexan / Ethylacetat. Teknokroma Sapiens-X5MS, 30m x 0.25mm, Film 0.25µm 70eV, m/z 40 - 550

Resultate

Peak Nr.	CAS Nr.	Substanz	Fit (%)	Kommentar	Konz. [mg/kg]
1	617-84-5	N,N-Diethylformamid	90		20
2	111-46-6	Diethylenglycol	95		200
3	108-95-2	Phenol	94		30
4	104-76-7	2-Ethylhexanol	93	oder ähnliche Verbindung	10
5	100-51-6	Benzylalkohol	96		2000
6	65-85-0	Benzoesäure	84		20
7	112-34-5	Diethylenglycol monobutylether	95	oder Isomer	3000
8	91-23-6	1-Methoxy-2-nitro-benzol	92		20
9	121-89-1	m-Nitroacetophenon	81		10
10	100-02-7	4-Nitrophenol	72	oder ähnliche Verbindung	10
ISTD	16696-65-4	(1,11-Dibromoundecane)		interner Standard	700
11	NA	(3-lodo-1-methoxy-1-methylpropyl)- benzol	78	unsicher	10
12	NA	(3-lodo-1-methoxy-1-methylpropyl)- benzol	78	unsicher	50
13	NA	(3-lodo-1-methoxy-1-methylpropyl)- benzol	74	unsicher	10

Telefon +41 44 738 39 00 Telefax +41 44 738 39 90 info@bachema.ch www.bachema.ch

Bachema AG Rütistrasse 22 CH-8952 Schlieren

Chemisches und mikrobiologisches Labor für die Prüfung von Umweltproben (Wasser, Boden, Abfall, Recyclingmaterial) Akkreditiert nach ISO 17025 STS-Nr. 0064

Gibt an, wie genau das Spektrum der Probensubstanz mit einem Referenzspektrum übereinstimmt.

99 = identisch >90 = sehr gute Übereinstimmung

>70 = mässige Übereinstimmung

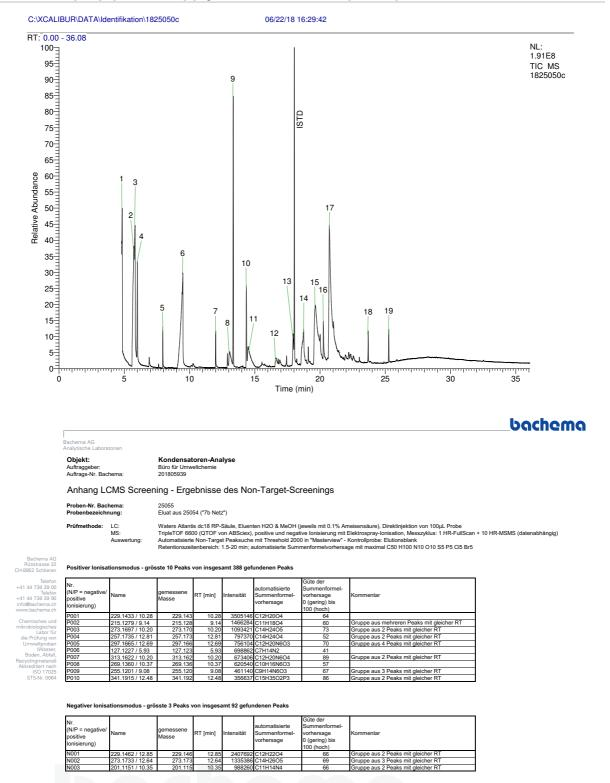
Konz.

Fit

Bei den Konzentrationsangaben handelt es sich um Werte, welche anhand der Konzentration des internen Standards 1,11-Dibromundekan geschätzt wurden. Da sich die einzelnen Verbindungen bei Extraktion, Chromatografie und Detektion unterschiedlich verhalten, kann der wahre Wert um Grössenordnungen vom angegebenen Schätzwert abweichen.







C.3.8 Laptop power supply units and desktop computers



Bachema AG Analytische Laboratorien

Objekt:

Auftraggeber: Auftrags-Nr. Bachema:

Kondensatoren-Analyse Büro für Umweltchemie 201805939

25050

Anhang GC-MS Identifikation (nach Extraktion mit Cyclohexan/Ethylacetat)

Proben-Nr. Bachema:	
Probenbezeichnung:	

Prüfmethode Extraktion: GC:

MS:

7a Netz Schüttelextraktion mit Cyclohexan / Ethylacetat. Teknokroma Sapiens-X5MS, 30m x 0.25mm, Film 0.25µm 70eV, m/z 40 - 550

Resultate

Konz. CAS Nr Fit (%) Kommentar Peak Nr Substanz [mg/kg] 4-Hydroxybutansäure 591-81-1 97 GHB oder Butvrolacton 40 Diethylenglycol 97 2 111-46-6 100 100 3 111-46-6 Diethylenglycol 95 50 4 108-95-2 Phenol 93 oder ähnliche Verbindung 10 5 617-94-7 2-Phenyl-2-propanol 88 6 65-85-0 Benzoesäure 94 200 7 91-23-6 1-Methoxy-2-nitro-benzol 94 10 Bachema AG Rütistrasse 22 CH-8952 Schlieren 8 94-33-7 Ethylenglycol monobenzoat 90 30 9 121-89-1 m-Nitroacetophenon 96 80 Telefon +41 44 738 39 00 Telefax +41 44 738 39 90 10 100-02-7 4-Nitrophenol 92 30 11 619-73-8 4-Nitrobenzyl Alkohol 91 oder Isomer 50 12 505-95-3 12-Hydroxydodecansäure 78 unsicher 10 info@bachema.ch 13 111-20-6 Decandisäure Sebacinsäure oder ähnliche Säure 20 75 www.bachema.ch ISTD 16696-65-4 (1,11-Dibromoundecane) interner Standard 80 Chemisches und 72 14 1593-55-1 Azelainsäure monoethylester oder ähnliche Verbindung 50 mikrobiologisches Labor für die Prüfung von Umweltproben 200 15 5578-82-5 76 oder ähnliche Verbindung Ethylen sebacat 16 unbekannte Verbindung 20 unbekannte Verbindung 300 vermutlich eine Carbonsäure 17 13145-56-7 72 18 10 1,4-Di-p-tolylbutane-1,4-dione vermutlich eine sauerstoffhaltige, 19 unbekannte Verbindung 10 aromatische Verbindung

Unweitproben (Wasser, Boden, Abfall, Recyclingmaterial) Akkreditiert nach ISO 17025 STS-Nr. 0064

Gibt an, wie genau das Spektrum der Probensubstanz mit einem Referenzspektrum übereinstimmt.

99 = identisch

>90 = sehr gute Übereinstimmung

>70 = mässige Übereinstimmung

Konz.

Fit

Bei den Konzentrationsangaben handelt es sich um Werte, welche anhand der Konzentration des internen Standards 1,11-Dibromundekan geschätzt wurden. Da sich die einzelnen Verbindungen bei Extraktion, Chromatografie und Detektion unterschiedlich verhalten, kann der wahre Wert um Grössenordnungen vom angegebenen Schätzwert abweichen.





C.3.9 LCMS evaluation including boron

| Bachema AG Analytische Laboratorien

Objekt:

Kondensatoren-Analyse

Auftraggeber: Auftrags-Nr. Bachema: Büro für Umweltchemie 201805939

Nachträgliche Auswertung von LC-MS-Screening-Daten nach Borverbindungen mit besonderem Augenmerk auf Borsäure und Ammoniumpentaborat.

Wir haben zusätzliche Auswertungen vorgenommen und uns dabei auf die Probe 25049 "Eluat aus 5.2b HKG" konzentriert, da diese mit 262 mg/l am meisten Bor enthält.

Zusammenfassend gesagt konnten wir in den LC-MS-Screening-Daten keine Hinweise auf borhaltige Verbindungen finden, die mit dieser Methode erfassbar wären. Das bedeutet nicht, dass keine borhaltigen organischen Verbindungen in der Probe vorhanden sind, sondern nur, dass wir mit unserer Methode keine solchen Verbindungen nachweisen konnten. Wie im nächsten Punkt erläutert, sind manche borhaltigen Verbindungen mit unserer Methode nicht erfassbar.

Bachema AG Rütistrasse 22 CH-8952 Schlieren

+41 44 738 39 00 Telefax +41 44 738 39 90 info@bachema.ch www.bachema.ch

Chemisches und mikrobiologisches Labor für die Prüfung von Umweltproben (Wasser,Boden, Abfall, Recyclingmaterial) Akkreditiert nach ISO 17025 STS-Nr. 0064

Im Einzelnen haben wir folgendes gemacht:

1) Borsäure haben wir im Haus, daher haben wir diese mit unserer Methode in relativ hohen Konzentrationen eingespritzt und gemessen. Wir haben leider kein Signal für die Borsäure erhalten, was darauf schliessen lässt, dass sie nicht mittels LC-MS erfassbar ist.

2) Wir haben nach den exakten Massen von Borsäure und Pentaborat in den Fullscan-Massenspektren aller drei gemessenen Proben gesucht. Wir haben keine signifikanten Signale (Peaks) für diese Massen gefunden. Erschwerend hinzu kam, dass man bei eingehender Internetrecherche keine eindeutige Strukturformel für das Ammoniumpentaborat erhält. Wir haben unserer Suche dann die uns am wahrscheinlichsten erscheinende Strukturformel zugrunde gelegt. Abgesehen davon ist es unwahrscheinlich, dass wir für Pentaborat ein Signal bekommen, wenn die Borsäure kein Signal ergibt. Somit konnten wir beide Verdachtssubstanzen nicht detektieren.

3) In den Ergebnissen des Non-Target-Screenings haben wir nochmals eine Summenformelvorhersage laufen lassen und dazu bis zu drei Bor-Atome erlaubt. Innerhalb der 50 grössten Peaks für Probe 25049 wurde allerdings keine plausible Summenformel mit Bor vorhergesagt, so dass auch diese Suche erfolglos blieb.

4) Die Fullscan-Massenspektren können nach spezifischen Isotopenmustern durchsucht werden. Da Bor in zwei Isotopen auftritt (B-10: 20% und B-11: 80%), kann man nach diesem Muster suchen. Auch diese Suche ergab für Probe 25049 keine signifikanten Peaks.

Somit kann das LC-MS-Screening keine Hinweise auf borhaltige organische Verbindungen geben, was aber nicht bedeutet, dass keine solchen Substanzen in der Probe vorhanden sind.

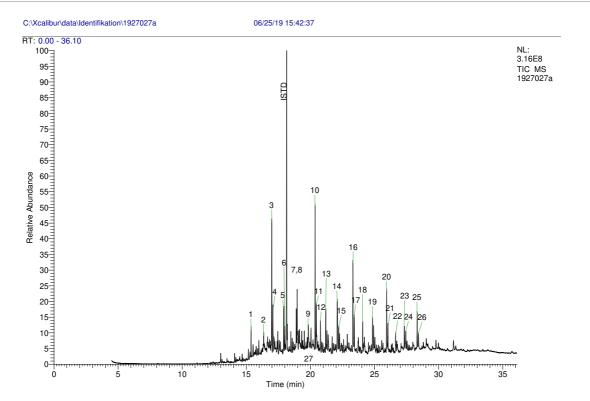
Schlieren, 26. Juli 2018

201805939 / 26. Juli 2018

Seite 1/1



C.4 Laboratory reports of individual samples



C.4.1 HHGG1, capacitor No. 311



Bachema AG Analytische Laboratorien

Objekt:

Auftraggeber: Auftrags-Nr. Bachema: Kondensatoren-Analyse Büro für Umweltchemie GmbH 201906292

Anhang GC-MS Identifikation (nach Extraktion mit Cyclohexan/Ethylacetat)

Proben-Nr. Bachema: Probenbezeichnung:		27027 HHGG 1 (KondNr. 311)			
Prüfmethode	Extraktion: GC:	Schüttelextraktion mit Cyclohexan / Ethylacetat. Teknokroma Sapiens-X5MS, 30m x 0.25mm, Film 0.25µm			
	MS:	70eV, m/z 40 - 550			

Resultate

Das Chromatogramm hat grosse Ähnlichkeit mit der Probe 6 HHG, Bachema Nr. 22933 (2018), enthält jedoch keine Methylnaphthaline.

Pe	ak Nr.	CAS Nr.	Substanz	Fit (%)	Kommentar	Konz. [mg/kg]
	1	NA	Sulfurous acid, cyclohexylmethyl hexyl ester	79	oder ähnliche Verbindung	600
	2	NA	Sulfurous acid, cyclohexylmethyl hexadecyl ester	78	oder ähnliche Verbindung	600
	3	55162-61-3	3,5,24-Trimethyltetracontan	72	oder ähnliche Verbindung	3000
	4		unbekannte Verbindung			1000
	5	55255-73-7	2,2,4,10,12,12-hexamethyl-7-(3,5,5- trimethylhexyl)-6-Tridecene	77	oder ähnliche Verbindung	1000
	6	NA	Docosyl octyl ether	78	oder ähnliche Verbindung	900
	ISTD	16696-65-4	1,11-Dibromoundecan	93	interner Standard	6000
	7	110225-00-8	2-Hexyl-1-Dodecanol	76		1000
	8	NA	Sulfurous acid, cyclohexylmethyl undecyl ester	76	oder ähnliche Verbindung	2000
	9	55255-73-7	2,2,4,10,12,12-Hexamethyl-7-(3,5,5- trimethylhexyl)-6-tridecene	76	oder ähnliche Verbindung	1000
	10		unbekannte Verbindung			3000
	11	NA	Heptyl hexacosyl ether	75	oder ähnliche Verbindung	2000
	12	NA	Carbonic acid, eicosyl vinyl ester	78	oder ähnliche Verbindung	800
	13	NA	Octyl tetracosyl ether	73	oder ähnliche Verbindung	1000
	14	NA	Sulfurous acid, cyclohexylmethyl hexadecyl ester	74	oder ähnliche Verbindung	2000
	15	5333-42-6	2-Octyl-1-Dodecanol	77	oder ähnliche Verbindung	700
	16		Heptyl hexacosyl ether	70	oder ähnliche Verbindung	2000
	17		unbekannte Verbindung			1000
	18	55255-73-7	2,2,4,10,12,12-hexamethyl-7-(3,5,5- trimethylhexyl)-6-Tridecene	73	oder ähnliche Verbindung	1000
	19	NA	Heptyl octacosyl ether	73	oder ähnliche Verbindung	900
	20		unbekannte Verbindung			1000
	21	NA	Heptyl hexacosyl ether	72	oder ähnliche Verbindung	1000
	22		unbekannte Verbindung			600
	23		unbekannte Verbindung			700
	24		unbekannte Verbindung			1000
	25		unbekannte Verbindung			1000
	26		unbekannte Verbindung			500
	27		Kohlenwassertoffgemisch		RT 14-30 min	n.q.

Fit

Gibt an, wie genau das Spektrum der Probensubstanz mit einem Referenzspektrum übereinstimmt.

99 = identisch

>90 = sehr gute Übereinstimmung

>70 = mässige Übereinstimmung

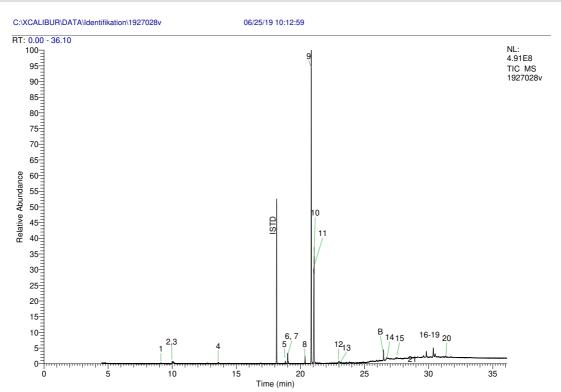
Konz.

Bei den Konzentrationsangaben handelt es sich um Werte, welche anhand der Konzentration des internen Standards 1,11-Dibromundekan geschätzt wurden. Da sich die einzelnen Verbindungen bei Extraktion, Chromatografie und Detektion unterschiedlich verhalten, kann der wahre Wert um Grössenordnungen vom angegebenen Schätzwert abweichen. n.q. = nicht quantifizierbar

201906292_27027_2333-275128985.xlsx / 10.07.2019

1/1





C.4.2 HHGG2, capacitor No. 109



Bachema AG Analytische Laboratorien

Objekt:

Auftraggeber: Auftrags-Nr. Bachema: Kondensatoren-Analyse Büro für Umweltchemie GmbH 201906292

Anhang GC-MS Identifikation (nach Extraktion mit Cyclohexan/Ethylacetat)

Proben-Nr. Bachema:					
Probenbezeichnung:					

27028 HHGG 2 (Kond.-Nr. 109)

Extraktion: Prüfmethode GC:

MS:

Schüttelextraktion mit Cyclohexan / Ethylacetat. Teknokroma Sapiens-X5MS, 30m x 0.25mm, Film 0.25µm 70eV, m/z 40 - 550

Resultate

	Peak Nr.	CAS Nr.	Substanz	Fit (%)	Kommentar	Konz. [mg/kg]
	В				auch im Laborblindwert vorhanden	
	1		unbekannte Verbindung			50
	2	21662-09-9	Cis-4-decenal	81	oder ähnliche Verbindung	50
	3	21662-09-9	Cis-4-decenal	80	oder ähnliche Verbindung	100
	4		unbekannte Verbindung			50
Bachema AG Rütistrasse 22	ISTD	16696-65-4	(1,11-Dibromoundecane)	94	interner Standard	3000
	5	6786-21-6	6,7-Dioxabicyclo[3.2.2]non-8-ene	78	oder ähnliche Verbindung	40
	6	1004-24-6	4-Methylenecyclohexanemethanol	75	oder ähnliche Verbindung	300
CH-8952 Schlieren	7	1679-51-2	3-Cyclohexene-1-methanol	75	oder ähnliche Verbindung	40
Telefon +41 44 738 39 00	8	127062-51-5	13-Hexyloxacyclotridec-10-en-2-one	89		100
Telefax +41 44 738 39 90 info@bachema.ch www.bachema.ch Chemisches und mikrobiologisches Labor für	9	2386-87-0	3,4-Epoxycyclohexylmethyl 3,4- epoxycyclohexanecarboxylate	93	oder Isomer	6000
	10	2386-87-0	3,4-Epoxycyclohexylmethyl 3,4- epoxycyclohexanecarboxylate	87	oder Isomer	2000
	11	2386-87-0	3,4-Epoxycyclohexylmethyl 3,4- epoxycyclohexanecarboxylate	89	oder Isomer	2000
die Prüfung von	12		unbekannte Verbindung			90
Umweltproben (Wasser,	13		unbekannte Verbindung			40
Boden, Abfall,	14		unbekannte Verbindung			300
Recyclingmaterial) Akkreditiert nach	15		unbekannte Verbindung			40
ISO 17025	16	474-62-4	Campesterol	74	oder ähnliches Hormon	60
STS-Nr. 0064	17	83-48-7	Stigmasterol	87	oder ähnliches Hormon	200
	18	83-46-5	α-Sitosterol	86	oder ähnliches Hormon	300
	19	56362-45-9	24-Methyl-5-cholestene-3-ol	71	oder ähnliches Hormon	100
	20		unbekannte Verbindung		vermutlich ein Hormon	30
	21		Kohlenwasserstoffgemisch		RT 23-30 min	n.q.

Fit

Gibt an, wie genau das Spektrum der Probensubstanz mit einem Referenzspektrum übereinstimmt.

99 = identisch

>90 = sehr gute Übereinstimmung>70 = mässige Übereinstimmung

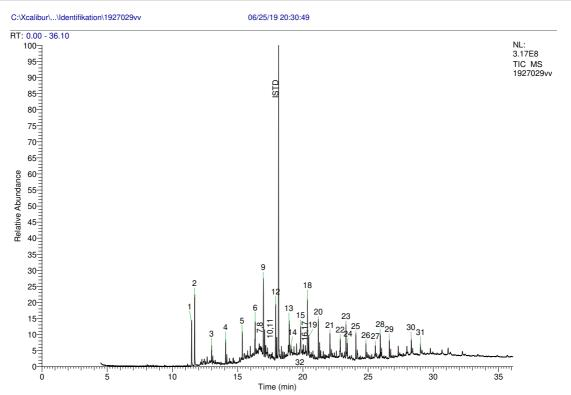
Konz.

Bei den Konzentrationsangaben handelt es sich um Werte, welche anhand der Konzentration des internen Standards 1,11-Dibromundekan geschätzt wurden. Da sich die einzelnen Verbindungen bei Extraktion, Chromatografie und Detektion unterschiedlich verhalten, kann der wahre Wert um Grössenordnungen vom angegebenen Schätzwert abweichen. n.q. = nicht quantifizierbar



1/1





C.4.3 HHGG3, capacitor No. 126



bachema

Bachema AG Analytische Laboratorien

Objekt: Auftraggeber: Auftrags-Nr. Bachema:

Kondensatoren-Analyse Büro für Umweltchemie GmbH 201906292

Anhang GC-MS Identifikation (nach Extraktion mit Cyclohexan/Ethylacetat)

Proben-Nr. Bachema: Probenbezeichnung:

MS:

27029 HHGG 3 (Kond.-Nr. 126)

Prüfmethode Extraktion: GC:

Schüttelextraktion mit Cyclohexan / Ethylacetat. Teknokroma Sapiens-X5MS, 30m x 0.25mm, Film 0.25µm 70eV, m/z 40 - 550

Das Chromatogramm hat grosse Ähnlichkeit mit der Probe 6 HHG, Bachema Nr. 22933 (2018). Resultate

Peak Nr.	CAS Nr.	Substanz	Fit (%)	Kommentar	Konz. [mg/kg]
1	90-12-0	1-Methylnaphthalin	94	oder Isomer	4000
2	90-12-0	1-Methylnaphthalin	93	oder Isomer	6000
3	NA	2,4,4-Triethyl-1-hexen	77	oder ähnliche Verbindung	2000
4	15796-04-0	2,4,4,6,6,8,8-Heptamethyl-1-nonen	77	oder ähnliche Verbindung	1000
5	NA	Sulfurous acid, cyclohexylmethyl hexadecyl ester	79	oder ähnliche Verbindung	2000
6	NA	Sulfurous acid, cyclohexylmethyl hexadecyl ester	79	oder ähnliche Verbindung	3000
7	74685-33-9	(E)-3-Eicosene	82	oder ähnliche Verbindung	1000
8	2425-77-6	2-Hexyl-1-decanol	81	oder ähnliche Verbindung	2000
9		unbekannte Verbindung			7000
10		unbekannte Verbindung			2000
11		unbekannte Verbindung			1000
12	55255-73-7	6-Tridecene, 2,2,4,10,12,12- hexamethyl-7-(3,5,5-trimethylhexyl)-	74	oder ähnlicher Verbindung	4000
ISTD	16696-65-4	(1,11-Dibromoundecane)	94	interner Standard	20000
13	NA	Sulfurous acid, cyclohexylmethyl hexadecyl ester	77	oder ähnliche Verbindung	3000
14	2425-77-6	2-Hexyl-1-decanol	81		1000
15	NA	Sulfurous acid, cyclohexylmethyl hexadecyl ester	76	oder ähnliche Verbindung	4000
16	NA	Carbonic acid, eicosyl vinyl ester	81	oder ähnliche Verbindung	1000
17	27458-90-8	Di-tert-dodecyldisulfid	81	oder ähnliche Verbindung	1000
18	NA	Eicosyl heptyl ether	74	oder ähnliche Verbindung	5000
19		unbekannte Verbindung			2000
20	15796-04-0	2,4,4,6,6,8,8-Heptamethyl-1-nonen	73	oder ähnliche Verbindung	3000
21	NA	Sulfurous acid, cyclohexylmethyl hexadecyl ester	74	oder ähnliche Verbindung	2000
22	NA	Sulfurous acid, cyclohexylmethyl hexadecyl ester	73	oder ähnliche Verbindung	2000
23	NA	Heptyl octacosyl ether	72	oder ähnliche Verbindung	3000
24	NA	Heptyl octacosyl ether	75	oder ähnliche Verbindung	1000
25		unbekannte Verbindung		-	2000
26	NA	Sulfurous acid, cyclohexylmethyl hexadecyl ester	72	oder ähnliche Verbindung	1000
27	NA	Butyl dotriacontyl ether	74	oder ähnliche Verbindung	1000
28	NA	Heptyl octacosyl ether	71	oder ähnliche Verbindung	2000
29		unbekannte Verbindung		-	1000
30		unbekannte Verbindung			2000
31		unbekannte Verbindung			1000
32		Kohlenwasserstoffgemisch		RT 11 - 31 min	n.q.

Fit

Gibt an, wie genau das Spektrum der Probensubstanz mit einem Referenzspektrum übereinstimmt.

99 = identisch >90 = sehr gute Übereinstimmung >70 = mässige Übereinstimmung

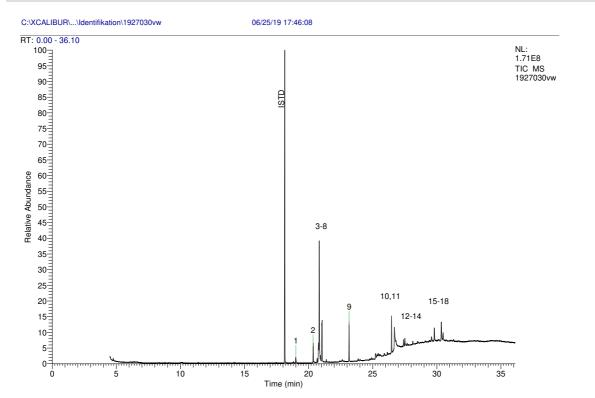
Konz.

Bei den Konzentrationsangaben handelt es sich um Werte, welche anhand der Konzentration des internen Standards 1,11-Dibromundekan geschätzt wurden. Da sich die einzelnen Verbindungen bei Extraktion, Chromatografie und Detektion unterschiedlich verhalten, kann der wahre Wert um Grössenordnungen vom angegebenen Schätzwert abweichen.

201906292_27029_2333-275129528.xlsx / 10.07.2019

1/1





C.4.4 HHGG4, capacitor No. 90



Bachema AG Analytische Laboratorien

Objekt:

Auftraggeber: Auftrags-Nr. Bachema: Kondensatoren-Analyse Büro für Umweltchemie GmbH 201906292

Anhang GC-MS Identifikation (nach Extraktion mit Cyclohexan/Ethylacetat)

Proben-Nr. Bachema:	
Probenbezeichnung:	

27030 HHGG 4 (Kond.-Nr. 90)

Prüfmethode Extraktion: GC: MS:

Schüttelextraktion mit Cyclohexan / Ethylacetat. Teknokroma Sapiens-X5MS, 30m x 0.25mm, Film 0.25µm 70eV, m/z 40 - 550

Resultate

	Peak Nr.	CAS Nr.	Substanz	Fit (%)	Kommentar	Konz. [mg/kg]
	ISTD	16696-65-4	(1,11-Dibromoundecane)	93	interner Standard	3000
	1	1004-24-6	4-Methylenecyclohexanemethanol	75	oder ähnliche Verbindung	70
	2	127062-51-5	13-Hexyloxacyclotridec-10-en-2-on	91	oder ähnliche Verbindung	200
	3	5493-45-8	1,2-Cyclohexanedicarboxylic acid, bis(oxiranylmethyl) ester	74	oder ähnliche Verbindung	50
	4	5493-45-8	1,2-Cyclohexanedicarboxylic acid, bis(oxiranylmethyl) ester	88	oder ähnliche Verbindung	200
Bachema AG Rütistrasse 22 CH-8952 Schlieren	5	2386-87-0	3,4-Epoxycyclohexylmethyl 3,4- epoxycyclohexanecarboxylate	91	oder Isomer	1000
Telefon +41 44 738 39 00 Telefax	6	NA	4-Oxo-3-oxa-8,10-diazatricyclo [7.4.0.0 (2,7)]trideca-1(9),2(7), 5,10,12-pentaene-5-carbonitrile	73	oder ähnliche Verbindung	80
+41 44 738 39 90 info@bachema.ch	7	2386-87-0	3,4-Epoxycyclohexylmethyl 3,4- epoxycyclohexanecarboxylate	86	oder Isomer	300
www.bachema.ch Chemisches und	8	2386-87-0	3,4-Epoxycyclohexylmethyl 3,4- epoxycyclohexanecarboxylate	88	oder Isomer	400
mikrobiologisches	9	103-23-1	Bis(2-ethylhexyl) adipate	92		300
Labor für die Prüfung von	10	111-02-4	Squalen	83		300
Umweltproben	11		unbekannte Verbindung			600
(Wasser, Boden, Abfall,	12	119-13-1	δ-Tocopherol	79	oder Isomer	100
Recyclingmaterial)	13		unbekannte Verbindung			200
Akkreditiert nach	14		unbekannte Verbindung		vermutlich ein Tocopherol	30
ISO 17025 STS-Nr. 0064	15	474-62-4	Campesterol	73	oder ähnliches Hormon	70
2.2.111.0001	16	83-48-7	Stigmasterol	83	oder ähnliches Hormon	200
	17	83-46-5	β-Sitosterol	75	oder ähnliches Hormon	300
	18	481-14-1	(3β,24Z)-Stigmasta-5,24(28)-dien-3-ol	77	oder ähnliches Hormon	100

Fit

Gibt an, wie genau das Spektrum der Probensubstanz mit einem Referenzspektrum übereinstimmt. 99 = identisch

>90 = sehr gute Übereinstimmung

>70 = mässige Übereinstimmung

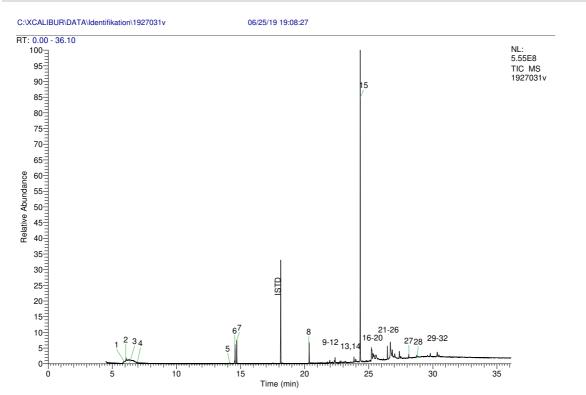
Konz.

Bei den Konzentrationsangaben handelt es sich um Werte, welche anhand der Konzentration des internen Standards 1,11-Dibromundekan geschätzt wurden. Da sich die einzelnen Verbindungen bei Extraktion, Chromatografie und Detektion unterschiedlich verhalten, kann der wahre Wert um Grössenordnungen vom angegebenen Schätzwert abweichen.



1/1





C.4.5 HHGG5, capacitor No. 95



Bachema AG Analytische Laboratorien

Objekt:

Auftraggeber: Auftrags-Nr. Bachema: Kondensatoren-Analyse Büro für Umweltchemie GmbH 201906292

Anhang GC-MS Identifikation (nach Extraktion mit Cyclohexan/Ethylacetat)

Proben-Nr. Bachema:	
Probenbezeichnung:	

27031 HHGG 5 (Kond.-Nr. 95)

Prüfmethode Extraktion: GC:

MS:

Schüttelextraktion mit Cyclohexan / Ethylacetat. Teknokroma Sapiens-X5MS, 30m x 0.25mm, Film 0.25µm 70eV, m/z 40 - 550

Resultate

Bachema AG Rütistrasse 22 CH-8952 Schlieren Telefon +41 44 738 39 00 Telefax +41 44 738 39 90 info@bachema.ch www.bachema.ch

Chemisches und mikrobiologisches Labor für die Prüfung von Umweltproben (Wasser, Boden, Abfall, Recyclingmaterial) Akkreditiert nach ISO 17025 STS-Nr. 0064

Peak Nr.	CAS Nr.	Substanz	Fit (%)	Kommentar	Konz. [µg/kg]
1	627-82-7	Diglycerin		nicht quantifizierbar	n.q.
2	78-62-6	Diethoxydimethylsilan	72		500
3		unbekannte Verbindung		vermutlich ein Silan	n.q.
4	104-76-7	2-Ethylhexanol	91		70
5	620-47-3	1-Methyl-3-(phenylmethyl)-benzol	91	oder Isomer	50
6	620-83-7	1-Methyl-4-(phenylmethyl)-benzol	93	oder Isomer	400
7	620-47-3	1-Methyl-3-(phenylmethyl)-benzol	93	oder Isomer	500
ISTD	16696-65-4	(1,11-Dibromoundecan)	94	interner Standard	2000
8	127062-51-5	13-Hexyloxacyclotridec-10-en-2-on	92		500
9		unbekannte Verbindung			60
10	141-24-2	Methyl ricinoleate	81		50
11		unbekannte Verbindung		evtl. 1,9-Diphenyl-1,3,5,7-nona- tetraene	100
12		unbekannte Verbindung		evtl. 1,9-Diphenyl-1,3,5,7-nona- tetraene	40
13		unbekannte Verbindung		vermutlich ein Fettsäureester	100
14		unbekannte Verbindung			90
15	117-81-7	Bis(2-ethylhexyl) phthalat	95		6000
16		unbekannte Verbindung			300
17		unbekannte Verbindung			300
18		unbekannte Verbindung	73	vermutlich ein Fettsäureester	400
19		unbekannte Verbindung			300
20		unbekannte Verbindung	73	vermutlich ein Fettsäureester	500
21	111-02-4	Squalen	83		300
22		unbekannte Verbindung			1000
23	141-22-0	Ricinolsäure	77	oder ähnliche Verbindung	400
24	141-08-2	1-Glyceryl ricinoleate	74	oder ähnliche Verbindung	300
25	119-13-1	δ-Tocopherol	85	oder Isomer	300
26		unbekannte Verbindung			70
27	7616-22-0	γ-Tocopherol	83	oder Isomer	80
28		unbekannte Verbindung			50
29		unbekannte Verbindung	1	vermutlich ein Hormon	90
30	83-48-7	Stigmasterol	81	oder ähnliches Hormon	100
31	83-47-6	ç-Sitosterol	72	oder ähnliches Hormon	200
32	56362-45-9	(3β)-24-Propyliden-cholest-5-en-3-ol	74	oder ähnliches Hormon	70

Fit

Gibt an, wie genau das Spektrum der Probensubstanz mit einem Referenzspektrum übereinstimmt. 99 = identisch

>90 = sehr gute Übereinstimmung

>70 = mässige Übereinstimmung

Konz.

Bei den Konzentrationsangaben handelt es sich um Werte, welche anhand der Konzentration des internen Standards 1,11-Dibromundekan geschätzt wurden. Da sich die einzelnen Verbindungen bei Extraktion, Chromatografie und Detektion unterschiedlich verhalten, kann der wahre Wert um Grössenordnungen vom angegebenen Schätzwert abweichen. n.q. = nicht quantifizierbar

201906292_27031_2333-275129681.xlsx / 10.07.2019

1/1



C.5 Analysis results of the PCB analyses

9.1 PCB analyses of mixed samples

The analysis reports for the capacitors checked for PCBs from the laboratory are attached in the following pages. Table 91 shows the association between the sample numbers in the laboratory report and the capacitor models from which the samples were taken. It also states whether we analysed an extracted oil or the extracted coil.

Sample number	Manufacturer	Model	Sample
3	BHC Aerovox	117U 5015	Coil
4	BHC Aerovox	117U 5017	Coil
5	BHC	117U5014	Coil
6	BHC	117U5015	Coil
7	BHC	117U5017	Coil
53	Arcotronics	C.87.1WF3 3µF	oil
54	Arcotronics	C.87.1WF2 3µF	oil
56	Arcotronics	C.87.1WF1 2,5µF	oil
58	Arcotronics	C.87.1WF3 6µF	oil
59	Arcotronics	C.87.1WF1 4µF	oil
78	Arcotronics	C.87.1WF2 5 µF	oil
79	Arcotronics	C.87.8FF2	oil
81	Arcotronics	C.87.1WF2 4 µF	oil
264	Cond. Fribourg	HPFNT 72722	oil
276	ERO	F 1762-0545-226	Coil
289	Arcotronics	C.87.OEF2	oil
41 (KKGPCB1)	Hydra	13503	oil
55 (KKGPCB2)	Arcotronics	C.87.8FF2 4µF	oil
57 (KKGPCB3)	Arcotronics	C.87.1WF1 2,5µF C/D	oil
52a (KKGPCB4)	ICAR	MLR25M50 603583/I-MK	oil
18e (KKGPCB5)	М	475007 (P1)	oil

Table 91: Samples for PCB analysis



, Bachema AG Analytische Laboratorien

Schlieren, 11. Oktober 2018 SIS Büro für Umweltchemie GmbH Schaffhauserstrasse 21 8006 Zürich

Untersuchungsbericht

Objekt: Kondensatoren-Analyse

Bachema AG Rütistrasse 22 CH-8952 Schlieren

Telefon +41 44 738 39 00 Telefax +41 44 738 39 90 info@bachema.ch www.bachema.ch

Chemisches und mikrobiologisches Labor für die Prüfung von Umweltproben (Wasser, Boden, Abfall, Recyclingmaterial) Akkreditiert nach ISO 17025 STS-Nr. 0064

5 2	Auftrags-Nr. Bachema	201809903
n	Proben-Nr. Bachema	43356-43371
n 0	Tag der Probenahme	05. Oktober 2018
ix 0	Eingang Bachema	05. Oktober 2018
:h :h	Probenahmeort	
id I	Entnommen durch	D. Savi, Büro für Umweltchemie GmbH
is .		
) n	Auftraggeber	Büro für Umweltchemie GmbH, Schaffhauserstrasse 21, 8006 Zürich
, 	Rechnungsadresse	Büro für Umweltchemie GmbH, Schaffhauserstrasse 21, 8006 Zürich
:h	Bericht an	Büro für Umweltchemie GmbH, D. Savi, Schaffhauserstrasse 21, 8006 Zürich
5 4	Bericht per e-mail an	Büro für Umweltchemie GmbH, D. Savi, d.savi@umweltchemie.ch

Freundliche Grüsse BACHEMA AG

Annette Rust Dr. sc. nat. / Dipl. Umwelt-Natw. ETH





Bachema AG Analytische Laboratorien

Objekt:

Auftraggeber: Auftrags-Nr. Bachema: Kondensatoren-Analyse Büro für Umweltchemie GmbH 201809903

Probenübersicht

Bachem	na-Nr.	Probenbezeichnung	Probenahme / Eingang Labor
43356	F	3	05.10.18 / 05.10.18
43357	F	4	05.10.18 / 05.10.18
43358	F	5	05.10.18 / 05.10.18
43359	F	6	05.10.18 / 05.10.18
43360	F	7	05.10.18 / 05.10.18
43361	F	53	05.10.18 / 05.10.18
43362	F	54	05.10.18 / 05.10.18
43363	F	56	05.10.18 / 05.10.18
43364	F	58	05.10.18 / 05.10.18
43365	F	59	05.10.18 / 05.10.18
43366	F	78	05.10.18 / 05.10.18
43367	F	79	05.10.18 / 05.10.18
43368	F	81	05.10.18 / 05.10.18
43369	F	264	05.10.18 / 05.10.18
43370	F	276	05.10.18 / 05.10.18
43371	F	289	05.10.18 / 05.10.18

Telefon +41 44 738 39 00 Telefax +41 44 738 39 90

Bachema AG Rütistrasse 22 CH-8952 Schlieren

Chemisches und mikrobiologisches Labor für die Prüfung von Umweltproben (Wasser,Boden, Abfall, Recyclingmaterial) Akkreditiert nach ISO 17025 STS-Nr. 0064

info@bachema.ch www.bachema.ch

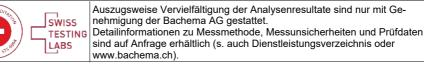
Legende zu den Referenzwerten

Toleranz-	Toleranzwert für Kondensatoren und Transformatoren gemäss Verordnung
wert für	zur Reduktion von Risiken beim Umgang mit bestimmten besonders
Transfor-	gefährlichen Stoffen, Zubereitungen und Gegenständen (ChemRRV),
matorenöl	Anhang 2.14.

Abkürzungen

W	Wasserprobe
F	Feststoffprobe
TS	Trockensubstanz
<	Bei den Messresultaten ist der Wert nach dem Zeichen < (kleiner als) die Bestimmungsgrenze der entsprechenden Methode.
*	Die mit * bezeichneten Analysen fallen nicht in den akkreditierten Bereich der Bachema AG oder sind Fremdmessungen.

Akkreditierung







. Bachema AG Analytische Laboratorien

Objekt:

Auftraggeber: Auftrags-Nr. Bachema:

Kondensatoren-Analyse Büro für Umweltchemie GmbH 201809903

						Refere	enzwert
Probenbezeichnung		3	4	5	6		
Proben-Nr. Bachema		43356	43357	43358	43359		
Tag der Probenahme		05.10.18	05.10.18	05.10.18	05.10.18		
РСВ							
PCB 28 (TS)	mg/kg TS	<0.2	<0.2	<0.2	<0.2		
PCB 52 (TS)	mg/kg TS	<0.2	<0.2	<0.2	<0.2		
PCB 101 (TS)	mg/kg TS	<0.2	<0.2	<0.2	<0.2		
PCB 118 (TS)	mg/kg TS	<0.2	<0.2	<0.2	<0.2		
PCB 138 (TS)	mg/kg TS	<0.2	<0.2	<0.2	<0.2		
PCB 153 (TS)	mg/kg TS	<0.2	<0.2	<0.2	<0.2		
PCB 180 (TS)	mg/kg TS	<0.2	<0.2	<0.2	<0.2		
PCB Summe n. VVEA / AltIV	mg/kg TS	<5	<5	<5	<5		
PCB Summe (LAGA)	mg/kg TS	<5	<5	<5	<5		
						Refere	enzwert
Probenbezeichnung		276					
Proben-Nr. Bachema		43370					
Tag der Probenahme		05.10.18					
РСВ							1
PCB 28 (TS)	mg/kg TS	<0.2					
PCB 52 (TS)	mg/kg TS	<0.2					
PCB 101 (TS)	mg/kg TS	<0.2					
PCB 118 (TS)	mg/kg TS	<0.2					
PCB 138 (TS)	mg/kg TS	<0.2					
PCB 153 (TS)	mg/kg TS	<0.2					
PCB 180 (TS)	mg/kg TS	<0.2					
PCB Summe n. VVEA / AltIV	mg/kg TS	<5					
PCB Summe (LAGA)	mg/kg TS	<5					
						Refere	enzwert
Probenbezeichnung		7	53	54	56	Toleranz-	
						wert für	
						Transfor-	
		10000	40004	40000	10000	matorenöl	
Proben-Nr. Bachema Tag der Probenahme		43360 05.10.18	43361 05.10.18	43362 05.10.18	43363 05.10.18		
•		05.10.10	00.10.10	03.10.10	00.10.10		
PCB 28	and they	<0.5	<0.5	<0.5	<0.5		
PCB 52	mg/kg	<0.5		<0.5	<0.5		
PCB 52 PCB 101	mg/kg	<0.5	<0.5	<0.5			
	mg/kg		<0.5		<0.5		
PCB 118 PCB 138	mg/kg	<0.5	<0.5	<0.5	< 0.5		
	mg/kg	<0.5	<0.5	<0.5	< 0.5		
PCB 153 PCB 180	mg/kg	<0.5	<0.5	<0.5	< 0.5		
	mg/kg	<0.5	<0.5	<0.5	<0.5	50	
PCB Summe (gemäss ChemRRV)	mg/kg	<20	<20	<20	<20	50	
PCB Typisierung		kein PCB-	kein PCB-	kein PCB-	kein PCB-		
		Nachweis	Nachweis	Nachweis	Nachweis		

201809903 / 11. Oktober 2018 Seite 3/5



. Bachema AG Analytische Laboratorien

Objekt:

Auftraggeber: Auftrags-Nr. Bachema: Kondensatoren-Analyse Büro für Umweltchemie GmbH 201809903

						Refere	enzwert
Probenbezeichnung		58				Toleranz- wert für Transfor- matorenöl	
Proben-Nr. Bachema		43364					
Tag der Probenahme		05.10.18					
РСВ							
PCB 28	mg/kg	<0.5					
PCB 52	mg/kg	<0.5					
PCB 101	mg/kg	<0.5					
PCB 118	mg/kg	<0.5					
PCB 138	mg/kg	<0.5					
PCB 153	mg/kg	<0.5					
PCB 180	mg/kg	<0.5					
PCB Summe (gemäss	mg/kg	<20				50	
ChemRRV)							
ChemRRV) PCB Typisierung		kein PCB- Nachweis					
						Refere	enzwert
PCB Typisierung			78	79	81	Refere Toleranz- wert für Transfor- matorenöl	enzwert
		Nachweis	78 43366	79 43367	81 43368	Toleranz- wert für Transfor-	enzwert
PCB Typisierung Probenbezeichnung Proben-Nr. Bachema		Nachweis 59				Toleranz- wert für Transfor-	enzwert
PCB Typisierung Probenbezeichnung Proben-Nr. Bachema Tag der Probenahme		59 43365	43366	43367	43368	Toleranz- wert für Transfor-	enzwert
PCB Typisierung Probenbezeichnung Proben-Nr. Bachema Tag der Probenahme PCB	mg/kg	59 43365	43366 05.10.18	43367	43368 05.10.18	Toleranz- wert für Transfor-	enzwert
PCB Typisierung Probenbezeichnung Proben-Nr. Bachema Tag der Probenahme PCB	mg/kg mo/ka	Nachweis 59 43365 05.10.18 <0.5	43366 05.10.18 < 0.5	43367 05.10.18 <0.5	43368 05.10.18 <0.5	Toleranz- wert für Transfor-	enzwert
PCB Typisierung Probenbezeichnung Proben-Nr. Bachema Tag der Probenahme PCB PCB 28	mg/kg mg/kg	Nachweis 59 43365 05.10.18	43366 05.10.18	43367 05.10.18	43368 05.10.18	Toleranz- wert für Transfor-	enzwert
PCB Typisierung Probenbezeichnung Proben-Nr. Bachema Tag der Probenahme PCB PCB 28 PCB 52	mg/kg	Nachweis 59 43365 05.10.18 <0.5	43366 05.10.18 <0.5 <0.5	43367 05.10.18 <0.5 <0.5	43368 05.10.18 <0.5 <0.5	Toleranz- wert für Transfor-	enzwert
PCB Typisierung Proben-Nr. Bachema Tag der Probenahme PCB PCB 28 PCB 22 PCB 101	mg/kg mg/kg mg/kg	Nachweis 59 43365 05.10.18 <0.5	43366 05.10.18 <0.5 <0.5 <0.5	43367 05.10.18 <0.5 <0.5 <0.5 <0.5	43368 05.10.18 <0.5 <0.5 <0.5 <0.5	Toleranz- wert für Transfor-	enzwert
PCB Typisierung Probenbezeichnung Proben-Nr. Bachema Tag der Probenahme PCB PCB 28 PCB 52 PCB 52 PCB 101 PCB 118	mg/kg mg/kg mg/kg	Nachweis 59 43365 05.10.18 <0.5	43366 05.10.18 <0.5 <0.5 <0.5 <0.5 <0.5	43367 05.10.18 <0.5 <0.5 <0.5 <0.5 <0.5	43368 05.10.18 <0.5 <0.5 <0.5 <0.5 <0.5	Toleranz- wert für Transfor-	enzwert
PCB Typisierung Probenbezeichnung Proben-Nr. Bachema Tag der Probenahme PCB PCB 28 PCB 52 PCB 101 PCB 118 PCB 118 PCB 138	mg/kg mg/kg mg/kg	Nachweis 59 43365 05.10.18 <0.5	43366 05.10.18 <0.5 <0.5 <0.5 <0.5 <0.5 <0.5	43367 05.10.18 <0.5 <0.5 <0.5 <0.5 <0.5 <0.5 <0.5	43368 05.10.18 <0.5 <0.5 <0.5 <0.5 <0.5 <0.5	Toleranz- wert für Transfor-	enzwert
PCB Typisierung Probenbezeichnung Proben-Nr. Bachema Tag der Probenahme PCB PCB 28 PCB 28 PCB 101 PCB 118 PCB 138 PCB 153 PCB 153 PCB 160 PCB Summe (gemäss	mg/kg mg/kg mg/kg mg/kg mg/kg	Nachweis 59 43365 05.10.18 <0.5	43366 05.10.18 <0.5 <0.5 <0.5 <0.5 <0.5 <0.5 <0.5	43367 05.10.18 <0.5 <0.5 <0.5 <0.5 <0.5 <0.5	43368 05.10.18 <0.5 <0.5 <0.5 <0.5 <0.5 <0.5	Toleranz- wert für Transfor-	enzwert
PCB Typisierung Proben-Nr. Bachema Tag der Probenahme PCB PCB 28 PCB 52 PCB 101 PCB 118 PCB 138 PCB 138 PCB 153 PCB 153 PCB 180	mg/kg mg/kg mg/kg mg/kg mg/kg	Vachweis 59 43365 05.10.18 <0.5	43366 05.10.18 <0.5 <0.5 <0.5 <0.5 <0.5 <0.5 <0.5 <0.5	43367 05.10.18 <0.5 <0.5 <0.5 <0.5 <0.5 <0.5 <0.5	43368 05.10.18 <0.5 <0.5 <0.5 <0.5 <0.5 <0.5 <0.5	Toleranz- wert für Transfor- matorenöl	anzwert

Bachema AG Rütistrasse 22 CH-8952 Schlieren

Telefon +41 44 738 39 00 Telefax +41 44 738 39 90 info@bachema.ch www.bachema.ch





. Bachema AG Analytische Laboratorien

Objekt:

Auftraggeber: Auftrags-Nr. Bachema: Kondensatoren-Analyse Büro für Umweltchemie GmbH 201809903

				Referenzwert
Probenbezeichnung		264	289	Toleranz- wert für Transfor- matorenöl
Proben-Nr. Bachema Tag der Probenahme		43369 05.10.18	43371 05.10.18	
PCB				
PCB 28	mg/kg	<0.5	<0.5	
PCB 52	mg/kg	<0.5	<0.5	
PCB 101	mg/kg	<0.5	<0.5	
PCB 118	mg/kg	<0.5	<0.5	
PCB 138	mg/kg	<0.5	<0.5	
PCB 153	mg/kg	<0.5	<0.5	
PCB 180	mg/kg	<0.5	<0.5	
PCB Summe (gemäss	mg/kg	<20	<20	50
ChemRRV)				
PCB Typisierung		kein PCB- Nachweis	kein PCB- Nachweis	

Bachema AG Rütistrasse 22 CH-8952 Schlieren

Telefon +41 44 738 39 00 Telefax +41 44 738 39 90 info@bachema.ch www.bachema.ch





' Bachema AG Analytische Laboratorien

Schlieren, 12. Februar 2019 LW Büro für Umweltchemie GmbH Schaffhauserstrasse 21 8006 Zürich

Untersuchungsbericht

Objekt: PCB-verdächtige Kondensatoren

Bachema AG Rütistrasse 22 CH-8952 Schlieren

Telefon +41 44 738 39 00 Telefax +41 44 738 39 90 info@bachema.ch www.bachema.ch

Chemisches und mikrobiologisches Labor für die Prüfung von Umweltproben (Wasser, Boden, Abfall, Recyclingmaterial) Akkreditiert nach ISO 17025 STS-Nr. 0064

2	Auftrags-Nr. Bachema	201901138				
n	Proben-Nr. Bachema	4804-4808				
n 0	Tag der Probenahme	11. Februar 2019				
x 0	Eingang Bachema	11. Februar 2019				
h h	Probenahmeort					
 d	Entnommen durch	D. Savi, Büro für Umweltchemie GmbH				
s						
j n	Auftraggeber	Büro für Umweltchemie GmbH, Schaffhauserstrasse 21, 8006 Zürich				
,	Rechnungsadresse	Büro für Umweltchemie GmbH, Schaffhauserstrasse 21, 8006 Zürich				
l) h	Bericht an	Büro für Umweltchemie GmbH, D. Savi, Schaffhauserstrasse 21, 8006 Zürich				
5 4	Bericht per e-mail an	Büro für Umweltchemie GmbH, D. Savi, d.savi@umweltchemie.ch				

Freundliche Grüsse BACHEMA AG

Olaf Haag Dipl. Natw. ETH





Bachema AG Analytische Laboratorien

Objekt:

Auftraggeber: Auftrags-Nr. Bachema: PCB-verdächtige Kondensatoren Büro für Umweltchemie GmbH 201901138

Probenübersicht

Bachema-Nr.		Probenbezeichnung	Probenahme / Eingang Labor					
4804	F	KKGPCB1	11.02.19 / 11.02.19					
4805	F	KKGPCB2	11.02.19 / 11.02.19					
4806	F	ККСРСВЗ	11.02.19 / 11.02.19					
4807	F	KKGPCB4	11.02.19 / 11.02.19					
4808	F	KKGPCB6	11.02.19 / 11.02.19					

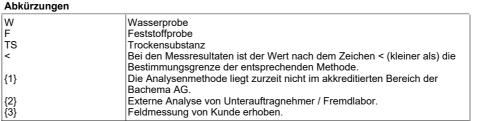
Legende zu den Referenzwerten

Toleranz-	Toleranzwert für Kondensatoren und Transformatoren gemäss Verordnung
wert für	zur Reduktion von Risiken beim Umgang mit bestimmten besonders
Transfor-	gefährlichen Stoffen, Zubereitungen und Gegenständen (ChemRRV),
matorenöl	Anhang 2.14.

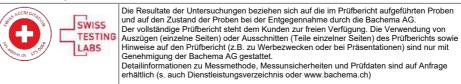
Bachema AG Rütistrasse 22 CH-8952 Schlieren

Telefon +41 44 738 39 00 Telefax +41 44 738 39 90 info@bachema.ch www.bachema.ch

Chemisches und mikrobiologisches Labor für die Prüfung von Umweltproben (Wasser,Boden, Abfall, Recyclingmaterial) Akkreditiert nach ISO 17025 STS-Nr. 0064



Akkreditierung







. Bachema AG Analytische Laboratorien

Objekt:

Auftraggeber: Auftrags-Nr. Bachema: PCB-verdächtige Kondensatoren Büro für Umweltchemie GmbH 201901138

chema: 2019011

						Refere	enzwert
Probenbezeichnung		ККСРСВ1	ККСРСВ2	ККСРСВЗ	KKGPCB4	Toleranz- wert für Transfor- matorenöl	
Proben-Nr. Bachema Fag der Probenahme		4804 11.02.19	4805 11.02.19	4806 11.02.19	4807 11.02.19		
РСВ		<u>u</u>					
PCB 28	mg/kg	<0.5	<0.5	<0.5	<0.5		
PCB 52	mg/kg	<0.5	<0.5	<0.5	<0.5		
PCB 101	mg/kg	<0.5	<0.5	<0.5	<0.5		
PCB 118	mg/kg	<0.5	<0.5	<0.5	<0.5		
PCB 138	mg/kg	<0.5	<0.5	<0.5	<0.5		
PCB 153	mg/kg	<0.5	<0.5	<0.5	<0.5		
PCB 180	mg/kg	<0.5	<0.5	<0.5	<0.5		
PCB Summe (gemäss	mg/kg	<20	<20	<20	<20	50	
ChemRRV)				-			
PCB Typisierung		kein PCB-	kein PCB-	kein PCB-	kein PCB-		
		Nachweis	Nachweis	Nachweis	Nachweis		
Probenbezeichnung		KKGPCB6				Toleranz- wert für	
						Transfor- matorenöl	
Proben-Nr. Bachema Tag der Probenahme		4808 11.02.19					
РСВ		<u> </u>					
PCB 28	mg/kg	<0.5					
PCB 52	mg/kg	<0.5					
PCB 101	mg/kg	<0.5					
PCB 118	mg/kg	<0.5					
PCB 138	mg/kg	<0.5					
PCB 153	mg/kg	<0.5					
PCB 180	mg/kg	<0.5					
PCB Summe (gemäss	mg/kg	<20				50	
ChemRRV)							

Bachema AG Rütistrasse 22 CH-8952 Schlieren

Telefon +41 44 738 39 00 Telefax +41 44 738 39 90 info@bachema.ch www.bachema.ch





9.2 PCB analyses of single models

Bachema AG Analytische Laboratorien

Schlieren, 10. Juli 2019 SIS Büro für Umweltchemie GmbH Schaffhauserstrasse 21 8006 Zürich

Untersuchungsbericht

Objekt: Kondensatoren-Analyse

Bachema AG Rütistrasse 22 CH-8952 Schlieren

Telefon +41 44 738 39 00 Telefax +41 44 738 39 90 info@bachema.ch www.bachema.ch

Chemisches und mikrobiologisches Labor für die Prüfung von Umweltproben (Wasser,Boden, Abfall, Recyclingmaterial) Akkreditiert nach ISO 17025 STS-Nr. 0064

	Auftrags-Nr. Bachema	201906292
	Proben-Nr. Bachema	27027-27031
ĺ	Tag der Probenahme	
	Eingang Bachema	21. Juni 2019
	Probenahmeort	
	Entnommen durch	Büro für Umweltchemie GmbH
	Auftraggeber	Büro für Umweltchemie GmbH, Schaffhauserstrasse 21, 8006 Zürich
	Rechnungsadresse	Büro für Umweltchemie GmbH, Schaffhauserstrasse 21, 8006 Zürich
	Rechnung zur Visierung	Büro für Umweltchemie GmbH, Schaffhauserstrasse 21, 8006 Zürich
	Bericht an	Büro für Umweltchemie GmbH, D. Savi, Schaffhauserstrasse 21, 8006 Zürich
	Bericht per e-mail an	Büro für Umweltchemie GmbH, D. Savi, d.savi@umweltchemie.ch

Freundliche Grüsse BACHEMA AG

A. Lus

Annette Rust Dr. sc. nat. / Dipl. Umwelt-Natw. ETH

201906292 / 10. Juli 2019

Seite 1/3



. Bachema AG Analytische Laboratorien

Objekt:

Auftraggeber: Auftrags-Nr. Bachema: Kondensatoren-Analyse Büro für Umweltchemie GmbH 201906292

Probenübersicht

Bachema-Nr.		Probenbezeichnung	Probenahme / Eingang Labor
27027	F	HHGG 1 (KondNr. 311)	/ 21.06.19
27028	F	HHGG 2 (KondNr. 109)	/ 21.06.19
27029	F	HHGG 3 (KondNr. 126)	/ 21.06.19
27030	F	HHGG 4 (KondNr. 90)	/ 21.06.19
27031	F	HHGG 5 (KondNr. 95)	/ 21.06.19

Abkürzungen

W	Wasserprobe
F	Feststoffprobe
TS	Trockensubstanz
<	Bei den Messresultaten ist der Wert nach dem Zeichen < (kleiner als) die Bestimmungsgrenze der entsprechenden Methode.
{1}	Die Analysenmethode liegt zurzeit nicht im akkreditierten Bereich der Bachema AG.
{2}	Externe Analyse von Unterauftragnehmer / Fremdlabor.
{3}	Feldmessung von Kunde erhoben.

Akkreditierung

Bachema AG Rütistrasse 22 CH-8952 Schlieren

Telefon +41 44 738 39 00 Telefax +41 44 738 39 90 info@bachema.ch www.bachema.ch

Chemisches und mikrobiologisches Labor für die Prüfung

Labor fur die Prüfung von Umweltproben (Wasser,Boden, Abfall, Recyclingmaterial) Akkreditiert nach ISO 17025 STS-Nr. 0064



Die Resultate der Untersuchungen beziehen sich auf die im Prüfbericht aufgeführten Proben und auf den Zustand der Proben bei der Entgegennahme durch die Bachema AG. Der vollständige Prüfbericht steht dem Kunden zur freien Verfügung. Die Verwendung von Auszügen (einzelne Seiten) oder Ausschnitten (Teile einzelner Seiten) des Prüfberichts sowie Hinweise auf den Prüfbericht (z.B. zu Werbezwecken oder bei Präsentationen) sind nur mit Genehmigung der Bachema AG gestattet. Detailinformationen zu Messmethode, Messunsicherheiten und Prüfdaten sind auf Anfrage erhältlich (s. auch Dienstleistungsverzeichnis oder www.bachema.ch)





. Bachema AG Analytische Laboratorien

Objekt:

Auftraggeber: Auftrags-Nr. Bachema: Kondensatoren-Analyse Büro für Umweltchemie GmbH 201906292

							Referenzv
	Probenbezeichnung		HHGG 1	HHGG 2	HHGG 3	HHGG 4	
			(KondNr. 311)	(KondNr. 109)	(KondNr. 126)	(KondNr. 90)	
	Proben-Nr. Bachema		27027	27028	27029	27030	
	Tag der Probenahme		2/02/	27020	27029	27030	
	PCB						
	PCB 28	mg/kg	<0.5	<0.5	<0.5	<0.5	
	PCB 52	mg/kg	<0.5	<0.5	<0.5	<0.5	
	PCB 101	mg/kg	<0.5	<0.5	<0.5	<0.5	
	PCB 118	mg/kg	<0.5	<0.5	<0.5	<0.5	
	PCB 138	mg/kg	<0.5	<0.5	<0.5	<0.5	
	PCB 153	mg/kg	<0.5	<0.5	<0.5	<0.5	
	PCB 180	mg/kg	<0.5	<0.5	<0.5	<0.5	
	PCB Summe (gemäss	mg/kg	<20	<20	<20	<20	
	ChemRRV)			-20		-20	
	PCB Typisierung		kein PCB-	kein PCB-	kein PCB-	kein PCB-	
Bachema AG Rütistrasse 22	, , , , , , , , , , , , , , , , , , ,		Nachweis	Nachweis	Nachweis	Nachweis	
	Organische Non-Target-Analy	tik	·			,	
Telefon	GC-MS Identifikation (nach		s. Anhang	s. Anhang	s. Anhang	s. Anhang	
44 738 39 00	Extraktion mit			_		_	
Telefax	Cyclohexan/Ethylacetat)						
14 738 39 90 bachema.ch							Referenzv
.bachema.ch	Probenbezeichnung		HHGG 5				
misches und	······································		(KondNr.				
biologisches			95)				
die Prüfung nweltproben	Proben-Nr. Bachema		27031				
den, Abfall,	Tag der Probenahme						
lingmaterial) editiert nach	РСВ						
ISO 17025	PCB 28	mg/kg	<0.5				
S-Nr. 0064	PCB 52	mg/kg	<0.5				
	PCB 101	mg/kg	<0.5				
	PCB 118	mg/kg	<0.5				
	PCB 138	mg/kg	<0.5				
	PCB 153	mg/kg	<0.5				
	PCB 180	mg/kg	<0.5				
	PCB Summe (gemäss	mg/kg	<20				
	ChemRRV)						
	PCB Typisierung		kein PCB-				
			Nachweis				
		tik					
	Organische Non-Target-Analy		a Anherry				
	GC-MS Identifikation (nach		s. Anhang				
			s. Anhang				





D Photos of the non-polarised cylindrical capacitors which were analysed individually

The capacitor models shown were used for the analysis of the liquids separated according to individual models as described in 4.2.6.



Figure 31: Model No. 311



Figure 32: Model No. 109





Figure 33: Model No. 126



C58-30104F KP1047 ±5% CTRONEC ALCTRONICON C58-30104F 10µF ±5% 40/1 00/21 Pflanzend WKP 104F ±5% ac 10000h, KI. B ++ c WVac 10000h, KI,B P2 AFC 10.000 40/100/21 Ptu P2 80V 50/60Hz GMF P2 -61048:2006 EN610 50/60Hz 10 1 50/60H 2006 M.-Nr. D'E oe B 0651834

Figure 34: Model No. 90



Figure 35: Model No. 95



E H-statements for classification as a substance of concern in recycling

H-state- ment	Hazard	Qualifies a substance as CMR	Qualifies a substance as a sub- stance of concern
H300	Fatal if swallowed	No	Yes
H310	Fatal in contact with skin	No	Yes
H330	Fatal if inhaled	No	Yes
H340	May cause genetic defects	Yes	Yes
H341	Suspected of causing genetic defects	Yes	Yes
H350	May cause cancer	Yes	Yes
H351	Suspected of causing cancer	Yes	Yes
H360D	May damage the unborn child	Yes	Yes
H360FD	May damage fertility May damage the unborn child	Yes	Yes
H360Df	May damage the unborn child Suspected of damaging fertility	Yes	Yes
H361	Suspected of damaging fertility or the unborn child	Yes	Yes
H361d	Suspected of damaging the unborn child	Yes	Yes
H370	Causes damage to organs	Yes	Yes
H372	Causes damage to organs through prolonged or repeated exposure	No	Yes
H400	Very toxic to aquatic life	No	Yes
H410	Very toxic to aquatic life with long-lasting effects	No	Yes
H411	Toxic to aquatic life with long-lasting effects	No	Yes